NEW YORK STATE MEDICAID PROGRAM

MIDWIFE

150002 BILLING GUIDELINES

TABLE OF CONTENTS

Section I – Purpose Statement	3
Section II – Claims Submission	4
Electronic Claims	
Paper Claims	10
eMedNY-150002 Claim Form	12
Billing Instructions for Midwife Services	12
Section III – Remittance Advice	41
Electronic Remittance Advice	41
Paper Remittance Advice	42
Appendix A – Code Sets	65
Appendix B – Sterilization Consent Form – DSS-3134	67

Section I – Purpose Statement

The purpose of this document is to assist the provider community in understanding and complying with the New York State Medicaid (NYS Medicaid) requirements and expectations for:

- Billing and submitting claims.
- Interpreting and using the information returned in the Medicaid Remittance Advice.

This document is customized for Midwives and should be used by the provider as an instructional as well as a reference tool.

Section II - Claims Submission

Midwives can submit their claims to NYS Medicaid in electronic or paper formats.

Providers are required to submit an Electronic/Paper Transmitter Identification Number (ETIN) Application and a Certification Statement before submitting claims to NYS Medicaid. Certification Statements remain in effect and apply to all claims until superseded by another properly executed Certification Statement. You will be asked to update your Certification Statement on an annual basis. You will be provided with renewal information when your Certification Statement is near expiration.

Pre-requirements for the Submission of Claims

Before submitting claims to NYS Medicaid, all providers need the following:

- An ETIN
- A Certification Statement

ETIN

This is a submitter identifier issued by the eMedNY Contractor. All providers are required to have an active ETIN on file with the eMedNY Contractor prior to the submission of claims. ETINs may be issued to an individual provider or provider group (if they are direct billers) and to service bureaus or clearinghouses.

The ETIN application is available at www.emedny.org by clicking on the link to the web page below:

Provider Enrollment Forms

Certification Statement

All providers, either direct billers or those who bill through a service bureau or clearinghouse, must file a notarized Certification Statement with NYS Medicaid for each ETIN used for billing.

The Certification Statement is good for one year, after which it needs to be renewed for electronic billing continuity under a specific ETIN. Failure to renew the Certification Statement for a specific ETIN will result in claim rejection.

The Certification Statement is available on the third page of the ETIN application at www.emedny.org or can be accessed by clicking on the link above.

Electronic Claims

Pursuant to the Health Insurance Portability and Accountability Act (HIPAA), Public Law 104-191, which was signed into law August 12, 1996, the NYS Medicaid Program adopted the HIPAA-compliant transactions as the sole acceptable format for electronic claim submission, effective November 2003.

Midwives who choose to submit their Medicaid claims electronically are required to use the HIPAA 837 Professional (837P) transaction. In addition to this document, direct billers may also refer to the sources listed below to comply with the NYS Medicaid requirements.

- HIPAA 837P Implementation Guide (IG) explains the proper use of the 837P standards and program specifications. This document is available at www.wpc-edi.com/hipaa.
- NYS Medicaid 837P Companion Guide (CG) is a subset of the IG, which provides specific instructions on the NYS Medicaid requirements for the 837P transaction. This document is available at www.emedny.org by clicking on the link to the web page below.
- NYS Medicaid Technical Supplementary Companion Guide provides technical
 information needed to successfully transmit and receive electronic data. Some of
 the topics put forth in this CG are testing requirements, error report information,
 and communication specifications. This document is available at www.emedny.org
 by clicking on the link to the web page below.

eMedNY Companion Guides and Sample Files

Pre-requirements for the Submission of Electronic Claims

In addition to an ETIN and a Certification Statement, providers need the following before submitting electronic claims to NYS Medicaid:

- A User ID and Password
- A Trading Partner Agreement
- Testing

User ID and Password

Electronic submitters need a user ID and password to access the NYS Medicaid eMedNY system through one of the communication methods available. The user ID and password are issued to the submitter at the time of enrollment in one of the communication methods. The method used to apply for a user ID varies depending on the communication method chosen by the provider. For example: An ePACES user ID is assigned systematically via email while an FTP user ID is assigned after the submission of a Security Packet B.

Trading Partner Agreement

This document addresses certain requirements applicable to the electronic exchange of information and data associated with health care transactions.

The NYS Medicaid Trading Partner Agreement is available at www.emedny.org by clicking on the link to the web page below:

Provider Enrollment Forms

Testing

Direct billers (either individual providers or service bureaus/clearinghouses that bill for multiple providers) are encouraged to submit production tests to CSC before they start submitting Medicaid claims for the first time after enrollment or any time they update their systems or start using a new system. This testing will assist providers in identifying errors in their system and allow for corrections before they submit actual claims.

Information and instructions regarding testing are available at www.emedny.org by clicking on the link to the web page below:

eMedNY Companion Guides and Sample Files

Communication Methods

The following communication methods are available for submission of electronic claims to NYS Medicaid:

- ePACES
- eMedNY eXchange
- FTP
- CPU to CPU
- eMedNY Gateway
- Simple Object Access Protocol (SOAP)

ePACES

NYS Medicaid provides a HIPAA-compliant web-based application that is customized for specific transactions, including the 837I. ePACES, which is provided free of charge, is ideal for providers with small-to-medium claim volume.

The requirements for using ePACES include:

- An ETIN and Certification Statement should be obtained prior to enrollment
- Internet Explorer 4.01 and above or Netscape 4.7 and above
- Internet browser that supports 128-bit encryption and cookies
- Minimum connection speed of 56K
- An accessible email address

The following transactions can be submitted via ePACES:

- 270/271 Eligibility Benefit Inquiry and Response
- 276/277 Claim Status Request and Response
- 278 Prior Approval/Prior Authorization/Service Authorization Request and Response
- 837 Dental, Professional, and Institutional Claims

ePACES also features the **real time claim submission** functionality under the 837 Professional transaction, which allows immediate adjudication of the claim. When this functionality is used, a claim adjudication status response is sent to the submitter shortly after submission.

To take advantage of ePACES, providers need to follow an enrollment process. Additional enrollment information is available at www.emedny.org by clicking on the link to the web page below:

Self Help

eMedNY eXchange

eMedNY eXchange is a method in which claims can be submitted and works similarly to typical electronic mail (email). Users are assigned an inbox in the system and are able to send and receive transaction files. The files are attached to the request and sent to eMedNY for processing. The responses are delivered back to the user's inbox where they can be detached and saved locally. For security reasons, the eMedNY eXchange is accessible only through the eMedNY website www.emedny.org.

Access to the eMedNY eXchange is obtained through an enrollment process. To enroll in eXchange, you must first complete enrollment in ePACES and at least one login attempt must be successful.

FTP

File Transfer Protocol (FTP) is the standard process for batch authorization transmissions. FTP allows users to transfer files from their computer to another computer. FTP is strictly a dial-up connection.

FTP access is obtained through an enrollment process. To obtain a user name and password, you must complete and return a Security Packet B. The Security Packet B can be found at www.emedny.org or can be accessed by clicking on the link to the web page below:

Provider Enrollment Forms

CPU to CPU

This method consists of a direct connection established between the submitter and the processor, and it is most suitable for high volume submitters. For additional information regarding this access method, contact the eMedNY Call Center at 800-343-9000.

The eMedNY Gateway or Bulletin Board System (BBS) is a dial-up access method that is only available to existing users. CSC encourages new trading partners to adopt a different access method for submissions to NYS Medicaid. (For example: FTP, eMedNY eXchange, SOAP, etc.)

Simple Object Access Protocol (SOAP)

The Simple Object Access Protocol (SOAP) communication method allows trading partners to submit files via the internet under a Service Oriented Architecture (SOA). It is most suitable for users who prefer to develop an automated, systemic approach to file submission.

Access to eMedNY via Simple Object Access Protocol must be obtained through an enrollment process that results in the creation of an eMedNY SOAP Certificate and a SOAP Administrator. Minimum requirements for enrollment include:

- An ETIN and Certification Statement for the enrollee's Provider ID obtained prior to SOAP enrollment
- The enrollee must be a Primary ePACES Administrator or
- The enrollee must have existing FTP access to eMedNY

Additional information about 'Getting Started with SOAP' is available on emedny.org by clicking on the link to the web page below:

eMedNY Companion Guides and Sample Files

Notes:

- For additional information regarding the Simple Object Access Protocol, please send an e-mail to NYHIPAADESK3@csc.com.
- For questions regarding ePACES, eXchange, FTP, CPU to CPU or eMedNY Gateway connections, call the eMedNY Call Center at 800-343-9000.

Paper Claims

Midwives who choose to submit their claims on paper forms must use the New York State eMedNY-150002 claim form. To view the eMedNY-150002 claim form, please click on the link provided below. The displayed claim form is a sample and the information it contains is for illustration purposes only.

Midwife - Sample Claim

An ETIN and a Certification Statement are required to submit paper claims. Providers who have a valid ETIN for the submission of electronic claims do not need an additional ETIN for paper submissions. The ETIN and associated certification qualifies the provider to submit claims in both electronic and paper formats.

General Instructions for Completing Paper Claims

Since the information entered on the claim form is captured via an automated data collection process (imaging), it is imperative that it be legible and placed appropriately in the required fields. The following guidelines will help ensure the accuracy of the imaging output.

- All information should be typed or printed.
- Alpha characters (letters) should be capitalized.
- Numbers should be written as close to the example below as possible:

1 2 3 4 5 6 7 8 9 0

Circles (the letter O, the number 0) must be closed.

Avoid unfinished characters. For example:

Written As	Intended As	Interpreted As	
6. U 0	6.00	$\begin{bmatrix} 6. & 6 & 0 \end{bmatrix} \longrightarrow \text{Zero interpreted}$	as six

• When typing or printing, stay within the box provided; ensure that no characters (letters or numbers) touch the claim form lines. For example:

Written As	Intended As	Interpreted As	
2	2	$7 \longrightarrow$	Two interpreted as seven
3	3	$2 \rightarrow$	Three interpreted as two

• Characters should not touch each other. For example:

Written As	Intended As	Interpreted As	
2	23	illegible →	Entry cannot be interpreted properly

- Do not write in between lines.
- Do not use arrows or quotation marks to duplicate information.
- Do not use the dollar sign (\$) to indicate dollar amounts; do not use commas to separate thousands. For example, three thousand should be entered as 3000, not as 3,000.
- For writing, it is best to use a felt tip pen with a fine point. Avoid ballpoint pens that skip; do not use pencils, highlighters, or markers. Only blue or black ink is acceptable.
- If entering information through a computer, ensure that all information is aligned properly, and that the printer ink is dark enough to provide clear legibility.
- Do not submit claim forms with corrections, such as information written over correction fluid or crossed out information. If mistakes are made, a new form should be used.
- Separate forms using perforations; do not cut the edges.

- Do not fold the claim forms.
- Do not use adhesive labels (for example for address); do not place stickers on the form.
- Do not write or use staples on the bar-code area.

The address for submitting claim forms is:

P.O. Box 4601 Rensselaer, NY 12144-4601

eMedNY-150002 Claim Form

To view the eMedNY-150002 claim form please click on the link provided below. The displayed claim form is a sample and the information it contains is for illustration purposes only.

Midwife - Sample Claim

General Information About the eMedNY-150002 Claim Form

Shaded fields are not required to be completed **unless noted otherwise**. Therefore, shaded fields that are not required to be completed in any circumstance are not listed in the instructions that follow.

Billing Instructions for Midwife Services

This subsection of the Billing Guidelines covers the specific NYS Medicaid billing requirements for Midwives. Although the instructions that follow are based on the eMedNY-150002 paper claim form, they are also intended as a guideline for electronic billers who should refer to these instructions for finding out what information they need to provide in their claims, what codes they need to use, etc.

It is important that providers adhere to the instructions outlined below. Claims that do not conform to the eMedNY requirements as described throughout this document may be rejected, pended, or denied.

Field by Field Instructions for the eMedNY-150002 Claim Form

Header Section: Fields 1 through 23B

The information entered in the Header Section of the claim form (fields 1 through 23B) must apply to all claim lines entered in the Encounter Section of the form.

The following two fields (unnumbered) should only be used to adjust or void a paid claim. Do not write in these fields when preparing an original claim form.

ADJUSTMENT/VOID CODE (Upper right corner of form)

Leave this field blank when submitting an original claim or resubmission of a denied claim.

- If submitting an **adjustment** (replacement) to a previously paid claim, enter 'X' or the value **7** in the 'A' box.
- If submitting a void to a previously paid claim, enter 'X' or the value 8 in the 'V' box.

ORIGINAL CLAIM REFERENCE NUMBER (Upper right corner of the form)

Leave this field blank when submitting an original claim or resubmission of a denied claim.

If submitting an adjustment or a void, enter the appropriate **Transaction Control Number (TCN)** in this field. A TCN is a 16-digit identifier that is assigned to each claim document or electronic record regardless of the number of individual claim lines (service date/procedure combinations) submitted in the document or record. For example, a document/record containing a single service date/procedure combination will be assigned a unique, single TCN; a document/record containing five service date/procedure combinations will be assigned a unique, single TCN, which will be shared by all the individual claim lines submitted under that document/record.

Adjustment

An adjustment may be submitted to accomplish any of the following purposes:

- To change information contained in one or more claims submitted on a previously paid TCN
- To cancel one or more claim lines submitted on a previously paid TCN (except if the TCN contained one single claim line or if all the claim lines contained in the TCN are to be voided)

Adjustment to Change Information

If an adjustment is submitted to correct information on one or more claim lines sharing the same TCN, follow the instructions below:

- The Provider ID number, the Group ID number, and the Patient's Medicaid ID number must not be adjusted.
- The adjustment must be submitted in a new claim form (copy of the original form is unacceptable).
- The adjustment must contain all claim lines originally submitted in the same document/record (all claim lines with the same TCN) and all applicable fields must be completed with the necessary changes.

The adjustment will cause the correction of the adjusted information in the TCN history records as well as the cancellation of the original TCN payment and the re-pricing of the TCN based on the adjusted information.

Example:

TCN 0826019876543200 is shared by three individual claim lines. This TCN was paid on October 1, 2008. After receiving payment, the provider determines that the service date of one of the claim line records is incorrect. An adjustment must be submitted to correct the records. Refer to Figures 1A and 1B for an illustration of this example.

		Fig	gure	1A: Ori	iginal C	laim F	orm			
	STANCE HEALTH I			NLY TO BE	A CODE V		ORIGINAL CLAIM REFERENCE NUMBER			
CLAIM FORM		PROGRAM	A	DJU ST/VOID AID CLAIM	A V					
PATIENT AND INSURE	ED (SUB SCRIBER) INFOR	RMATION		OF BRTH	24. TOTAL ANNUA FAMILY INCOME	- 3. INSURE	ED'S NAME (Firzinama, middle Intial, lactinama)			
	JANE SMITH		0.5	2 0 1 9 9 0						
p	4. PATIENTS ADDRESS (Sheet, City, See, 2	Sp Code)	5. INSUR		A PATIENT'S BEX MALE FEMALS		ARENUMBER			
					X		A B 1 2 3 4 5 C			
NOTSTAPLE			SE. PAT	ENF'S TELEPHONE NU	VBER	ds. PRIVA	ATE NSURANCE NUMBER GROUP NO. RECIPROCITY NO.			
E	6 C. PATIENT'S EMPLOYER, OCCUPATION	OR SCHOOL) ENTS RELATIONSHIP TO		8. INSURE	BED'S EMPLOYER OR OCCUPATION			
				BELF BPOUBE (MID OTHER					
CODE	9. OTHER HEALTH INSURANCE COVERAGE Pan Name and Address, and Policy or Physics	E - Shier name of Policyholder, Insurance Number	100 P	CONDITION RELATED TO 11. INSURED'S ADDRESS (Steet, City, Stele, Zip Code): ATIENT'S U OR ME						
BARCODE AREA			EVP	LOYMENT X	X VICTIM					
	12			AUTO X	X UABILITY	13				
		OR SUPPLIER IN		ATION (REFER	TO REVERS	E BEFORE	DS SIGNATURE E COMPLETING AND SIGNING)			
		ENT B/ER HAD 16A UILAR SYMPTOMS	REATEO		7. DATE PATIENT NA RETURN TO WOR		ES OF DISABUTY FROM TO AL PARTIAL			
MM DD YY MM 19 NAME OF REFERRINGPHYSICA			EB X	X NO		YY ROF CO	MM DD VY MM DD VY VY VY VY VY VY VY			
20. NATIONAL DRUG CODE		UNIT 20B. QUANTITY			-2.7	ODST	1 1 2 3 4 5 6 7 8 9 .			
		1 1 1	1	1 [[.	f f	I I I .	. f f f f			
21. NAME OF FACILITY WHERE SER	VICES RENDERED (If other than home or of	fice) 21A	ADDRESS	OF FACILITY			22 VIAS LABORATORY WORK PERPORNIED LAB CHARGES OUTSIDE YOUR OFFICE			
							YES NO			
22A. SERVICE PROVIDER NAME			228. PROF	CO 220. IDENTI	FICATION NUMBER	00 00 NO	220. STERIUZATION 22E STATUS CODE ABORTION CODE			
23. DIAGNOSS OR NATURE OF LLN	ESS RELATE DAGWOSS TO PROCEDU	REINCOLUMN 24H BY REFE	RENCE TO	NUMBERS 1.2.3 ETC. C	RDX CODE 12	2F Y				
1.					V	POSSIBLE VISABILITY	Y X N EPSOT Y N N FAMILY Y X OTHE			
2.						SA. PRIOR APPRO				
3.						1 1				
DATE OF SERVICE	PLACE PROCEDURE	240. 24E. 24F. MOD MOD MOD	243. MOD	24H. DIAGNOSIS CODE	24. DAY8	241	CHARGES 24C 24L			
M M D D Y Y					OR UNITS					
019 014 018	1,1 9,9,2,0,1			V 7 2. 3 1	11 1	1)	1 (6.5)0			
0:9 1:0 0:8	1 1 9 9 2 1 1	da la la		V 7 2, 3 1	1.1		1 1 5.0 0			
					Menda D					
0:9 1:5 0:8	1 1 9 9 2 1 1			V 7 2, 3 1			1 1 15.0 10 1 1 1 1 1 1 1 1 1 1 1 1 1 1 1 1 1			
	1 1111	1 1 1	1	11.1		111				
	1 1111	1 1 1	1	11.1		1.1	111.1 1111.1 111.			
1 1 1	1 1111	1 1 1	1	11.1	[] I	1.1	111.1 1111.1 1111.			
1 1 1	1 1 1 1	1 1 1	1	11.1	11 1	1 1				
24M FROM HASPITAL NAME DO	THROUGH	24NL PROCCO	240,000	11.1	11.1	1.1				
25. CERTIFICATION (I CERTIFY THAT THE STATEME)	ITS ON THE REVERSE SIDE APPLY TO TH	18BLL		25. ACCEPT ASSIGN	MENT	NO	27. TOTAL CHARGE 28. AMOUNT PAID 29. BALANDE DUE			
Sally Fo				30. EMPLOYERIOBY SOCIAL SECURIT	TROATION NUMBER!		31. PHYSICIANS OR SUPPLIERS NAME, ADDRESS, ZIP CODE			
SIGNATURE OF PHYSICIAN OR SUP	ruer:						Sally Forth 312 Main Street			
		1.					Anytown, New York 11111			
1 1 2 3 258. MEDICALO GROUP DENTIFICAT	4 5 6 7 8	9 250, LOCAT		290. BA 22A, N	N' FIE HAS BEEN FA		TELEPHONE NUMBER()			
	1111	0 0	3	YE.	в	NO.	(CCC)			
09	0ATE SÍGNED 32 PATIENTS ADD		11		B C 1 2	3 4 5				
33. OTHER REFERRING ORDERING I DILICENSE NUMBER	PROVIDER 34 PROF	CO 35 CASE MÁNAC	SERIO I	1 1 1	r r		T			

				Fi	gure 1B:	Adjus	stmen	nt
A Committee of the Comm		CE HEALTH IN		- 10	NLYTO BE SED TO	A CODE V	_	ORIGINAL CLAIM REFERENCE NUMBER
CLAIM FORM		TITLE XIX F	C. DETOTION OF STREET	/I A	DJU ST/VOID AID CLAIM	7 \	0.10	0 12 16 10 14 10 10 17 16 15 14 12 12 10 10
PATIENT AND IN SUF		SCRIBER) INFORM	IATION		OF BIRTH	2A, TOTAL ANNU FAMILY INCOM		8 2 6 0 1 9 8 7 6 5 4 3 2 0 0 (SURED'S NAME (FIXT name, middle infal (ast name)
	JANE	SMITH		0.5	2,0,1,9,9,0			
8	4. PATIENT	S ACCRESS/Sheet, City See, 2g C	ode)		ED/8 BEX 5	A PATIENT'S SEX MALE FEMA		EDICARE NUMBER SA, MEDICALON JUEER
Not						X		A B 1 2 3 4 5 C
NOTSTAPLE				SE. PAT	IENT'S TELEPHONE NU	WEER .	08. P	PRIVATE INSURANCE NUMBER GROUP NO. RECIPROCITY NO.
	O.C. PHINE	TS BIPLOYER, OCCUPATION OR:	SCHOOL		ENTS RELATIONSHIPT	DINBURED CHLD OTHER	8. INS	ISUREDIS ENFLOYER OR COCUPATION
BARCODE AREA						2000 2000	***	INSLIBEOR ADDRESS (Sheet Chr. Shre. Zo Code)
ODE ODE	Flan Name	EALTH INSURANCE COVERAGE - 6 and Address, and Policy or Privals Insu	rana Number		ATIENT'S X	X CRIME	11, 10	mountaine Accurate (estat, sury, estat, ap cook)
AREA					4170	OTHER		
	12				CCIDENT ^	A DABILITY	13.	
	1000					MM DD	YY INDIA	Name of the Control o
					ATION (REFER	TO REVER	SE BEFOR	UREDS SIGNATURE ORE COMPLETING AND SIGNING) DATES OF DESERTING TO
14. DATE OF ONSET 15. OF CONDITION	FOR CONDIT		UR SYMPTOMS	16A EVERGE RELATED	1	17. DATE PATIENT I	200	TOTAL PARTIAL
MM DD YY N 19 NAME OF REFERRINGPHYSI	IM DD	YY YES	NO	YES X	X NO (OR S/GNATURE SHE O	MM DD	198. PROF	
20. NATIONAL DRUG CODE		20A. UN	IT 208. QUANTIT	ry		20	D COST	1 1 2 3 4 5 6 7 8 9 .
TITIL	F F		111	1.1	FTT.	F F	F T 1	1 - 1 - 1 - 1 - 1
21. NAME OF FACILITY WHERE'S	ERVICES RENO	ERED (If other than home or office)		21A. ADDRESS	OF FACILITY			22 WAS LABORATORY WORK PERFORMED LAB CHARGES OUTSIDE YOUR OFFICE
								YES NO
22A BERVICE PROVIDER NAME				228. PROF	00 220. IDENTI	ROATION NUMBER	- I	220. STERIUZATION 22E. STATUS CODE ABORTON CODE
23. DIAGNOSS OR NATURE OF L	LNESS <u>REL</u> AT	EDIAGNOSIS TO PROCEDURE!	N COLUMN 24H BY R	REFERENCE TO	VUIVIBERS 1.2.3 ETC. C	ROX CODE	22F	Y N 223 Y N 22H Y
1.						100	POSSIBLE DISABILITY	Y X " EFROT Y N " FAMILY Y X
3.							23A. PRIOR AP	PPROVAL NUMBER 238 PAYNYT SOURCE CODE
							1	1 1 1
DATE OF SERVICE	PLACE	24C. PROCEDURE CD	340. 34E. 1000 1000	24F. 243. MOD MOD	24H. DIAGNOSIS CODE	24. DAYS OR UNITS	24.1	CHARGES 24C 34L
M M D D Y 1		-				UNITS		
0 9 0 4 0 8	1:1	9 9 2 0 1			V 17 2. 3 1	rr i	L E	1 16.510 1 1 1 1 1 1 1 1 1 1 1 1 1 1 1 1 1 1
0 9 1 0 0 8	1 1	9 9 2 1 1		1 1	V 7 2. 3 1	1.1.1	1 1	1 15.010
0 9 1 6 0 8	1:1	9 9 2 1 1 1			V 7 2, 3 1	1 1 1		1 15.0 0 1 1 1 1 1 1 1 1 1 1 1 1 1 1 1 1 1 1
	100				1 1 1			
							10 10	
	- 1		100	1 1	I L. I		8	
	- I	1111	E E	1 1	I E · I	1 1 1	- 1	
24V. FROM	. 1	THROUGH	J J 24% PROCOD	240,000	11.1	11, 1	1	
HOSPITAL	D I YY	MM DD YY	111		21. ACCEPT ASSIGN	111	1.1	127. TOTAL CHARGE
	ENTS ON THE	REVERSE SIDE APPLY TO THIS I	BLL		YEB		NO	
Sally Fo	orth				30. EMPLOYERIDEN SOCIAL SECURIT	TROTONNUMBER YNUMBER	į.	31. PHYSICIANS OR SUPPLERS NAVE, ADDRESS, ZIP CODE Sally Forth
SIGNATURE OF PHYSICIAN OR SI 25A. PROVIDER DENTIRICATION	JPRJER							312 Main Street
1 1 2 3	4 5	6 7 8	9					Anytown, New York 11111
298. MEDICA/D GROUP IDENTIFIC			250. LO		EXCP CODE	VY FEE HAS SEEN R	a la	TELEPHONE NUMBER ()
COUNTY OF SUBUITTAL 25	E. DATE SIGNS	ED 32 PATIENTS ACCOUN	T NUMBER	3	YE			NO .
1	0 06 GPROVIDER			NACE O	A	B C 1 2	3 4	5
33. OTHER REFERRING ORDERIN D/UCENSE NUMBER	1 1	1 1 1 1	35 GAGE 69	1 1 1	1 1 1	1 1		

Adjustment to Cancel One or More Claims Originally Submitted on the Same Document/Record (TCN)

An adjustment should be submitted to cancel or void one or more individual claim lines that were originally submitted on the same document/record and share the same TCN. The following instructions must be followed:

- The adjustment must be submitted in a new claim form (copy of the original form is unacceptable).
- The adjustment must contain all claim lines submitted in the original document (all claim lines with the same TCN) except for the claim(s) line(s) to be voided; these claim lines must be omitted in the adjustment. All applicable fields must be completed.

The adjustment will cause the cancellation of the omitted individual claim lines from the TCN history records as well as the cancellation of the original TCN payment and the repricing of the new TCN (Adjustment) based on the adjusted information.

Example:

TCN 0826018765432100 contained three individual claim lines, which were paid on October 1, 2008. Later it was determined that one of the claims was incorrectly billed since the service was never rendered. The claim line for that service must be cancelled to reimburse Medicaid for the overpayment. An adjustment should be submitted. Refer to Figures 2A and 2B for an illustration of this example.

					_ F	Fig	ure	2A: Ori	gina	al Cla	aim Fo	orm					
		STANC	E HEALTH IN		ANC	E	0	NLY TO BE SED TO	A CODE		-		CLAIM RE	FERENCE NUMBER	R .	-	
CLAIM F	- Contract	D (CUD)	TITLE XIX F	120000		M.	A	DJU ST/VOID AID CLAIM	Α \	V .	1 1	1 1 1	i i	111	1 1		
PATIENT AND	INSURE		SCRIBER) INFORM	ATION	· ·			707 - Z C 377 - C	2A TOTA FAMILY	LANNUAL	3. INSURE	EDG NAME (Fizinama, middle Intial, last nama)					
	8	JANE	SMITH				0 5	2 0 1 9 9 0									
	00	4. PATIENTS	ADDRESS (Sheet City Stell, Dy C	ode)		1	S. INSUR		WALE	8 SEX FEMALE	8. MEDICA	IRE NUIVEER		6A MEDICAIDNUMBER	lo la	Ir In	
	STON						L		X	X	40.000	T 10/10/10/10/11/11/20		A B 1 2	300	5 C	
	NOTSTAPLE	i i					(EMPS TELEPHONE NUM)				ITE INSURANCE NUMBER		GROUP NO.	RECIPROC	1100	10
	₹	6 C. RATION	'S EMPLOYER, OCCUPATION OR :	CHOOL			7. PATIENTS RELATIONSHPTOINSURED 8. INSURED					ED'S EMPLOYER OR OCCUPATION					
	BARCODE	9. OTHER HI	EALTH MISURIANCE COVERAGE - E nd Address and Policy or Private Insu	inter name of	(Policholo	der,		CONDITION RELATED TO			11, INBUR	UREO'S ADDRESS (Street, City, State, Zip Code)					
	DE AREA		- Contract of the Contract of				EMPL	ATIENT'S X OYNENT X	X ORI	NE TIM							
	5						4	X TABDICO	X OTH	HER BUTY							
	ş	12						04	ITE .	- 14	13						
2		PATIENTS	PHYSICIAN OF	S SUP	PLIE	RINE	ORM			VERSE	INSUREUR	S SIGNATURE COMPLETING A	ND SIGN	ING)			
14. DATE OF DISET OF CONDITION		FOR CONDITI	TED 16. HAS PATIENT	EVER HA	10	15A, El	VIERGIEN RELATED		DATE PA			OF DISABUTY	FROM	20	то	VA 52	18
MM DD Y	65 67 PM		YY YES	\Box	NO	YES		X NO 1		D YY	IGE PROF CO	19C IDENTIFICATION	MM	DD YY	MM 190, DX CDDS		YY
20. NATIONAL DRUG O			120A UN	T 1 20B	QUANTI	1.00000		(5)(5)(5)(5)	7.9	20C. O	100000000000000000000000000000000000000	1 1 2 3		6 7 8 9	ĬĨ.		L
FIF	i i	1 1 1		7	F	f	T S	1.1.	ΪŤ	199	E E.	1.1.1	1				
21. NAME OF FACILITY	WHERE SER	VICES RENDE	REO (If other than home or office)		- 2	21A. AE	ORESS	OF FACILITY				22 WAS LABORA OUTBIDE YO	TORY WORK P	ERFORMED LAS	B CHARGES		- 10
												YES		NO			
22A. SERVICE PROVICE	RNAME					228	PROF	CO 22C. IDENTIF	CATIONNU	WEER	8 8	220. STERIUZ ABORTIO	ATION N CODE	1	ZZE. STATUS CO	IDE	
23. DIAGNOSS OR NAT	URE OF ILLN	EBB <u>RELATI</u>	EDAGNOSIS TO PROCEDURE	NCOLUMN	124H BY	REF ERE	NCE TO I	NUMBERS 1, 2, 3, ETC. OR	DX CODE	225	Y	l N	223 Y		22H Y		N
1.										10000	ABILITY		EPSOT O/THP		FAMILY PLANNING	Y	
2. 3.										234	PRIOR APPRO	NAL NUMBER		- 1	238. PAYIUT 80	URCE CODE	
241.	-	1248.	T240.	T240. T	24E.	24F. [1	149.	244	12	4.	124).		244		1	1	
DATE OF SERVICE		PLACE	PROCEDURE CO	NOD I	24E. 1/100	NOD I	143. 1100	DIAGNOSIS CODE	0	MI. DAYS DR JNITS		CHARGES	E576				
N N D D	YY	10050					-				10	8950		10			
019 014	0 8	1:1	9 9 2 0 1					V 17 12. 311	11	1		6.5 0	1 1	1 1 1 - 1 1	1 1	1 1	. 1
0 9 1 0	0 8	111	9 9 2 1 1	1	1	1	1	V 7 2, 3 1	1 1	1	1 1	5.0 0	11	111.11	1 1	1 1	• 1
0 9 1 6	0 8	1 1	9 9 2 1 1	1	1	1	1	V 7 2, 3 1	1.1	1	1 1	5.0 0	1.1	1 1 1 - 1 1	1 1	1 1	. 1
1 1	1	1	1111	1	1	1	1	11.1		1	1.1	111.1	1.1	111.11	1.1	1 1	. 1
1 1	ī	177	1111	1	1	ï	1	11.1		1	11	111.1	1.1	111.11	1 1	1.1	. 1
1 1	ï	1	1111	1	1	ï	ï	1.1.1	iii.	ī	11	111.1	3 3	111.11	1 1	1. 1	. 1
1 1	i	73	1111	1	1	1	1	11.1	1 1	1	1 1	111.1	1 1	111.11	1 1	1 1	. 1
SAN FR MPSTENT HOSPITAL VIGITS MAN	M t I nn	1 vv	MM I DD I YV	24N PR	10000		40,000	11.1	1 1	1	1.11	111.1	1.11	1 1 1 - 1 1	1.1	1 1	. 1
25. CERTIFICATION () CERTIFY THAT TH	E STATEMEN	ITS ON THE R	EVERSE SIDE APPLY TO THIS S	BLL				25. ACCEPT ASSIGNAL	ENT	$\overline{\Box}$	NO.	27. TOTAL CHARGE		28. AMOUNT PAID	29. B	ALANCE DUE	
Sally								30. EMPLOYER IDB/TI SOCIAL SECURITY			-	31. PHYSICIANS OR SU		, ADDRESS, ZIP CODE	(3)		
SIGNATURE OF PHYSIC 25A PROVIDER IDENTIF	IAN OR SUP	PUER.										Sally Forth 312 Main S					
1 1 2	3	4 5	6 7 8	9								Anytown, I		rk 11111			
258. MEDICALD GROUP					.0	OCATOR OOE		XCP CODE	FEE HAS	BEEN PAID	7	TELEPHONE NUMBER (DO NOT WRITE N THIS	1	EXT		(ENEDWY-15000	02
COUNTY OF SUBUITTA	25E	DATE SIGNE	32 PATIENPS ACCOUN			0 3		YEB		J L	NO.	-					
5	09	16 0		35	CASE M	ANAGER	10	I A	B C	1 2	3 4 5]					
333 OTHER REPERRING D/UCENSE NUMBER	1	1 1			1	1 1	1	1 1 1	1 1								

				F	igure 2B	: Ac	ljusti	nent							
MEDICAL ASSI	STANC			E	ONLY TO BE USED TO	A 000		Ġ	ORIGINAL CLAIM REFERENCE NUMBER						
CLAIM FORM		TITLE XIX P		IVI	ADJUST/VOID PAID CLAIM	X	V	0 10	la la la la	10 17 1	C 15 14 15	10.14	10 10		
PATIENT AND INSURE		SCRIBER) INFORM NAIS (Are, modile, lee)	ATION	200	E OF BRTH	2A, TOTA	AL ANNUAL YINCOUE		2 6 0 1 EDS NANE (Frz name, mic			2 1	10 10		
	JANE S	SMITH		0.5	12,0,1,9,9,0										
8		ACCRESS(Sires) City Strie, 2g Co	ide)	5. INS		NALE	FENALE	8. MEDIC	SARENJAIBER SA. MEDICA/DNJABER						
TON						Х	X				A B 1 2	3 4	5 C	χ.	
NOTSTAPLE				SB. P.	TIENT'S TELEPHONE NU	WEER		SS. PRIV	ATE INSURANCE NUMBER		GROUP NO.	RECIPRO	DOTYNO		
Z	S.C. PATIENT	S EMPLOYER, OCCUPATION OR S	CHOOL	7. PA1	TIENTS RELATIONSHIPT SELF SPOUSE		OTHER	a INSUR	EDS ENFLOYER OR OCC	JEATION					
BARCODE							ñ		RED'S ADDRESS/Street O						
ÖDE	Pan Name an	ALTH INSURANCE COVERAGE - B d Address, and Policy or Priefe Insur	nier name of Policyho ance Number		AS CONDITION RELATED PATIENT'S PLOYMENT X	□ □ 08	IME CTIM	11. INSU	NEU'S AUUNESS (STEEL, U	y, same, up usse,	1				
AREA				- 60	AUTO		HER								
	12				ACCIDENT A		BIUTY	13.							
						1	00 I YY								
14 DATE OF ONSET 15. F	PATIENT'S			R INFOR		R TO RI	EVERSE	BEFORE	COMPLETING	AND SIGN	ING)	TTO:			
OF CONDITION	FOR CONDITIO	N SAME OR BUILD	RSYMPTOMS	REATE	0 _	RETUR	NTO WORK	TOTA		1000	1 1		1	1	
MM DD YY MN 19. NAME OF REFERRINGPHYSICA		YY YES	NO		X X NO S (OR SIGNATURE SHE)		DD YY	198. PROF C			DD YY	190. DX 00	00	YY	
20. NATIONAL DRUG CODE		20A. UN	T 208. QUANT	nty			20C. C	181	1 1 2	3 4 5	6 7 8 9	Ш		-	
				11		I I			. [] [
21. NAME OF FACULTY WHERE SER	VICES RENDER	RED (If other then hame ar office)		21A: ADDRES	8 OF FACILITY				22. WAS LABOR OUTSIDE Y	UT ORY VIORK PE OUR OFFICE	RFORVED	US CHARGES	1		
2									YES		NO				
22A. SERVICE PROVIDER NAME				228. PRO	F CD 220, IDENT	FICATIONN	UNBER		220. STERIU ABORTI	ZATION DN CODE		22E STATUS	CODE		
23 DIAGNOSS OR NATURE OF ILLN	ESS RELITE	DIAGNOSIS TO PROCEDURE I	COLUMN 24H E	Y REFERENCE TO	NUMBERS 1 2 3 ETC C	RDX CODE	22F	Y	N N	22G Y	N	224 1	T., T.,	N	
1.						10.5	10000	BIBLE BIUTY	YX	EPSOT C/THP	YN	FAMILY PLANNING	YX	8	
3.							234.	PRIOR APPRI	OVAL NUMBER	grave v		23B. PAYIUT I	BOURCE CODE		
243.												1	1	Ĭ.	
DATE OF BERVICE	24B. PLACE	PROCEDURE CO	240. 24E. NOO NOO	24F. 249. MOD MOD	DIAGNOSIS CODE		24. DAYS OR UNITS	24.1	CHARGES	24K		~			
U U D D Y Y	8 8			12			Uners.								
0 9 1 0 0 8	1:1	9 9 2 0 1			V 7 2, 3 1	1.1	1	1 1	5.0	0 1 1	111.1	1 1	1 1 1	. 1	
019 116 018	1 1	9 9 2 1 1	1 1	i ii	V 7 2. 3 1	E E	1	i ii	5.0	0 1 1		1 1	1 1 1	. 1	
		1111		a la	11.1	1.1	1	1 1	1 11.1	1.1	111.1	1 1	1 1 1	. 1	
		1 1 1 1		a la	T F . T	1 1	1	1. 1	1 11.1	1			1 1 1	. 7	
								70.7		7,1				-	
	2 2							177.5	111.1	100000	111.1			•	
					11.1	1 1			111.1		111.1			• 1	
24V. FROM		THROUGH	24N PROCCO	240,00		1.1		1 1	111.1	1.1	[[] •]	1 1		. 1	
QUIJ FROU HASTILL VISITS MM DD	1 77	MM DD YY	111		25. ACCEPT ASSIGN	MENT	_1_	11	T27. TOTAL CHARGE	11	28. AMOUNT PAID	120	BALANCE DUE	• 1	
() CERTIFY THAT THE STATEMEN AND ARE MADE A PART HEREOM	7	EVERSE SIDE APPLY TO THIS S	BUL		YES	1	100	ю							
Sally Fo	rth				30. EMPLOYER IDEN SOCIAL SECURIT		NUMBER/		Sally Fort		ADDRESS, ZIP CODE				
SIGNATURE OF PHYSICIAN OR SUF 25A. PROVIDER DENTIFICATION N.									312 Main						
1 1 2 3	4 5	6 7 8	9						Anytown,						
258. MEDICALO GROUP DENTIFICA	TON NUMBER	7 7 7 7		LOCATOR DODE	250. BA 32A) EXCP 000E YE	. 3	BEBN PAID	NO	DO NOT VIRITE N TH	E SPACE	Đ		208) EMEDWY-190	0002	
	DATE SIGNED			0 3		- T		V N S	-						
10 3.33. OTHER REFERRING ORDERING DUCENSE NUMBER	06 0	8 34 PROF CO	35 CASE)	VANAGER ID	A	BC	1 2	3 4 5	Ц						
D'UCENSE NUIVEER	1 1	11111		1 1	1 1 1 1	1 1									

Void

A void is submitted to nullify **all** individual claim lines originally submitted on the same document/record and sharing the same TCN.

When submitting a void, please follow the instructions below:

- The void must be submitted on a new claim form (copy of the original form is unacceptable).
- The void must contain all the claim lines to be cancelled and all applicable fields must be completed.

Voids cause the cancellation of the original TCN history records and payment.

Example:

TCN 0826011234567800 contained two claim lines, which were paid on October 1, 2008. Later, the provider became aware that the patient had other insurance coverage. The other insurance was billed and the provider was paid in full for all the services. Medicaid must be reimbursed by submitting a void for the two claim lines paid in the specific TCN. Refer to Figures 3A and 3B for an illustration of this example.

				3	A: Origin	nal Claim	Form		
MEDICAL ASSI	STAN				ONLY TO BE USED TO	A CODE V	-	ORIGINAL CLA	IM REFERENCE NUMBER
CLAIM FORM		TITLE XIX F		M	ADJUST/VOID PAID CLAIM	A V	1 7 1		err er era el
PATIENT AND INSURE		SCRIBER) INFORM	ATION	2.0	ATE OF BIRTH	SA TOTAL ANNUAL FAMILY INCOME	3. INSURE	DIS NAVE (First name, middle inti	ij last name)
	JANE	SMITH		0	5 2 0 1 9 9 0				
8	4.PATIENT:	S ACCRESS(Street) City State, July Ci	ode)	5.1	NALE FEMALE	SA. PATIENT'S SEX MALE PENALE	8. MEDICA	AE NUMBER	SA MEDICAIDNUMBER
NOTS						X X			A B 1 2 3 4 5 C
NOTSTAPLE				10	PATIENT'S TELEPHONE N		GB. PRIVA	ITE INBURANCE NUIVIEER	GROUP NO. RECIPROCITY NO.
2	6 C. PATIEN	TS BIRLOYER, OCCUPATION OR S	инооц.	7.1	PATIENTS RELATIONSHIP SELF SPOUSE	TOINBURED CHLO OTHER	S. INBURS	ED/S EMPLOYER OR OCCUPATION	N.
BARCODE AREA	9. OTHER H	EALTH NOURANCE COVERAGE - E	niar nama of Policyho	cicer, 10	WAS CONDITION RELATE	010	11. INBUR	ED'S ADDRESS (Street, City, State	e, Zip Code)
DE A	Pan Name :	and Address, and Rolloydr Private Insul	ana Nunber		PATIENT'S X	X CRIME VICTIM			
REA					AUTO X	χ OTHER UABIUTY			
	12					DATE	13		
	PATIENT	S OR AUTHORIZED SIGNATURE				MM DD YY	INCONCO	S BIGNATURE	24.62
	IRST CONS.	LTED 16. HAS PATIENT	EVER HAD	10A, EME		17. DATE PATIENT NAY RETURN TO WORK	18 DATE		SIGNING) FROM TO
MM DD YY MA	00	YY YES	No	YES	X X NO	MM DD YY	TOTA	L PARTIAL	MM DD YY MM DD YY
19. NAME OF REPERRINGPHYSICA	NOROTHER	SOURCE			ESS (OR SIGNATURE SHF		198. PROF CO		SER 100.0X CODE 105.0X CODE 1 1 1 1 1 1 1 1 1 1
20. NATIONAL DRUG CODE	1 1	20A UN	T 208 QUAN	mry	0.00	200.0	1 1	- C - C - T - T	
21. NAME OF FACULTY WHERE SER	VICES REND	ERED () father then havine ar office)		21A ADDR	ESS OF FACILITY			22. WAS LABORATORY OUTSIDE YOUR O	VIORK PERFORNIED LAB CHARGES
								YES	No No
22A. SERVI CE PROVIDER NAME			-	22B. F	ROF CD 220, IDEN	TIR CATION NUMBER		220. STERIUZATION ABORTIONOCO	22E STATUS CODE
23. DIAGNOSS OR NATURE OF LUX	FRR REIZT	EDUNIORS TO PROCEDURE	NODIJINI SAH B	V SIE BENG	TO NUMBERS 1.2.3 ETC.	ORDX 000E 22F	Щ		
1.						▼ POS	BBIBLE ABIUTY	Y X N 229	
2.						33	PRIOR APPRO		Z3B. PAYINT SOURCE CODE
3.							1 1	1 1 1 1	[] [] [] [] []
DATE OF BERVICE	24B. PLACE	240. PROCEDURE CD	240. 24E. MOD MOD	24F. 243 MOD MO	DIAGNOSIS CODE	24. DAYS OR UNITS	24).	CHARGES 24K	34.
N N D D Y Y		ω				ŭNits			
0 9 1 0 0 8	1 1	9 9 2 0 1			V 7 2. 3	111111	1 1	1 6.5 0	111111111111
0 9 1 6 0 8	1:1	9 9 2 1 1			V 7 2, 3	1		1 15.010	
	100	010121111			1111210			1 10.010	
	1111				1317.1			111.1	1111.11111.
	- 1		1 1		11.1		E E		
1 1 1	1	1111	1 1	1	11.1		1 1	111.1	11111111111
1 1 1	-1	1111	1 1	1	11.1	11 1	1.1	111.1.1	
24M. FROM	1	1111	24N PROCOD	1		13 1	1.1	111.1	1111.11 1111.
HOSPITAL MM DD	1 17	THROUGH MM DD YY	1 1 1	240	11.1		3.1	1 1 1 - 1 - 1	
25. CERTIFICATION () CERTIFY THAT THE STATEMEN AND ARE MADE A PART HEREO	NTS ON THE I	REVERSE SIDE APPLY TO THIS I	BUL		25 ACCEPT ASSIG		NO	27. TOTAL CHARGE	28. AMOUNT PAID 29. BALANCE DUE
Sally Fo					30. EMPLOYERIOS 800AL SECUR	BITIACATION NUMBER		Sally Forth	RISINANE, ADDRESS, ZIP CODE
SIGNATURE OF PHYSICIAN OR SUP 25A. PROVIDER IDENTIFICATION NO.	RUER		- 1					312 Main Stre	eet
1 1 2 3	4 5	6 7 8	9					Anytown, Ne	
258. NIEDI CAI D GROUP IDENTI PICA			250.	LOCATOR CODE	EXCF CODE	MY FEE HAS BEEN RAID	-	TELEPHONE NUMBER (DO NOT WRITE IN THIS SPACE) EXT. (G06) BNECKY-160002
COUNTY OF BUBINITYAL 25E.	DATE SIGNE	D 32 PATIENTS ACCOUN		0 3			NO NO	-	
09	116		35 CASE	MANAGER ID	ШДА	B C 1 2	3 4 5]	
33. OTHER REFERRING ORDERING DILICENSE NUMBER	1 1	1 1 1 1	1	1 1	1 1 1 1				

	### 00 VY WES 00 VY VES 0 VES X NO NEW YES X NO NEW YE													
	STAN			_		TIOBE								
CLAIM FORM	<u> </u>	TITLE XIX P	ROGRA	IVI	ADJUST/VOID	A X	2002							
PATIENT AND INSURE			ATION	200 000		2A, TOTAL ANNUAL	0 8 3 INSURE	2 6 0 1 DS NAME /First name, middle	1 2 3 4 5	6 7 8	0 0			
	Medica					FAMILY INCOME								
			ode/	5 INS	JRED'S SEX	SA. PATIENT'S SEX	8. NEDICA	ARENJUGER SA. MEDICA/DHUMGER						
				Ĭ	ALE PENALE			A B 1 2 3 4 5 C						
181				58. P.	ATTIENT'S TELEPHONE NU	8 1/- 1/-	68. PRIVA	ATE INSURANCE NUMBER	GROUP NO.	RECIPRO	DTYNO			
E S	6 C PATIEN	TS EMPLOYER, OCCUPATION OR S	EHOOL	(7. PA) TIENTS RELATIONSHIPT	DINBURED	& INSURE	EDIS EUPLOVER OR OCCUP	NTON					
RCO				100	the second second second		11. INSUR	JREDIS ADDRESS (Street, City, State, Zip Code)						
E AR				EV	PLOYMENT X	X CRIME VICTIM								
\$					AUTO X	X OTHER UABILITY								
	12					DATE	13.							
PATIENTS UNAUTHURIZED BISMATURE IMPORTED BISMATURE														
14. DATE OF ONSET 15. F	IRST CONS.	LTED 16. HAS PATIENT	EVER HAD	16A, EMERG	BICY	17. DATE PATIENT MAY	18 DATE			TO				
				-			1014	AL PARTIAL	MM DD	YY MM	DD YY			
			1. 1.53				198. PROF CO		NUMBER					
20. NATIONAL DRUG CODE		20A. UN	T 20B. QUANT	TY		200.	COST	11 11 2 3	14 3 10 17 10		total de de			
OF NAME OF SACISTY MADERS OF	Mines dekin	DEC Matter than been a confined	$\perp \perp \perp$	Total annocco	a ne sace (TV			Ten was rapher	toevisions reservoiren	Transper				
The second of the second					0 0 7 200 11			OUTSIDE YOU	IR OFFICE	50 0 2 1000	ĺ.			
į.				40										
22A. BERVICE PROVIDER NAME				228. PRO	0F 00 220, IDENT)	IR CATION NUMBER	1 1 1			22E. STATUS C	,00E			
23 DIAGNOSS OR NATURE OF LUX	ESS <u>RELAT</u>	EDAGNOSIS TO PROCEDURE!	COLUMN 24H BY	REFERENCE T	NUMBERS 1 2 3 ETC 0					EN.	N N			
1.										100000000000000000000000000000000000000	YX			
3.						23	A. PRIOR APPRO	NAL NUKEER		Z3B. PAYWTS	DURCE CODE			
400 c						2011	1 1		111		1			
24A. DATE OF SERVICE	PLACE	PROCEDURE	100 NOO	24F. 24G. 1/100 1/100	DIAGNOSIS CODE	DAYS OR	24.1	CHARGES	24K.	24.				
And the second second		7				UNITS								
0 9 1 0 0 8	1:1	9 9 2 0 1			V 7 2, 3 1	11 1	1 1	6.5 0	1 1 1 1 1 1	. 1 1 1 1	1 1 . 1			
0 9 1 6 0 8	1.1	9.9.2.1.1	6 6	a [a	V . 7 . 2 . 3 . 1	per el a		1 15.010		11 1 1				
. . .														
			1			1 1 1 1					11.1			
	- I	1.1.1.1	Est Est	1 1	11.1	1 1	1.1.	111.1		11 1 1	11.1			
	-1	1111	1 1	1 1	11.1	1 1 1	1 1	111.1			11.1			
	, i	1111	1 1	1 1	11.1	1 1 1	11	111.1		1111	11.1			
	Į.		E E	1 1		1.1 1	1.1	F. F. I.	1 FFFE	. 1 1 1 1	11.1			
HOSPITAL MM DD	1 77		24N PROCOD	1 1	11.1	1.1.1	100	111.1	1	. 1 1 1 1	1 1 . 1			
25. CERTIFICATION () CERTIFY THAT THE STATEME	NTS ON THE		BUL				NO.	27. TOTAL CHARGE	28. AMOUNT PA	JD 29. E	ALANCE DUE			
					30. EMPLOYERIDEN	TIR CATION NUMBER				3006				
SIGNATURE OF PHYSICIAN OR SUF	PUER.													
	10 To	6 7 0	0							1				
			290. L	LOCATOR	250, 8A 22A) EXCP CODE	VY FEE HAS BEEN PAID		TELEPHONE NUMBER (EXT.	08) ENEDNY-150002			
			0	0 3	YE	8 <u> </u>	NO.	SO NOT MATERIALS	w. 0.45	(40	S. S			
10	06 I	08 80			A	B C 1 2	3 4 5							
33. OTHER REFERRING ORDERING D'UCENSE NUMBER	PROVIDER	34 PROF CO	35 CABE N	ANAGER D				7						

Fields 1, 2, 5A, and 6A require information obtained from the Client's (Patient's) Common Benefit Identification Card.

PATIENT'S NAME (Field 1)

Enter the recipient's first name, followed by the last name.

DATE OF BIRTH (Field 2)

Enter the patient's birth date. The birth date must be in the format MMDDYYYY.

Example: Mary Brandon was born on January 2nd, 1974.



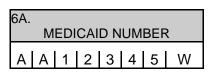
PATIENT'S SEX (Field 5A)

Place an 'X' in the appropriate box to indicate the patient's sex.

MEDICAID NUMBER (Field 6A)

Enter the patient's ID number (Client ID number). Medicaid Client ID numbers are assigned by NYS Medicaid and are composed of eight characters in the format AANNNNA, where A = alpha character and N = numeric character.

Example:



WAS CONDITION RELATED TO (Field 10)

If applicable, place an 'X' in the appropriate box to indicate that the service rendered to the patient was for a condition resulting from an accident or a crime. Select the boxes in accordance to the following:

Patient's Employment

Use this box to indicate Worker's Compensation. Leave this box blank if condition is related to patient's employment, but not to Worker's Compensation.

Crime Victim

Use this box to indicate that the condition treated was the result of an assault or crime.

Auto Accident

Use this box to indicate Automobile No-Fault. Leave this box blank if condition is related to an auto accident other than no-fault or if no-fault benefits are exhausted.

Other Liability

Use this box to indicate that the condition was an accident-related injury of a different nature from those indicated above.

If the condition being treated is not related to any of these situations, leave these boxes blank.

EMERGENCY RELATED (Field 16A)

Enter an 'X' in the Yes box **only** when the condition being treated is related to an emergency (the patient requires immediate intervention as a result of severe, life threatening or potentially disabling condition); otherwise leave this field blank.

NAME OF REFERRING PHYSICIAN OR OTHER SOURCE (Field 19)

If the service was ordered or the patient was referred by another provider, enter the ordering/referring provider's name in this field.

ADDRESS [or Signature - SHF Only] (Field 19A)

If services were rendered in a **Shared Health Facility** and the service was ordered or the patient was referred by another provider in the same Shared Health Facility, obtain the ordering/referring provider's signature in this field.

PROF CD [Profession Code - Ordering /Referring Provider] (Field 19B)

Leave this field blank.

<u>IDENTIFICATION NUMBER [Ordering/Referring Provider] (Field 19C)</u>

For Ordering Provider: enter the ordering provider's National Provider Identifier (NPI) in this field.

For Referring Provider: enter the Referring Provider's NPI.

Note: A facility ID cannot be used for the Ordering/Referring Provider. In those instances where a service was ordered by a facility, the NPI of a practitioner at the facility ordering the service, must be entered in this field.

Restricted Recipients

When providing services to a patient who is restricted to a primary physician, the NPI of the patient's primary physician, must be entered in this field.

If a patient is restricted to a facility, the NPI of the practitioner at the facility the patient is restricted to, must be entered in this field, **the ID of the facility cannot be used**.

If no referral was involved, leave this field blank.

DX CODE (Field 19D)

Leave this field blank.

Drug Claims Section: Fields 20 to 20C

The following instructions apply to drug code claims only:

- The NDC in field 20 and the associated information in fields 20A through 20C must correspond directly to information on the first line of fields 24A through 24L. Only the first line of fields 24A through 24L may be used for drug code billing.
- Only one drug code claim may be submitted per 150002 claim form; however, other procedures may be billed on the same claim.

NDC [National Drug Code](Field 20)

National Drug Code is a unique code that identifies a drug labeler/vendor, product and trade package size.

Enter the NDC as an 11-digit sequence of numbers. Do not use spaces, hyphens or other punctuation marks in this field.

Note: Providers must pay particular attention to placement of zeroes because the labeler of a particular drug package may have omitted preceding (leading) zeros in any one of the NDC segments. The provider must enter the required leading zeros within the affected segment.

Examples of the NDC and leading zero placement:

Package NDC Number Configuration

$$XXXX-XXXX-XX$$

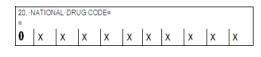
$$4 + 4 + 2 = 10$$

$$XXXXX-XXX-XX$$

 $5 + 3 + 2 = 10$
 $XXXXX-QXXX-XX$
 $5 + 4 + 2 = 11$

$$XXXXX-XXXX-X$$
 $XXXXX-XXXX-0X $5+4+2=11$$

NDC Field Example:







Unit (Field 20A)

Use one of the following when completing this entry:

UN = Unit

F2 = International Unit

GR = Gram

ML = Milliliter

Quantity (Field 20B)

Enter the numeric quantity administered to the client. Report the quantity in relation to the decimal point.

Note: The preprinted decimal point must be rewritten in blue or black ink when entering a value in this field. The claim will not process correctly if the decimal is not entered in blue or black ink.



Cost (Field 20C)

Enter based on price per unit (e.g. if administering 0.150 grams (GM), enter the cost of only one gram or unit):



Note: The preprinted decimal point must be rewritten in blue or black ink when entering a value in this field. The claim will not process correctly if the decimal is not entered in blue or black ink.

Below is a sample of how a drug code claim would be submitted along with another service provided on the same day.

Sample Drug Code Claim

MEDICAL ASSI	STANO	E HEALTH IN	NC	E	ONLY TO BE	A 00	ODE V	1	OF	RIGINAL	CLAIM R	FERENCE	NUMBE	R				
CLAIM FORM	JIAI	TITLE XIX F				U SED TO ADJU ST/VOID	Α	V										
PATIENT AND INSURE	D (SUB	SCRIBER) INFORM	IATION	H		PAID CLAIM	1,717		L I									
in a procedure and the state of	1.PATIENTS	S NANS (Ans. mode, les)	00000000000	-17	2 DAT	E OF BIRTH	SA TO	HEY INCOME	3. INSURE	DIS NAME (First	name, middi	intial lastina	ma)					
		SMITH				201990												
DO	4. PATIGRET	S ACCRESS (Street) City State, July C	(ade)			JREDS BEX LE FENALE	SA PATIE		8. IVEDICA	ARE NUMBER			SA. MEDICA	DNUMBER				
NOT							X	X					A B 1 2 3 4 5 C					
NOTSTAPLE					58. PA	TIENT'S TELEPHONE N	EMPS TELEPHONE NUMBER DE PRIVA						GROUP NO	6	RECIPRO	DITYNG		
E N	B.C. FATIEN	TS BINPLOYER, OCCUPATION OR	SCHOOL .		7. PA1	7. PATIENTS RELATIONSHIP TO INSURED 8. INSUREDS				ED/S EMPLOYER	OR OCCUP	ATION						
						SELF SPOUSE	ELF BPOUSE CHLD OTHER											
BARCODE		EALTH INSURANCE COVERAGE - 6 and Address and Policy or Private Insu			1000	S CONDITION RELATED	URED'S ADDRESS (Street, City, State, Zip Code)											
m ≥					EV	PATIENT'S X CRIME VICTIM												
AREA						AUTO X												
	12.					ACCIDENT	DATE	JABIUTY	13.									
					MM	DD YY												
			INFORM		RTOF	REVERSE	BEFORE	NSURED'S SIGNATURE FORE COMPLETING AND SIGNING)										
	OF CONDITION FOR CONDITION SAME OR SIMILAR SYMPTOMS							PATIENT NAY RN TO WORK	18 DATE	S OF DISABUTY	PARTIAL	FROM			10			
MM DD YY MM		YY YES		NO		X X NO	MM	DD YY	198. PROF CO	190 (DENT	ECITO:	MM	DD	YY	MM 190, DX 000	DD Y		
Peter Smith	and of the					o (unadox/onzar-	94.0						6 7 8	9		111.		
20. NATIONAL DRUG CODE	10.10	Secretary Division	IT 208. 0	QUANTI			1- 1	200. 0	100 S 1872		34 7							
0 0 7 0 3 6 21 NAME OF FACULTY WHERE SERV				-1	21A: ADDRES		5	0	4 5.	0 0	S LABORA	TORY WORK	PERFORMED	LAI	E CHARGES			
										0	UTBIDE YOU	IR OFFICE				Ì		
3					0.	2				la de la	EB	J	NO	0.00				
22A, SERVICE PROVIDER NAME					228. PRO	F CD 220, IDEN	TIFICATION	INUMBER	8 8	220.	ABORTION	(CODE		1	ZZE. STATUS	(00E		
23. DIAGNOSS OR NATURE OF LUN	ERR RELAT	EDAGNOSIS TO PROCEDURE	N COLUMN	24H BY 8	REF ERENCE TO	NUMBERS 1.2.3 ETC.	0800000	DE 22F	Y		N I	229 1		N 2	22н ү			
1.								1000	ISIBLE ISIUTY	YX		EPBOT OTHP	YN		FAMILY PLANNING	YX		
2.									PRIOR APPRO	AN HIER		WI I I			ZB. PAYUT 8	0.0000000		
3.									1 1	1 1		8 8	¥ ¥		1	1		
24A. DATE OF	248. PLACE	240. PROCEDURE	240. 2 NOO N	4E	24F. 24G.	245. 244. 241. 241. 241. 01/00 DIAGNOSIS CODE DAYS					CHARGES 24K. 24L.							
BERVICE	2 1000	00				UNDING STATE		OR UNITS										
N N D D Y Y					-			8	12									
0 9 0 9 0 9	1 1	J 1 9 5 5	\vdash	53		1 6 2 . 9	1.1	1	1 1	1 1 1 6.	7 5	1 1	111	. 11	1	11.		
0 9 0 9 0 9	1:1	9 4 6 1 0	1	1	1 1	1 6 2 . 9	1.1	ī	1 1	3 5	.0 0	1.1	1 1 1	. 11	10.0	1.1.		
	5705				7	1.1			8.8						9 5			
				1		111.1			10.10		•			• 11	_			
	1	1111	1	1	1 1	11.1		1.	EE	1 1 1		11	111	• 11	1 1	1.1.		
1 1	113	1111	1	1	1 1	11.1	1.1	i	1 1	1.1.1	. 1	1.1	1.11	. 11		11.		
a Li Li	190	1111	1		i i	1.75 - 1	111	· ·	1.0	1 1 1	. ï	1 1	1.1.1	. 11		7.7.		
1 1	1910										•							
24M FROM	1	THROUGH	24NL PRO	0000	240,00	11.1		1	1 1	1 1 1	. 1	1.1	111	. 11	1. 1	1.1.		
VISTE MM DD	1 17	MM DD YY	1.1	1	1 1	11.1	1.1	1	1 1	1.11		1.1	111	. 11	-1, 1			
25. CERTIFICATION () CERTIFY THAT THE STATEMEN AND ARE MADE A PART HEREOF	NTS ON THE R	REVERSE SIDE APPLY TO THIS	BLL			25. ACCEPT ASSIGN	NVENT		NO	27. TOTALO	HAMIGE	1	28. AMOUNT	PAD	22.1	BALANCE DUE		
Sally Fo				30. EMPLOYERIDE SOCAL SECUR		NNUMBER!	****				E, ADDRESS, Z	PCDDE						
SIGNATURE OF PHYSICIAN OR SUP	RUER									Sally								
2SA. PROVIDER IDENTIFICATION NU	MEER	I - I - I -	9							312 M								
1 1 2 3	4 5		CATOR I	250. 8A 32A	NY FEE H	AS SEEN RAID		Anyto	10-20-0-20		ork 111	11 EXT	81					
	1	1 1 1	7	O.	DOE	EXCP CODE			NO.	DO NOT WAY	TEN THS:	PACE		EAI	(4)	05) EMEDNY-150002		
	DATE SIGNE			0 0	5													
09	09 ()9	35.0	148F 1/4	NAGER ID	A	BC	1 2	3 4 5	_								
33. OTHER REFERRING ORDERING H DUCENSE NUMBER	1 1			1			1 1	X										

NAME OF FACILITY WHERE SERVICES RENDERED (Field 21)

This field should be completed **only** when the Place of Service Code entered in Field 24B is 99 – Other Unlisted Facility.

ADDRESS OF FACILITY (Field 21A)

This field should be completed **only** when the Place of Service Code entered in Field 24B is 99 – Other Unlisted Facility.

Note: The address listed in this field does not have to the facility address. It should be the address where services were rendered.

SERVICE PROVIDER NAME (Field 22A)

If the service was provided by a certified diabetes educator or a certified asthma educator, enter his/her name in this field. Otherwise, leave this field blank.

PROF CD [Profession Code - Service Provider] (Field 22B)

Leave this field blank.

IDENTIFICATION NUMBER [Service Provider] (Field 22C)

If the service was provided by a certified diabetes educator or a certified asthma educator, enter the provider's NPI in this field. Otherwise, leave this field blank.

STERILIZATION/ABORTION CODE (Field 22D)

Leave this field blank.

STATUS CODE (Field 22E)

Leave this field blank.

POSSIBLE DISABILITY (Field 22F)

Place an 'X' in the Y box for YES or an 'X' in the N box for NO to indicate whether the service was for treatment of a condition which appeared to be of a disabling nature (the inability to engage in any substantial or gainful activity by reason of any medically determinable physical or mental impairment which can be expected to result in death or has lasted or can be expected to last for a continuous period of not less than 12 months).

EPSDT C/THP (Field 22G)

Leave this field blank.

FAMILY PLANNING (Field 22H)

Medical family planning services include diagnosis, treatment, drugs, supplies and related counseling which are furnished or prescribed by, or are under the supervision of a physician or nurse practitioner.

This field must always be completed. Place an 'X' in the YES box if **all** services being claimed are family planning services. Place an 'X' in the NO box if **at least one** of the services being claimed is not a family planning service. If some of the services being claimed, but not all, are related to Family Planning, **place the modifier FP** in the two-digit space following the procedure code in Field 24D to designate those specific procedures which are family planning services.

PRIOR APPROVAL NUMBER (Field 23A)

If the provider is billing for a service that requires Prior Approval, for example: out-of-state services, enter in this field the 11-digit prior approval number assigned for this service by the appropriate agency of the New York State Department of Health. If several service dates and/or procedures need to be claimed and they are covered by different prior approvals, a claim form has to be submitted for each prior approval.

Notes:

- For information regarding how to obtain Prior Approval/Prior Authorization for specific services, please refer to Information for All Providers, Inquiry section on the web page for this manual.
- For information on how to submit a DVS transaction, please refer to the Prior Approval Guidelines for this manual.

PAYMENT SOURCE CODE [Box M and Box O] (Field 23B)

This field has two components: Box M and Box O. Both boxes need to be filled as follows:

Box M

The values entered in this box define the nature of the amounts entered in fields 24J and 24K. Box M is used to indicate whether the patient is covered by Medicare and whether Medicare approved or denied payment. Enter the appropriate numeric indicator from the following list.

- No Medicare involvement Source Code Indicator = 1
 This code indicates that the patient does not have Medicare coverage.
- Patient has Medicare Part B; Medicare paid for the service Source Code Indicator = 2

This code indicates that the service is covered by Medicare and that Medicare approved the service and made a payment. Medicaid is responsible for reimbursing the Medicare deductible and/or (full or partial) coinsurance.

 Patient has Medicare Part B; Medicare denied payment – Source Code Indicator = 3

This code indicates that Medicare denied payment or did not cover the service billed.

Box O

Box O is used to indicate whether the patient has insurance coverage other than Medicare or Medicaid or whether the patient is responsible for a pre-determined amount of his/her medical expenses. The values entered in this box define the nature of the amount entered in field 24L. Enter the appropriate indicator from the following list.

- No Other Insurance involvement Source Code Indicator = 1
 This code indicates that the patient does not have other insurance coverage.
- Patient has Other Insurance coverage Source Code Indicator = 2 This code indicates that the patient has other insurance regardless of the fact that the insurance carrier(s) paid or denied payment or that the service was covered or not by the other insurance. When the value 2 is entered in Box O, the two-character code that identifies the other insurance carrier must be entered in the space following Box O. If more than one insurance carrier is involved, enter the code of the insurance carrier who paid the largest amount. For the appropriate Other Insurance codes, refer to Information for All Providers, Third Party Information on the web page for this manual.
- Patient Participation Source Code Indicator = 3
 This code indicates that the patient has incurred a pre-determined amount of medical expenses, which qualify him/her to become eligible for Medicaid.

The following chart provides a full illustration of how to complete field 23B and the relationship between this field and fields 24J, 24K, and 24L.

23B. PAYM'T SOURCE CO

M / O / /

BOX M BOX O Code 1 - No Other Insurance Code 1 – No Medicare involvement. 23B. PAYM'T SOURCE CO Field 24J should contain the amount involvement. Field 24L must be left charged and field 24K must be left blank. blank. Code 2 - Other Insurance involved. Code 1 - No Medicare involvement. Field 24L should contain the amount Field 24J should contain the amount paid by the other insurance or \$0.00 if charged and field 24K must be left blank. the other insurance did not cover the service or denied payment. ** You must indicate the two-digit insurance code. Code 3 - Indicates patient's Code 1 - No Medicare involvement. 23B. PAYM'T SOURCE CO participation. Field 24L should Field 24J should contain the amount contain the patient's participation charged and field 24K must be left blank. amount. If Other Insurance is also involved, enter the total payments in 24L and ** enter the two-digit insurance code. Code 1 - No Other Insurance Code 2 – Medicare Approved Service. 23B. PAYM'T SOURCE CO Field 24J should contain the Medicare involvement. Field 24L must be left Approved amount and field 24K should hlank contain the Medicare payment amount. Code 2 - Medicare Approved Service. Code 2 - Other Insurance involved. Field 24J should contain the Medicare Field 24L should contain the amount Approved amount and field 24K should paid by the other insurance or \$0.00 if contain the Medicare payment amount. the other insurance did not cover the service or denied payment. ** You must indicate the two-digit insurance code. Code 2 - Medicare Approved Service. Code 3 - Indicates patient's 23B. PAYM'T SOURCE CO participation. Field 24L should Field 24J should contain the Medicare Approved amount and field 24K should contain the patient's participation contain the Medicare payment amount. amount. If Other Insurance is also involved, enter the total payments in 24L and ** enter the two-digit insurance code. Code 3 - Medicare denied payment or did Code 1 - No Other Insurance 23B. PAYM'T SOURCE CO not cover the service. Field 24J should involvement. Field 24L must be left contain the amount charged and field 24K hlank should contain \$0.00. Code 3 - Medicare denied payment or did Code 2 - Other Insurance involved. 23B. PAYM'T SOURCE CO not cover the service. Field 24J should Field 24L should contain the amount contain the amount charged and field 24K paid by the other insurance or \$0.00 if the other insurance did not cover the should contain \$0.00. service or denied payment. ** You must indicate the two-digit insurance code. Code 3 - Indicates patient's 23B. PAYM'T SOURCE CO Code 3 - Medicare denied payment or did not cover the service. Field 24J should participation. Field 24L should contain the amount charged and field 24K contain the patient's participation should contain \$0.00. amount. If Other Insurance is also involved, enter the total payments in 24L and ** enter the two-digit insurance code.

Encounter Section: Fields 24A through 24O

The claim form can accommodate up to seven encounters with a single patient, plus a block of encounters in a hospital setting, if all the information in the Header Section of the claim (Fields 1–23B) applies to all the encounters.

DATE OF SERVICE (Field 24A)

Enter the date on which the service was rendered in the format MM/DD/YY.

Example: April 1, 2007 = 04/01/07

Note: A service date must be entered for each procedure code listed.

PLACE [of Service] (Field 24B)

This two-digit code indicates the type of location where the service was rendered. Please note that place of service code is different from locator code. Select the appropriate codes from Appendix A-Code Sets.

Note: If code 99 (Other Unlisted Facility) is entered in this field for any claim line, the exact address where the procedure was performed must be entered in Fields 21 and 21A.

PROCEDURE CODE (Field 24C)

This code identifies the type of service that was rendered to the patient. Enter the appropriate five-character Procedure Code.

Note: Procedure codes, definitions, prior approval requirements (if applicable), fees, etc. are available at www.emedny.org by clicking on the link below under Procedure Codes and Fee Schedule.

Midwife Manual

MOD [Modifier] (Fields 24D, 24E, 24F and 24G)

Under certain circumstances, the procedure code must be expanded by a two-digit modifier to further explain or define the nature of the procedure. If the Procedure Code requires the addition of modifiers, enter one or more (up to four) modifiers in these fields.

Special Instructions for Claiming Medicare Deductible

When billing for the Medicare **deductible**, modifier "**U2**" must be used in conjunction with the Procedure Code for which the deductible is applicable. **Do not enter** the "**U2**" modifier if billing for Medicare coinsurance.

Note: Modifier values and their definitions are available at www.emedny.org by clicking on the link to the web page below under Procedure Codes and Fee Schedule.

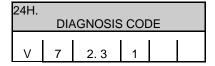
Midwife Manual

DIAGNOSIS CODE (Field 24H)

Using the International Classification of Diseases, Ninth Edition, Clinical Modification (ICD-9-CM) coding system, enter the appropriate code which describes the main condition or symptom of the patient. The ICD-9-CM code must be entered exactly as it is listed in the manual in the correct spaces of this field and in relation to the decimal point.

Note: A three-digit Diagnosis Code (no entry following the decimal point) will only be accepted when the Diagnosis Code has no subcategories. Diagnosis Codes with subcategories MUST be entered with the subcategories indicated after the decimal point.

The following is an example of an ICD-9-CM Diagnosis Code properly entered in Field 24H:



DAYS OR UNITS (Field 24I)

If a procedure was performed more than one time on the same date of service, enter the number of times in this field. If the procedure was performed only one time, this field may be left blank.

The entries in field 23B, Payment Source Code, determine the entries in Fields 24J, 24K and 24L.

CHARGES (Field 24J)

This field must contain either the Amount Charged **or** the Medicare Approved amount.

Amount Charged

When Box M in field 23B has an entry value of **1** or **3**, enter the amount charged in this field. The Amount Charged may not exceed the provider's customary charge for the procedure.

Medicare Approved Amount

When Box M in field 23B has an entry value of **2**, enter the Medicare Approved Amount in field 24J. The Medicare Approved amount is determined as follows:

- If billing for the **Medicare deductible**, the Medicare Approved amount should equal the Deductible amount claimed, which must not exceed the established amount for the year in which the service was rendered.
- If billing for the Medicare coinsurance, the Medicare Approved amount should equal the sum of: the amount paid by Medicare plus the Medicare coinsurance amount plus the Medicare deductible amount, if any.

Notes:

- Field 24J must never be left blank or contain 0.00. If the Medicare Approved amount from the EOMB equals zero, then Medicaid should not be billed.
- It is the responsibility of the provider to determine whether Medicare covers the service being billed. If the service is covered or if the provider does not know if the service is covered, the provider must first submit a claim to Medicare, as Medicaid is always the payer of last resort.

UNLABELED (Field 24K)

This field is used to indicate the Medicare Paid Amount and must be completed if Box M in field 23B has an entry value of **2** or **3**.

The value in Box M is 2

- When billing for the **Medicare deductible**, enter 0.00 in this field.
- When billing for the **Medicare coinsurance**, enter the Medicare Paid amount as the sum of the actual Medicare paid amount and the Medicare deductible, if any.

The value in Box M is 3

• When Box M in field 23B contains the value **3**, enter 0.00 in this field to indicate that Medicare denied payment or did not cover the service.

If none of the above situations are applicable, leave this field blank.

UNLABELED (Field 24L)

This field must be completed when Box O in field 23B has an entry value of 2 or 3.

- When Box O has an entry value of 2, enter the Other Insurance payment in this field. If more than one insurance carrier contributes to payment of the claim, add the payment amounts and enter the total amount paid by all other insurance carriers in this field.
- When Box O has an entry value of 3, enter the Patient Participation amount. If the
 patient is covered by other insurance and the insurance carrier(s) paid for the
 service, add the Other Insurance payment to the Patient Participation amount and
 enter the sum in this field.

If none of the above situations are applicable, leave this field blank.

Note: It is the responsibility of the provider to determine whether the patient's other insurance carrier covers the service being billed, as Medicaid is always the payer of last resort.

If the other insurance carrier denied payment enter 0.00 in field 24L. Proof of denial of payment must be maintained in the patient's billing record. Zeroes must also be entered in this field if any of the following situations apply:

- Prior to billing the insurance company, the provider knows that the service will not be covered because:
 - ► The provider has had a previous denial for payment for the service from the particular insurance policy. However, the provider should be aware that the service should be billed if the insurance policy changes. Proof of denials must be maintained in the patient's billing record. Prior claims denied due to deductibles not being met are not to be counted as denials for subsequent billings.
 - ▶ In very limited situations the Local Department of Social Services (LDSS) has advised the provider to zero-fill other insurance payment for same type of service. This communication should be documented in the patient's billing record.
- The provider bills the insurance company and receives a rejection because:
 - ► The service is not covered; or
 - ► The deductible has not been met.

- The provider cannot directly bill the insurance carrier and the policyholder is either unavailable to, or uncooperative in submitting claims to the insurance company. In these cases the LDSS must be notified prior to zero-filling. LDSS has subrogation rights enabling them to complete claim forms on behalf of uncooperative policyholders who do not pay the provider for the services. The LDSS office can direct the insurance company to pay the provider directly for the service whether or not the provider participates with the insurance plan. The provider should contact the third party worker in the local social services office whenever he/she encounters policyholders who are uncooperative in paying for covered services received by their dependents who are on Medicaid. In other cases the provider will be instructed to zero-fill the Other Insurance Payment in the Medicaid claim and the LDSS will retroactively pursue the third party resource.
- The patient or an absent parent collects the insurance benefits and fails to submit payment to the provider. The LDSS must be notified so that sanctions and/or legal action can be brought against the patient or absent parent.
- The provider is instructed to zero-fill by the LDSS for circumstances not listed above.

Fields 24M through 24O (INPATIENT HOSPITAL VISITS) may be used for block-billing CONSECUTIVE visits within the SAME MONTH/YEAR made to a patient in a hospital inpatient status.

INPATIENT HOSPITAL VISITS [From/Through Dates] (Field 24M)

In the FROM box, enter the date of the first hospital visit in the format MM/DD/YY. In the THROUGH box, enter the date of the last hospital visit in the format MM/DD/YY.

PROC CD [Procedure Code] (Field 24N)

If dates were entered in 24M, enter the appropriate five-character procedure code for the visit. Block billing may be used with the following procedure codes:

- 99231 through 99233
- 99433

MOD [Modifier] (Field 240)

If the procedure code entered in 24N requires the addition of a modifier to further define the procedure, enter it in this field.

Note: The last row of Fields 24H, 24J, 24K, and 24L must be used to enter the appropriate information to complete the block billing of Inpatient Hospital Visits. For fields 24J, 24K and 24L enter the total Charges/Medicare Approved Amount, Medicare Paid Amount or Other Insurance Paid Amount that results from multiplying the amount for each individual visit times the number of days entered in field 24M.

Trailer Section: Fields 25 through 34

The information entered in the Trailer Section of the claim form (fields 25 through 34) must apply to all claim lines entered in the Encounter Section of the form.

CERTIFICATION [Signature of Physician or Supplier] (Field 25)

The billing provider must sign the claim form. Rubber stamp signatures are not acceptable. Please note that the certification statement is on the back of the form.

PROVIDER IDENTIFICATION NUMBER (Field 25A)

Enter the provider's 10-digit National Provider Identifier (NPI).

MEDICAID GROUP IDENTIFICATION NUMBER (Field 25B)

Leave this field blank.

LOCATOR CODE (Field 25C)

For electronic claims, leave this field blank. For paper claims, enter the locator code assigned by NYS Medicaid.

Locator codes are assigned to the provider for each service address registered at the time of enrollment in the Medicaid program or at anytime, afterwards, that a new location is added.

Locator codes 001 and 002 are for administrative use only and are not to be entered in this field. If the provider renders services at one location only, enter locator code 003. If the provider renders service to Medicaid patients at more than one location, the entry may be 003 or a higher locator code. Enter the locator code that corresponds to the address where the service was performed.

Note: The provider is reminded of the obligation to notify Medicaid of all service locations as well as changes to any of them. For information on where to direct locator code updates, please refer to Information for All Providers, Inquiry section on the web page for this manual.

SA EXCP CODE [Service Authorization Exception Code] (Field 25D)

Providers who are billing Medicaid Obstetric and Maternal Services (MOS) need to indicate a Service Authorization (SA) Exception Code of "7" in this field. Otherwise, leave this field blank.

COUNTY OF SUBMITTAL (Unnumbered Field)

Enter the name of the county wherein the claim form is signed. The County may be left blank **only** when the provider's address is within the county wherein the claim form is signed.

DATE SIGNED (Field 25E)

Enter the date on which the Midwife signed the claim form. The date should be in the format MM/DD/YY.

Note: In accordance with New York State regulations, claims must be submitted within 90 days of the Date of Service unless acceptable circumstances for the delay can be documented. For more information about billing claims over 90 days or two years from the Date of Service, refer to Information for All Providers, General Billing section, which can be found on the web page for this manual.

PHYSICIAN'S OR SUPPLIER'S NAME, ADDRESS, ZIP CODE (Field 31)

Enter the provider's name and address, using the following rules for submitting the ZIP code.

- Paper claim submissions: Enter the five-digit ZIP code or the ZIP plus four.
- **Electronic claim submissions:** Enter the nine-digit ZIP code.

Note: It is the responsibility of the provider to notify Medicaid of any change of address or other pertinent information within 15 days of the change. For information on where to direct address change requests, please refer to Information for All Providers, Inquiry section which can be found on the web page for this manual.

PATIENT'S ACCOUNT NUMBER (Field 32)

For record-keeping purposes, the provider may choose to identify a patient by using an office account. This field can accommodate up to 20 alphanumeric characters. If an office account number is indicated on the claim form, it will be returned on the Remittance Advice. Using an office account number can be helpful for locating accounts when there is a question on patient identification.

OTHER REFERRING/ORDERING PROVIDER ID/LICENSE NUMBER (Field 33)

Leave this field blank.

PROF CD [Profession Code - Other Referring/Ordering Provider] (Field 34)

Leave this field blank.

Section III - Remittance Advice

The purpose of this section is to familiarize the provider with the design and contents of the Remittance Advice.

eMedNY produces remittance advices on a weekly (processing cycle) basis. Weekly remittance advices contain the following information:

- A listing of all claims (identified by several pieces of information as submitted on the claim) that have entered the computerized processing system during the corresponding cycle.
- The **status** of each claim (deny/paid/pend) after processing.
- The eMedNY edits (errors) failed by pending or denied claims.
- **Subtotals** (by category, status, and member ID) and **grand totals** of claims and dollar amounts.
- Other **financial information** such as recoupments, negative balances, etc.

The remittance advice, in addition to showing a record of claim transactions, can assist providers in identifying and correcting billing errors and plays an important role in the communication between the provider and the eMedNY Contractor for resolving billing or processing issues.

Remittance advices are available in electronic and paper formats.

Electronic Remittance Advice

The electronic HIPAA 835 transaction (Remittance Advice) is available via the eMedNY eXchange or FTP. To request the electronic remittance advice (835) providers **must** complete the Electronic Remittance Request form, which is available at www.emedny.org by clicking on the link to the web page below:

Provider Enrollment Forms

For additional information, providers may also call the eMedNY Call Center at 800-343-9000.

The NYS Medicaid Companion Guides for the 835 transaction are available at www.emedny.org by clicking on the link to the web page below:

eMedNY Companion Guides and Sample Files

Providers who submit claims under multiple ETINs receive a separate 835 for each ETIN and a separate check for each 835. Also, any 835 transaction can contain a maximum of ten thousand (10,000) claim lines; any overflow will generate a separate 835 and a separate check.

Providers with multiple ETINs who choose to receive the 835 electronic remittance advice may elect to receive the status of paper claim submissions and state-submitted adjustments/voids in the 835 format. The request must be submitted using the Electronic Remittance Request Form located at www.emedny.org. If this option is chosen, no paper remittance will be produced and the status of claims will appear on the electronic 835 remittance advice for the ETIN indicated on the request form. Retroadjustment information is also sent in the 835 transaction format. Pending claims do not appear in the 835 transaction; they are listed in the Supplemental file, which will be sent along with the 835 transaction for any processing cycle that produces pends.

Note: Providers with only one ETIN, who elect to receive an electronic remittance, will have the status of any claims submitted via paper forms and state-submitted adjustments/voids reported on that electronic remittance.

Paper Remittance Advice

Remittance advices are also available on paper. Providers who bill electronically but do not specifically request to receive the 835 transaction are sent paper remittance advices.

Remittance Sorts

The default sort for the paper remittance advice is: Claim Status (denied, paid, pending) – Patient ID – TCN

Providers can request other sort patterns that may better suit their accounting systems. The additional sorts available are as follows:

- TCN Claim Status Patient ID Date of Service
- Patient ID Claim Status TCN
- Date of Service Claim Status Patient ID

To request a sort pattern other than the default, providers **must** complete the Paper Remittance Sort Request form which is available at www.emedny.org by clicking on the link to the web page below:

Provider Enrollment Forms

For additional information, providers may also call the eMedNY Call Center at 800-343-9000.

Remittance Advice Format

The remittance advice is composed of five sections as described below.

- Section One may be one of the following:
 - Medicaid Check
 - Notice of Electronic Funds Transfer (EFT)
 - Summout (no claims paid)
- Section Two: Provider Notification (special messages)
- Section Three: Claim Detail.
- Section Four:
 - Financial Transactions (recoupments)
 - ► Accounts Receivable (cumulative financial information)
- Section Five: Edit (Error) Description

Explanation of Remittance Advice Sections

The next pages present a sample of each section of the remittance advice for Midwives followed by an explanation of the elements contained in the section.

The information displayed in the remittance advice samples is for illustration purposes only. The following information applies to a remittance advice with the default sort pattern.

Section One – Medicaid Check

For providers who have selected to be paid by check, a Medicaid check is issued when the provider has claims approved for the cycle and the approved amount is greater than the recoupments, if any, scheduled for the cycle. This section contains the check stub and the actual Medicaid check (payment).



TO: JAMES STRONG DATE: 2007-08-06

REMITTANCE NO: 070806000006 PROV ID: 00112233/1123456789

00112233/1123456789 2007-08-06 JAMES STRONG 100 BROADWAY ANYTOWN NY

YOUR CHECK IS BELOW - TO DETACH, TEAR ALONG PERFORATED DASHED LINE

<u>29</u> 2

DATE	REMITTANCE NUMBER	PROVIDER ID NO.
2007-08-06 VOID AFTER 90 DAYS	070806000006	00112233/1123456789

PAY DOLLARS/CENTS \$****143.80

11111

JAMES STRONG
100 BROADWAY
ANYTOWN

NY 11111

EDICAID

MANAGEMENT INFORMATION SYSTEM

MEDICAL ASSISTANCE (TITLE XIX) PROGRAM
CHECKS DRAWN ON
KEY BANK N A

KEY BANK N.A. 60 STATE STREET, ALBANY, NEW YORK 12207 John Smith

Version 2009 - 2 (10/01/09)

Page 44 of 72

Check Stub Information

UPPER LEFT CORNER

Provider's name (as recorded in the Medicaid files)

UPPER RIGHT CORNER

Date on which the remittance advice was issued Remittance number

PROV ID: This field will contain the Medicaid Provider ID and the NPI

CENTER

Medicaid Provider ID/NPI/Date Provider's name/Address

Medicaid Check

LEFT SIDE

Table

Date on which the check was issued

Remittance number

Provider ID No.: This field will contain the NPI and the Medicaid Provider ID (if applicable)

Provider's name/Address

RIGHT SIDE

Dollar amount. This amount must equal the Net Total Paid Amount under the Grand Total subsection plus the total sum of the Financial Transaction section.

Section One - EFT Notification

For providers who have selected electronic funds transfer (or direct deposit), an EFT transaction is processed when the provider has claims approved during the cycle and the approved amount is greater than the recoupments, if any, scheduled for the cycle. This section indicates the amount of the EFT.

TO: JAMES STRONG



00112233/1123456789 2007-08-06 JAMES STRONG 100 BROADWAY ANYTOWN NY 11111

JAMES STRONG

\$143.80

PAYMENT IN THE ABOVE AMOUNT WILL BE DEPOSITED VIA AN ELECTRONIC FUNDS TRANSFER.

Information on the EFT Notification Page

UPPER LEFT CORNER

Provider's name (as recorded in the Medicaid files)

UPPER RIGHT CORNER

Date on which the remittance advice was issued Remittance number

PROV ID: This field will contain the Medicaid Provider ID and the NPI

CENTER

*Medicaid Provider ID/NPI/Date: This field will contain the Medicaid Provider ID and the NPI

Provider's name/Address

Provider's Name – Amount transferred to the provider's account. This amount must equal the Net Total Paid Amount under the Grand Total subsection plus the total sum of the Financial Transaction section.

Section One - Summout (No Payment)

A summout is produced when the provider has no positive total payment for the cycle and, therefore, there is no disbursement of moneys.

TO: JAMES STRONG



DATE: 08/06/2007

REMITTANCE NO: 070806000006 PROV ID: 00112233/1123456789

NO PAYMENT WILL BE RECEIVED THIS CYCLE. SEE REMITTANCE FOR DETAILS.

JAMES STRONG 100 BROADWAY ANYTOWN

NY

11111

Information on the Summout Page

UPPER LEFT CORNER

Provider Name (as recorded in Medicaid files)

UPPER RIGHT CORNER

Date on which the remittance advice was issued Remittance number PROV ID: This field will contain the Medicaid Provider ID and the NPI

CENTER

Notification that no payment was made for the cycle (no claims were approved) Provider name and address

Section Two - Provider Notification

This section is used to communicate important messages to providers.



PAGE 01 DATE 08/06/07 CYCLE 1563

TO: JAMES STRONG 100 BROADWAY ANYTOWN, NEW YORK 11111

ETIN: PROVIDER NOTIFICATION PROV ID 00112233/1123456789 REMITTANCE NO: 070806000006

REMITTANCE ADVICE MESSAGE TEXT

*** ELECTRONIC FUNDS TRANSFER (EFT) FOR PROVIDER PAYMENTS IS NOW AVAILABLE ***

PROVIDERS WHO ENROLL IN EFT WILL HAVE THEIR MEDICAID PAYMENTS DIRECTLY DEPOSITED INTO THEIR CHECKING OR SAVINGS ACCOUNT.

THE EFT TRANSACTIONS WILL BE INITIATED ON WEDNESDAYS AND DUE TO NORMAL BANKING PROCEDURES, THE TRANSFERRED FUNDS MAY NOT BECOME AVAILABLE IN THE PROVIDER'S CHOSEN ACCOUNT FOR UP TO 48 HOURS AFTER TRANSFER. PLEASE CONTACT YOUR BANKING INSTITUTION REGARDING THE AVAILABILITY OF FUNDS.

PLEASE NOTE THAT EFT DOES NOT WAIVE THE TWO-WEEK LAG FOR MEDICAID DISBURSEMENTS.

TO ENROLL IN EFT, PROVIDERS MUST COMPLETE AN EFT ENROLLMENT FORM THAT CAN BE FOUND AT WWW.EMEDNY.ORG. CLICK ON PROVIDER ENROLLMENT FORMS WHICH CAN BE FOUND IN THE FEATURED LINKS SECTION. DETAILED INSTRUCTIONS WILL ALSO BE FOUND THERE.

AFTER SENDING THE EFT ENROLLMENT FORM TO CSC, PLEASE ALLOW A MINIMUM TIME OF SIX TO EIGHT WEEKS FOR PROCESSING. DURING THIS PERIOD OF TIME YOU SHOULD REVIEW YOUR BANK STATEMENTS AND LOOK FOR AN EFT TRANSACTION IN THE AMOUNT OF \$0.01 WHICH CSC WILL SUBMIT AS A TEST. YOUR FIRST REAL EFT TRANSACTION WILL TAKE PLACE APPROXIMATELY FOUR TO FIVE WEEKS LATER.

IF YOU HAVE ANY QUESTIONS ABOUT THE EFT PROCESS, PLEASE CALL THE EMEDNY CALL CENTER AT 1-800-343-9000.

NOTICE: THIS COMMUNICATION AND ANY ATTACHMENTS MAY CONTAIN INFORMATION THAT IS PRIVILEGED AND CONFIDENTIAL UNDER STATE AND FEDERAL LAW AND IS INTENDED ONLY FOR THE USE OF THE SPECIFIC INDIVIDUAL(S) TO WHOM IT IS ADDRESSED. THIS INFORMATION MAY ONLY BE USED OR DISCLOSED IN ACCORDANCE WITH LAW, AND YOU MAY BE SUBJECT TO PENALTIES UNDER LAW FOR IMPROPER USE OR FURTHER DISCLOSURE OF INFORMATION IN THIS COMMUNICATION AND ANY ATTACHMENTS. IF YOU HAVE RECEIVED THIS COMMUNICATION IN ERROR, PLEASE IMMEDIATELY NOTIFY NYHIPPADESK@CSC.COM OR CALL 1-800-541-2831. PROVIDERS WHO DO NOT HAVE ACCESS TO E-MAIL SHOULD CONTACT 1-800-343-9000.

.

Information on the Provider Notification Page

UPPER LEFT CORNER

Provider's name and address

UPPER RIGHT CORNER

Remittance page number
Date on which the remittance advice was issued
Cycle number

ETIN (not applicable)

Name of section: PROVIDER NOTIFICATION

PROV ID: This field will contain the Medicaid Provider ID and the NPI

Remittance number

CENTER

Message text

Section Three - Claim Detail

This section provides a listing of all new claims that were processed during the specific cycle plus claims that were previously pended and denied during the specific cycle. This section may also contain pending claims from previous cycles that remain in a pend status.



PAGE 02 DATE 08/06/2007 CYCLE 1563

TO: JAMES STRONG 100 BROADWAY ANYTOWN, NEW YORK 11111 ETIN: PRACTITIONER PROV ID: 00112233/1123456789 REMITTANCE NO: 070806000006

LN		CLIENT	CLIENT ID		DATE OF	PROC.	LINITO	CHARGER	DAID	CTATUC	EDDODO
N	O NUMBER	NAME	NUMBER	TCN	SERVICE	CODE	UNITS	CHARGED	PAID	STATUS	ERRORS
0	CP343444	DAVIS	UU44444R	07206-000000227-0-0	07/11/07	11976	1.000	52.80	0.00	DENY	00162 00244
0	CP443544	BROWN	PP88888M	07206-000011334-0-0	07/11/07	59020	1.000	17.60	0.00	DENY	00244
0	CP766578	MALONE	SS99999L	07206-000013556-0-0	07/19/07	59025	1.000	14.30	0.00	DENY	00162
0	CP999890	SMITH	ZZ2222T	07206-000032456-0-0	07/20/07	11975	1.000	77.50	0.00	DENY	00131

* = PREVIOUSLY PENDED CLAIM ** = NEW PEND

TOTAL AMOUNT ORIGINAL CLAIMS	DENIED	162.20	NUMBER OF CLAIMS	4
NET AMOUNT ADJUSTMENTS	DENIED	0.00	NUMBER OF CLAIMS	0
NET AMOUNT VOIDS	DENIED	0.00	NUMBER OF CLAIMS	0
NET AMOUNT VOIDS - ADJUSTS		0.00	NUMBER OF CLAIMS	0



PAGE DATE CYCLE 03 08/06/2007 1563

MEDICAL ASSISTANCE (TITLE XIX) PROGRAM REMITTANCE STATEMENT

ETIN: PRACTITIONER PROV ID: 00112233/11234567890 REMITTANCE NO: 070806000006

LN. NO	OFFICE ACCOUNT NUMBER	CLIENT NAME	CLIENT ID NUMBER	TCN	DATE OF SERVICE	PROC. CODE	UNITS	CHARGED	PAID	STATUS	ERRORS
01	CP112346	DAVIS	UU44444R	07206-000033667-0-0	07/11/07	59025	1.000	14.30	14.30	PAID	
02	CP112345	DAVIS	UU44444R	07206-000033667-0-0	07/12/07	59025	1.000	14.30	14.30	PAID	
01	CP113433	CRUZ	LL11111B	07206-000045667-0-0	07/14/07	57511	1.000	52.80	52.80	PAID	
01	CP445677	JONES	YY33333S	07206-000056767-0-0	07/15/07	11975	1.000	66.00	66.00	PAID	
01	CP113487	WAGER	ZZ98765R	07206-000067767-0-0	06/05/07	59030	1.000	17.60	17.60-	ADJT	ORIGINAL CLAIM PAID 06/24/07
01	CP744495	PARKER	VZ45678P	07206-000088767-0-0	06/05/07	56605	1.000	14.30	14.00	ADJT	

* = PREVIOUSLY PENDED CLAIM ** = NEW PEND

TOTAL AMOUNT ORIGINAL CLAIMS	PAID	147.40	NUMBER OF CLAIMS	4
NET AMOUNT ADJUSTMENTS	PAID	3.60-	NUMBER OF CLAIMS	1
NET AMOUNT VOIDS	PAID	0.00	NUMBER OF CLAIMS	0
NET AMOUNT VOIDS - ADJUSTS		3.60-	NUMBER OF CLAIMS	1

TO: JAMES STRONG 100 BROADWAY ANYTOWN, NEW YORK 11111



PAGE DATE CYCLE 04 08/06/2007 1563

TO: JAMES STRONG 100 BROADWAY ANYTOWN, NEW YORK 11111

MEDICAL ASSISTANCE (TITLE XIX) PROGRAM REMITTANCE STATEMENT

ETIN: PRACTITIONER PROV ID: 00112233/11234567890 REMITTANCE NO: 070806000006

LN. NO	OFFICE ACCOUNT NUMBER	CLIENT NAME	CLIENT ID NUMBER	TCN	DATE OF SERVICE	PROC. CODE	UNITS	CHARGED	PAID	STATUS	ERRORS
01	CP8765432	CRUZ	LL11111B	07206-000033467-0-0	07/13/07	57454	1.000	69.30	0.00	**PEND	00162
02	CP4555557	CRUZ	LL11111B	07206-000033468-0-0	07/14/07	11975	1.000	71.04	0.00	**PEND	00162
01	CP8876543	TAYLOR	GG43210D	07206-000035665-0-0	07/14/07	56605	1.000	14.30	0.00	**PEND	00142
01	CP0009765	ESPOSITO	FF98765C	07206-000033660-0-0	07/12/07	56605	1.000	14.30	0.00	**PEND	00131

* = PREVIOUSLY PENDED CLAIM ** = NEW PEND

TOTAL AMOUNT ORIGINAL CLAIMS	PEND	168.94	NUMBER OF CLAIMS	4
NET AMOUNT ADJUSTMENTS	PEND	0.00	NUMBER OF CLAIMS	0
NET AMOUNT VOIDS	PEND	0.00	NUMBER OF CLAIMS	0
NET AMOUNT VOIDS – ADJUSTS		0.00	NUMBER OF CLAIMS	0
REMITTANCE TOTALS – PRACTITIONER				
VOIDS – ADJUSTS		3.60-	NUMBER OF CLAIMS	1
TOTAL PENDS		168.94	NUMBER OF CLAIMS	4
TOTAL PAID		147.40	NUMBER OF CLAIMS	4
TOTAL DENIED		162.20	NUMBER OF CLAIMS	4
NET TOTAL PAID		143.80	NUMBER OF CLAIMS	5
MEMBER ID: 00112233				
VOIDS – ADJUSTS		3.60-	NUMBER OF CLAIMS	1
TOTAL PENDS		168.94	NUMBER OF CLAIMS	4
TOTAL PAID		147.40	NUMBER OF CLAIMS	4
TOTAL DENIED		162.20	NUMBER OF CLAIMS	4
NET TOTAL PAID		143.80	NUMBER OF CLAIMS	5

Midwife 150002 Billing Guidelines



TO: JAMES STRONG 100 BROADWAY ANYTOWN, NEW YORK 11111

PAGE: DATE: CYCLE: 05 08/06/07 1563

ETIN: PRACTITIONER GRAND TOTALS PROV ID: 00112233/11234567890 REMITTANCE NO: 070806000006

REMITTANCE TOTALS - GRAND TOTALS

VOIDS – ADJUSTS	3.60-	NUMBER OF CLAIMS	1
TOTAL PENDS	168.94	NUMBER OF CLAIMS	4
TOTAL PAID	147.40	NUMBER OF CLAIMS	4
TOTAL DENY	162.20	NUMBER OF CLAIMS	4
NET TOTAL PAID	143.80	NUMBER OF CLAIMS	5

General Information on the Claim Detail Pages

UPPER LEFT CORNER

Provider's name and address

UPPER RIGHT CORNER

Remittance page number

Date on which the remittance advice was issued

Cycle number. The cycle number should be used when calling the eMedNY Call Center with questions about specific processed claims or payments.

ETIN (not applicable)

Provider Service Classification: **PRACTITIONER**

PROV ID: This field will contain the Medicaid Provider ID and the NPI

Remittance number

Explanation of the Claim Detail Columns

LN. NO. (LINE NUMBER)

This column indicates the line number of each claim as it appears on the claim form.

OFFICE ACCOUNT NUMBER

If a Patient/Office Account Number was entered in the claim form, that number (up to 20 characters) will appear under this column.

CLIENT NAME

This column indicates the last name of the patient. If an invalid Medicaid Client ID was entered in the claim form, the ID will be listed as it was submitted but no name will appear under this column.

CLIENT ID NUMBER

The patient's Medicaid ID number appears under this column.

TCN

The TCN is a unique identifier assigned to each document (claim form) that is processed. If multiple claim lines are submitted on the same claim form, all the lines are assigned the same TCN.

DATE OF SERVICE

This column lists the service date as entered in the claim form.

PROCEDURE CODE

The five-digit procedure code that was entered in the claim form appears under this column.

<u>UNITS</u>

The total number of units of service for the specific claim appears under this column. The units are indicated with three (3) decimal positions. Since Midwives must only report whole units of service, the decimal positions will always be 000. For example: 3 units will be indicated as 3.000

CHARGED

This column lists either the amount the provider charged for the claim or the Medicare Approved amount if applicable.

PAID

If the claim is approved, the amount paid appears under this column. If the claim has a pend or deny status, the amount paid will be zero (0.00).

STATUS

This column indicates the status (DENY, PAID/ADJT/VOID, PEND) of the claim line.

Denied Claims

Claims for which payment is denied will be identified by the **DENY** status. A claim may be denied for the following general reasons:

- The service rendered is not covered by the New York State Medicaid Program.
- The claim is a duplicate of a prior paid claim.
- The required Prior Approval has not been obtained.
- Information entered in the claim form is invalid or logically inconsistent.

Approved Claims

Approved claims will be identified by the statuses **PAID**, **ADJT** (adjustment), or **VOID**.

Paid Claims

The status PAID refers to original claims that have been approved.

Adjustments

The status ADJT refers to a claim submitted in replacement of a paid claim with the purpose of changing one or more fields. An adjustment has two components: the credit transaction (previously paid claim) and the debit transaction (adjusted claim).

Voids

The status VOID refers to a claim submitted with the purpose of canceling a previously paid claim. A void lists the credit transaction (previously paid claim) only.

Pending Claims

Claims that require further review or recycling will be identified by the **PEND** status. The following are examples of circumstances that commonly cause claims to be pended:

- New York State Medical Review required.
- Procedure requires manual pricing.
- No match found in the Medicaid files for certain information submitted on the claim, for example: Client ID, Prior Approval, Service Authorization. These claims are recycled for a period of time during which the Medicaid files may be updated to match the information on the claim.

After manual review is completed, a match is found in the Medicaid files or the recycling time expires, pended claims may be approved for payment or denied.

A new pend is signified by two asterisks (**). A previously pended claim is signified by one asterisk (*).

ERRORS

For claims with a DENY or PEND status, this column indicates the NYS Medicaid edit (error) numeric code(s) that caused the claim to deny or pend. Some edit codes may also be indicated for a PAID claim. These are "approved" edits, which identify certain "errors" found in the claim, which do not prevent the claim from being approved. Up to twenty-five (25) edit codes, including approved edits, may be listed for each claim. Edit code definitions will be listed on the last page(s) of the remittance advice.

Subtotals/Totals

Subtotals of dollar amounts and number of claims are provided as follows:

Subtotals by claim **status** appear at the end of the claim listing for each status. The subtotals are broken down by:

- Original claims
- Adjustments
- Voids
- Adjustments/voids combined

Subtotals by **provider type** are provided at the end of the claim detail listing. These subtotals are broken down by:

- Adjustments/voids (combined)
- Pends
- Paid
- Denied
- Net total paid (sum of approved adjustments/voids and paid original claims)

Totals by **member ID** are provided next to the subtotals for provider type. For individual practitioners these totals are exactly the same as the subtotals by provider type. For practitioner groups, this subtotal category refers to the specific member of the group who provided the services. These subtotals are broken down by:

- Adjustments/voids (combined)
- Pends
- Paid
- Deny
- Net total paid (sum of approved adjustments/voids and paid original claims)

Grand Totals for the entire provider remittance advice appear on a separate page following the page containing the **totals** by **provider type and member ID**. The grand total is broken down by:

- Adjustments/voids (combined)
- Pends
- Paid
- Deny
- Net total paid (entire remittance)

Section Four

This section has two subsections:

- Financial Transactions
- Accounts Receivable

Financial Transactions

The Financial Transactions subsection lists all the recoupments that were applied to the provider during the specific cycle. If there is no recoupment activity, this subsection is not produced.



PAGE 07 DATE 08/06/07 CYCLE 1563

ETIN: FINANCIAL TRANSACTIONS PROV ID: 00112233/11234567890 REMITTANCE NO: 070806000006

 FCN
 FINANCIAL REASON CODE
 FISCAL TRANS TYPE
 DATE
 AMOUNT

 200705060236547
 XXX
 RECOUPMENT REASON DESCRIPTION 05 09 07 \$\$.\$\$

NET FINANCIAL TRANSACTION AMOUNT

\$\$\$.\$\$

NUMBER OF FINANCIAL TRANSACTIONS XXX

Explanation of the Financial Transactions Columns

FCN (Financial Control Number)

This is a unique identifier assigned to each financial transaction.

FINANCIAL REASON CODE

This code is for DOH/CSC use only; it has no relevance to providers. It identifies the reason for the recoupment.

FISCAL TRANSACTION TYPE

This is the description of the Financial Reason Code. For example: Third Party Recovery.

DATE

The date on which the recoupment was applied. Since all the recoupments listed on this page pertain to the current cycle, all the recoupments will have the same date.

AMOUNT

The dollar amount corresponding to the particular fiscal transaction. This amount is deducted from the provider's total payment for the cycle.

Totals

The total dollar amount of the financial transactions (**Net Financial Transaction Amount**) and the total number of transactions (**Number of Financial Transactions**) appear below the last line of the transaction detail list.

The Net Financial Transaction Amount added to the Claim Detail-Grand Total must equal the Medicaid Check or EFT amounts.

Accounts Receivable

This subsection displays the original amount of each of the outstanding Financial Transactions and their current balance after the cycle recoupments were applied. If there are no outstanding negative balances, this section is not produced.

TO: JAMES STRONG 100 BROADWAY ANYTOWN, NEW YORK 11111 MEDICAL ASSISTANCE (TITLE XIX) PROGRAM REMITTANCE STATEMENT

PAGE 08 DATE 08/06/07 CYCLE 1563

ETIN: ACCOUNTS RECEIVABLE PROV ID: 00112233/11234567890 REMITTANCE NO: 070806000006

REASON CODE DESCRIPTION

ORIG BAL \$XXX.XX-\$XXX.XX- CURR BAL \$XXX.XX-\$XXX.XX- RECOUP %/AMT 999 999

TOTAL AMOUNT DUE THE STATE \$XXX.XX

Explanation of the Accounts Receivable Columns

If a provider has negative balances of different types or negative balances created at different times, each negative balance will be listed in a different line.

REASON CODE DESCRIPTION

This is the description of the Financial Reason Code. For example: Third Party Recovery.

ORIGINAL BALANCE

The original amount (or starting balance) for any particular financial reason.

CURRENT BALANCE

The current amount owed to Medicaid (after the cycle recoupments, if any, were applied). This balance may be equal to or less than the original balance.

RECOUPMENT % AMOUNT

The deduction (recoupment) scheduled for each cycle.

Total Amount Due the State

This amount is the sum of all the **Current Balances** listed above.

Section Five – Edit Descriptions

The last section of the Remittance Advice features the description of each of the edit codes (including approved codes) failed by the claims listed in Section Three.



PAGE 06 DATE 08/06/07 CYCLE 1563

ETIN:
PRACTITIONER
EDIT DESCRIPTIONS
PROV ID: 00112233/11234567890
REMITTANCE NO: 070806000006

THE FOLLOWING IS A DESCRIPTION OF THE EDIT REASON CODES THAT APPEAR ON THE CLAIMS FOR THIS REMITTANCE:

00131 PROVIDER NOT APPROVED FOR SERVICE
00142 SERVICE CODE NOT EQUAL TO PA
00162 RECIPIENT INELIGIBLE ON DATE OF SERVICE
00244 PA NOT ON OR REMOVED FROM FILE

TO: JAMES STRONG

ANYTOWN, NEW YORK 11111

Appendix A – Code Sets

Place of Service

Code	Description
03	School
04	Homeless shelter
05	Indian health service free-standing facility
06	Indian health service provider-based facility
07	Tribal 638 free-standing facility
08	Tribal 638 provider-based facility
11	Doctor's office
12	Home
13	Assisted living facility
14	Group home
15	Mobile unit
20	Urgent care facility
21	Inpatient hospital
22	Outpatient hospital
23	Emergency room-hospital
24	Ambulatory surgical center
24	Birthing center
25	Military treatment facility
31	Skilled nursing facility
32	Nursing facility
33	Custodial care facility
34	Hospice
41	Ambulance-land
42	Ambulance-air or water
49	Independent clinic
50	Federally qualified health center
51	Inpatient psychiatric facility
52	Psychiatric facility partial hospitalization
53	Community mental health center
54	Intermediate care facility/mentally retarded
55	Residential substance abuse treatment facility
56	Psychiatric residential treatment center
57	Non-residential substance abuse treatment facility
58	Mass immunization center
59	Comprehensive inpatient rehabilitation facility
60	Comprehensive outpatient rehabilitation facility
65	End stage renal disease treatment facility
71	State or local public health clinic
72	Rural health clinic
81	Independent laboratory
99	Other unlisted facility

United States Standard Postal Abbreviations

State	Abbrev.	State	Abbrev.
Alabama	AL	Missouri	MO
Alaska	AK	Montana	MT
Arizona	AZ	Nebraska	NE
Arkansas	AR	Nevada	NV
California	CA	New Hampshire	NH
Colorado	CO	New Jersey	NJ
Connecticut	CT	New Mexico	NM
Delaware	DE	North Carolina	NC
District of Columbia	DC	North Dakota	ND
Florida	FL	Ohio	OH
Georgia	GA	Oklahoma	OK
Hawaii	HI	Oregon	OR
Idaho	ID	Pennsylvania	PA
Illinois	IL	Rhode Island	RI
Indiana	IN	South Carolina	SC
Iowa	IA	South Dakota	SD
Kansas	KS	Tennessee	TN
Kentucky	KY	Texas	TX
Louisiana	LA	Utah	UT
Maine	ME	Vermont	VT
Maryland	MD	Virginia	VA
Massachusetts	MA	Washington	WA
Michigan	MI	West Virginia	WV
Minnesota	MN	Wisconsin	WI
Mississippi	MS	Wyoming	WY

American Territories	Abbrev.
American Samoa	AS
Canal Zone	CZ
Guam	GU
Puerto Rico	PR
Trust Territories	TT
Virgin Islands	VI

Note: Required only when reporting out-of-state license numbers.

Appendix B – Sterilization Consent Form – DSS-3134

A Sterilization Consent Form, DSS-3134, must be completed for each sterilization procedure. **No other form can be used in place of the DSS-3134.** A supply of these forms, available in English and in Spanish [DSS-3134(S)], can be obtained from the New York State Department of Health's website by clicking on the link to the web page below:

Local Districts Social Service Forms

Claims for sterilization procedures **must be submitted on paper**, and a copy of the completed and signed **Sterilization Consent Form**, DSS-3134 [or DSS-3134(S)] must be attached to the claim.

When completing the DSS-3134, please follow the guidelines below:

- Be certain that the form is completed so it can be read easily. An illegible or altered form is unacceptable (will cause a paper claim to deny). Also, the persons completing the form should check to see that all five copies are legible.
- Each required field or blank must be completed in order to ensure payment.
- If a woman is not currently Medicaid eligible at the time she signs the DSS-3134 [or 3134(S)] form but becomes eligible prior to the procedure and if she is 21 years of age when the form was signed, the 30 day waiting period starts from the date the DSS form was signed regardless of the date the woman becomes Medicaid eligible.

A sample Sterilization Consent Form and step-by-step instructions follow on the next pages.

Midwife Billing Guidelines: Appendix B

	DATIENT NO.		lount no.
DSS-3134 (Rev.5/82)	PATIENT NAME	1.	CHART NO. RECIPIENT ID NO.
STERILIZATION CONSENT FORM	HOSPITAL/CLINIC		
			L NOT RESULT IN THE WITHDRAWAL OR
	O STERILIZATION ■	D BY PROGRAM	IS DR PROJECTS RECEIVING FEDERAL FUNDS. ■ STATEMENT OF PERSON OBTAINING CONSENT ■
	eceived information about	t sterilization	Before 13. signed the
		sterilized is de not to be n will not af- e any help or s A.F.D.C. or e eligible. T BE CON- VE DECIDED	name of individual consent form, I explained to him/her the nature of the sterilization operation 14. a final and irreversible procedure and the discomforts, risks and benefits associated with it. I counseled the individual to be sterilized that alternative methods of birth control are available which are temporary. I explained that sterilization is different because it is permanent. I informed the individual to be sterilized that his/her consent can be withdrawn at any time and that he/she will not lose any health services o any benefits provided by Federal funds.
I was told about those tem are available and could be p bear or father a child in the natives and chosen to be steriliz I understand that I will be	rovided to me which will future. I have rejected red.	allow me to these alter-	To the best of my knowledge and belief the individual to be sterilized is a least 21 years old and appears mentally competent. He/She knowingly and voluntarily requested to be sterilized and appears to understand the nature and consequence of the pro- cedure. 15.
a3.	The discomforts, risks	and benefits	Signature of person obtaining consent Date
associated with the operation questions have been answered	to my satisfaction.	•	16. Facility
I understand that the opera thirty days after I sign this form	tion will not be done u		<u>16.</u> Address
mind at any time and that	my decision at any tim	e not to be	■ PHYSICIAN'S STATEMENT ■
sterilized will not result in to medical services provided by fer	derally funded programs.	denetits or	Shortly before I performed a sterilization operation upon
I am at least 21 years of ac Month Day Year		<u>4.</u> .	on18
I,5. of my own free will to be sterilize	, he ed by 6.	ereby consent	sterilization operation 19. , The fact that specify type of operation
by a method called 180 days from the date of my signal and the operation to: Representatives of the Departm Employees of programs or but only for determining if Feder I have received a copy of this for	of this form and other me ent of Health, Education, a projects funded by the al laws were observed.	edical records	it is intended to be a final and irreversible procedure and the discomforts, risks and benefits associated with it. I counseled the individual to be sterilized that alternative methods of birth control are available which are temporary. I explained that sterilization is different because it is permanent. I informed the individual to be sterilized that his/her consent can be withdrawn at any time and that he/she will not lose any health services or benefits provided by Federal funds. To the best of my knowledge and belief the individual to be sterilized is a least 21 years old and appears mentally competent. He/She knowingly and voluntarily requested to be sterilized and appeared to understand the
8.	Date: 9.		nature and consequences of the pro- cedure.
If an interpreter is provided t I have translated the infon the individual to be sterilized by I have also read him/her the cor explained its contents to him/h belief he/she understood this ex	Dease check) □₃ Blank (not of Hispan □₃ Hispanic □₅ White (not of Hispan R'S STATEMENT ■ o assist the individual to be nation and advice present the person obtaining this consent form in 11. er. To the best of my kr	ion, but it is ic origin) ic origin) sterilized: ited orally to onsent. language and	(Instructions for use of alternative final paragraphs: Use the first paragraph below except in the case of premature delivery or emergency abdomina surgery where the sterilization is performed less than 30 days after the date of the individual's signature on the consent form. In those cases, the second paragraph below must be used. Cross out the paragraph which is not used.) (1) At least thirty days have passed between the date of the individual's signature on this consent form and the date the sterilization was performed. (2) This sterilization was performed less than 30 days but more than 72 hours after the date of the individual's signature on this consent form because of the following circumstances (check applicable box and fill in information requested): □ 1 Premature delivery 20. 22. Individual's expected date of delivery: □ 2 Emergency abdominal surgery: □ 23. (describe circumstances): □ 24.
12. Interpreter	Date		
WITNESS CERTIFICATION	tify that on27.	, 19 I was pre	Pate 25. RFORMED IN NEW YORK CITY esent while the counselor read and sign the consent form in his/her own handwriting.
SIGNATURE OF WITNESS		Iπ	TITLE DATE
X 29.		"	30. DATE 31.
REAFFIRMATION (to be signe	ed by the patient on admiss	sion for Sterilizatio	
I certify that I have carefully co	onsidered all the informatio	n, advice and exp	planations given to me at the time I originally signed the consent form. e original consent form, and I hereby affirm that decision. SIGNATURE OF WITNESS DATE
X 32.		33.	X 34. 35.

DISTRIBUTION: 1 - Medical Record File 2 - Hospital Claim 3 - Surgeon Claim 4 - Anesthesiologist Claim 5 - Patient

Field-by-Field Instructions for Completing the Sterilization Consent Form – DSS-3134 and 3134(S)

Patient Identification

Field 1

Enter the patient's name, Medicaid ID number, and chart number; name of hospital or clinic is optional.

Consent To Sterilization

Field 2

Enter the name of the individual or clinic obtaining consent. If the sterilization is to be performed in New York City, the physician who performs the sterilization (24) cannot obtain the consent.

Field 3

Enter the name of sterilization procedure to be performed.

Field 4

Enter the patient's date of birth. Check to see that the patient is at least 21 years old. If the patient is not 21 on the date consent is given (9), Medicaid will not pay for the sterilization.

Field 5

Enter the patient's name.

Field 6

Enter the name of doctor who will probably perform the sterilization. It is understood that this might not be the doctor who eventually performs the sterilization (24).

Field 7

Enter the name of sterilization procedure.

Field 8

The patient must sign the form.

Field 9

Enter the date of patient's signature. This is the date on which the consent was obtained. The sterilization procedure must be performed no less than 30 days nor more than 180 days from this date, except in instances of premature delivery (20, 21), or emergency abdominal surgery (22, 23) when at least 72 hours (three days) must have elapsed.

Field 10

Completion of the race and ethnicity designation is optional.

Interpreter's Statement

<u>Field 11</u>

If the person to be sterilized does not understand the language of the consent form, the services of an interpreter will be required. Enter the language employed.

Field 12

The interpreter must sign and date the form.

Statement of Person Obtaining Consent

Field 13

Enter the patient's name.

Field 14

Enter the name of the sterilization operation.

Field 15

The person who obtained consent from the patient must sign and date the form. If the sterilization is to be performed in New York City, this person cannot be the operating physician (24).

<u>Field 16</u>

Enter the name and address of the facility with which the person who obtained the consent is associated. This may be a clinic, hospital, Midwife's, or physician's office.

Physician's Statement

The physician should complete and date this form after the sterilization procedure is performed.

Field 17

Enter the patient's name.

Field 18

Enter the date the sterilization procedure was performed.

Field 19

Enter the name of the sterilization procedure.

Instructions for Use of Alternative Final Paragraphs

If the sterilization was performed at least 30 days from the date of consent (9), then cross out the second paragraph and sign (24) and date (25) the consent form.

If less than 30 days but more than 72 hours has elapsed from the date of consent as a consequence of either premature delivery or emergency abdominal surgery, proceed as follows:

Field 20

If the sterilization was scheduled to be performed in conjunction with delivery but the delivery was premature, occurring within the 30-day waiting period, check box one and (21) enter the expected date of delivery.

Field 21

If the patient was scheduled to be sterilized but within the 30-day waiting period required emergency abdominal surgery and the sterilization was performed at that time, then check box two and (23) describe the circumstances.

Field 24

The physician who performed the sterilization must sign and date the form.

Field 25

The date of the physician's signature should indicate that the physician's statement was signed after the procedure was performed, that is, on the day of or a day subsequent to the sterilization.

For Sterilizations Performed In New York City

New York City local law requires the presence of a witness chosen by the patient when the patient consents to sterilization. In addition, upon admission for sterilization, in New York City, the patient is required to review his/her decision to be sterilized and to reaffirm that decision in writing.

Witness Certification

<u>Field 26</u>

Enter the name of the witness to the consent to sterilization.

Field 27

Enter the date the witness observed the consent to sterilization. This date will be the same date of consent to sterilization (9).

Field 28

Enter the patient's name.

Field 29

The witness must sign the form.

Field 30

Enter the title, if any, of the witness.

Field 31

Enter the date of witness's signature.

Reaffirmation

Field 32

The patient must sign the form.

Field 33

Enter the date of the patient's signature. This date should be shortly prior to or same as date of sterilization in field 18.

Field 34

The witness must sign the form for reaffirmation. This witness need not be the same person whose signature appears in field 29.

Field 35

Enter the date of witness's signature.