NEW YORK STATE MEDICAID PROGRAM

PHYSICIAN

150002 BILLING GUIDELINES

TABLE OF CONTENTS

Section I – Purpose Statement	3
Section II – Claims Submission	4
Electronic Claims	
Paper Claims	
eMedNY-150002 Claim Form	
Billing Instructions for Physician Services	
Section III – Remittance Advice	45
Electronic Remittance Advice	45
Paper Remittance Advice	46
Appendix A – Code Sets	69
Appendix B – Sterilization Consent Form – DSS-3134	73
Appendix C – Acknowledgment of Receipt of Hysterectomy Information Form – DSS-3113	79

Section I – Purpose Statement

The purpose of this document is to assist the provider community in understanding and complying with the New York State Medicaid (NYS Medicaid) requirements and expectations for:

- Billing and submitting claims.
- Interpreting and using the information returned in the Medicaid Remittance Advice.

This document is customized for Physicians and should be used by the provider as an instructional as well as a reference tool.

Section II - Claims Submission

Physicians can submit their claims to NYS Medicaid in electronic or paper formats.

Providers are required to submit an Electronic/Paper Transmitter Identification Number (ETIN) Application and a Certification Statement before submitting claims to NYS Medicaid. Certification Statements remain in effect and apply to all claims until superseded by another properly executed Certification Statement. You will be asked to update your Certification Statement on an annual basis. You will be provided with renewal information when your Certification Statement is near expiration.

Pre-requirements for the Submission of Claims

Before submitting claims to NYS Medicaid, all providers need the following:

- An ETIN
- A Certification Statement

ETIN

This is a submitter identifier issued by the eMedNY Contractor. All providers are required to have an active ETIN on file with the eMedNY Contractor prior to the submission of claims. ETINs may be issued to an individual provider or provider group (if they are direct billers) and to service bureaus or clearinghouses.

The ETIN application is available at www.emedny.org by clicking on the link to the web page below:

Provider Enrollment Forms

Certification Statement

All providers, either direct billers or those who bill through a service bureau or clearinghouse, must file a notarized Certification Statement with NYS Medicaid for each ETIN used for billing.

The Certification Statement is good for one year, after which it needs to be renewed for electronic billing continuity under a specific ETIN. Failure to renew the Certification Statement for a specific ETIN will result in claim rejection.

The Certification Statement is available on the third page of the ETIN application at www.emedny.org or can be accessed by clicking on the link above.

Electronic Claims

Pursuant to the Health Insurance Portability and Accountability Act (HIPAA), Public Law 104-191, which was signed into law August 12, 1996, the NYS Medicaid Program adopted the HIPAA-compliant transactions as the sole acceptable format for electronic claim submission, effective November 2003.

Physicians who choose to submit their Medicaid claims electronically are required to use the HIPAA 837 Professional (837P) transaction. In addition to this document, direct billers may also refer to the sources listed below to comply with the NYS Medicaid requirements.

- HIPAA 837P Implementation Guide (IG) explains the proper use of the 837P standards and program specifications. This document is available at www.wpc-edi.com/hipaa.
- NYS Medicaid 837P Companion Guide (CG) is a subset of the IG, which provides specific instructions on the NYS Medicaid requirements for the 837P transaction. This document is available at www.emedny.org by clicking on the link to the web page below.
- NYS Medicaid Technical Supplementary Companion Guide provides technical
 information needed to successfully transmit and receive electronic data. Some of
 the topics put forth in this CG are testing requirements, error report information,
 and communication specifications. This document is available at www.emedny.org
 by clicking on the link to the web page below.

eMedNY Companion Guide and Sample Files

Pre-requirements for the Submission of Electronic Claims

In addition to an ETIN and a Certification Statement, providers need the following before submitting electronic claims to NYS Medicaid:

- A User ID and Password
- A Trading Partner Agreement
- Testing

User ID and Password

Electronic submitters need a user ID and password to access the NYS Medicaid eMedNY system through one of the communication methods available. The user ID and password are issued to the submitter at the time of enrollment in one of the communication methods. The method used to apply for a user ID varies depending on the communication method chosen by the provider. For example: An ePACES user ID is assigned systematically via email while an FTP user ID is assigned after the submission of a Security Packet B.

Trading Partner Agreement

This document addresses certain requirements applicable to the electronic exchange of information and data associated with health care transactions. The NYS Medicaid Trading Partner Agreement is available at www.emedny.org or by clicking on the link to the web page below:

Provider Enrollment Forms

Testing

Direct billers (either individual providers or service bureaus/clearinghouses that bill for multiple providers) are encouraged to submit production tests to CSC before they start submitting Medicaid claims for the first time after enrollment or any time they update their systems or start using a new system. This testing will assist providers in identifying errors in their system and allow for corrections before they submit actual claims.

Information and instructions regarding testing are available at www.emedny.org or by clicking on the link to the web page below:

eMedNY Companion Guides and Sample Files

Communication Methods

The following communication methods are available for submission of electronic claims to NYS Medicaid:

- ePACES
- eMedNY eXchange
- FTP
- CPU to CPU
- eMedNY Gateway
- Simple Object Access Protocol (SOAP)

ePACES

NYS Medicaid provides a HIPAA-compliant web-based application that is customized for specific transactions, including the 837P. ePACES, which is provided free of charge, is ideal for providers with small-to-medium claim volume.

The requirements for using ePACES include:

- An ETIN and Certification Statement should be obtained prior to enrollment
- Internet Explorer 4.01 and above or Netscape 4.7 and above
- Internet browser that supports 128-bit encryption and cookies
- Minimum connection speed of 56K
- An accessible email address

Physician 150002 Billing Guidelines

The following transactions can be submitted via ePACES:

- 270/271 Eligibility Benefit Inquiry and Response
- 276/277 Claim Status Request and Response
- 278 Prior Approval/Prior Authorization/Service Authorization Request and Response
- 837 Dental, Professional and Institutional Claims

ePACES also features the **real time claim submission** functionality under the 837 Professional transaction, which allows immediate adjudication of the claim. When this functionality is used, a claim adjudication status response is sent to the submitter shortly after submission.

To take advantage of ePACES, providers need to follow an enrollment process. Additional enrollment information is available at www.emedny.org by clicking on the link to the web page below:

Self Help

eMedNY eXchange

eMedNY eXchange is a method in which claims can be submitted and works similarly to typical electronic mail (email). Users are assigned an inbox in the system and are able to send and receive transaction files. The files are attached to the request and sent to eMedNY for processing. The responses are delivered back to the user's inbox where they can be detached and saved locally. For security reasons, the eMedNY eXchange is accessible only through the eMedNY website www.emedny.org.

Access to the eMedNY eXchange is obtained through an enrollment process. To enroll in eXchange, you must first complete enrollment in ePACES and at least one login attempt must be successful.

FTP

File Transfer Protocol (FTP) is the standard process for batch authorization transmissions. FTP allows users to transfer files from their computer to another computer. FTP is strictly a dial-up connection.

FTP access is obtained through an enrollment process. To obtain a user name and password, you must complete and return a Security Packet B. The Security Packet B can be found at www.emedny.org by clicking on the link to the web page below:

Provider Enrollment Forms

CPU to CPU

This method consists of a direct connection established between the submitter and the processor and it is most suitable for high volume submitters. For additional information regarding this access method, contact the eMedNY Call Center at 800-343-9000.

eMedNY Gateway

The eMedNY Gateway or Bulletin Board System (BBS) is a dial-up access method that is only available to existing users. CSC encourages new trading partners to adopt a different access method for submissions to NYS Medicaid. (For example: FTP, eMedNY eXchange, SOAP, etc.)

Simple Object Access Protocol (SOAP)

The Simple Object Access Protocol (SOAP) communication method allows trading partners to submit files via the internet under a Service Oriented Architecture (SOA). It is most suitable for users who prefer to develop an automated, systemic approach to file submission.

Access to eMedNY via Simple Object Access Protocol must be obtained through an enrollment process that results in the creation of an eMedNY SOAP Certificate and a SOAP Administrator. Minimum requirements for enrollment include:

- An ETIN and Certification Statement for the enrollee's Provider ID obtained prior to SOAP enrollment
- The enrollee must be a Primary ePACES Administrator or
- The enrollee must have existing FTP access to eMedNY

Additional information about 'Getting Started with SOAP' is available on emedny.org by clicking on the link to the web page below:

eMedNY Companion Guides and Sample Files

Notes:

- For additional information regarding the Simple Object Access Protocol, please send an e-mail to NYHIPAADESK3@csc.com.
- For questions regarding ePACES, eXchange, FTP, CPU to CPU or eMedNY Gateway connections, call the eMedNY Call Center at 800-343-9000.

Paper Claims

Physicians who choose to submit their claims on paper forms must use the New York State eMedNY-150002 claim form. To view the eMedNY-150002 claim form, please click on the link provided below. The displayed claim form is a sample and the information it contains is for illustration purposes only.

Physician - Sample Claim

An ETIN and a Certification Statement are required to submit paper claims. Providers who have a valid ETIN for the submission of electronic claims do not need an additional ETIN for paper submissions. The ETIN and associated certification qualifies the provider to submit claims in both electronic and paper formats.

General Instructions for Completing Paper Claims

Since the information entered on the claim form is captured via an automated data collection process (imaging), it is imperative that it be legible and placed appropriately in the required fields. The following guidelines will help ensure the accuracy of the imaging output.

- All information should be typed or printed.
- Alpha characters (letters) should be capitalized.
- Numbers should be written as close to the example below as possible:

1 2 3 4 5 6 7 8 9 0

Circles (the letter O, the number 0) must be closed.

Avoid unfinished characters. For example:

Written As	Intended As	Interpreted As
6. U 0	6.00	$6. \ \ 6 \ \ 0 \longrightarrow Zero interpreted as six$

 When typing or printing, stay within the box provided; ensure that no characters (letters or numbers) touch the claim form lines. For example:

Written As	Intended As	Interpreted As
2	2	7 — Two interpreted as seven
3	3	2 — Three interpreted as two

Characters should not touch each other. Example:

Written As	Intended As	Interpreted As	
2	23	illegible Entry cannot be interpreted proper	ly

- Do not write in between lines.
- Do not use arrows or quotation marks to duplicate information.
- Do not use the dollar sign (\$) to indicate dollar amounts; do not use commas to separate thousands. For example, three thousand should be entered as 3000, not as 3,000.
- For writing, it is best to use a felt tip pen with a fine point. Avoid ballpoint pens that skip; do not use pencils, highlighters, or markers. Only blue or black ink is acceptable.
- If entering information through a computer, ensure that all information is aligned properly, and that the printer ink is dark enough to provide clear legibility.
- Do not submit claim forms with corrections (i.e. information written over correction fluid or crossed out information). If mistakes are made, a new form should be used.
- Separate forms using perforations; do not cut the edges.
- Do not fold the claim forms.

- Do not use adhesive labels (for example for address); do not place stickers on the form.
- Do not write or use staples on the bar-code area.

The address for submitting claim forms is:

COMPUTER SCIENCES CORPORATION P.O. Box 4601 Rensselaer, NY 12144-4601

eMedNY-150002 Claim Form

To view the eMedNY-150002 claim form please click on the link provided below. The displayed claim form is a sample and the information it contains is for illustration purposes only.

Physician - Sample Claim

General Information About the eMedNY-150002 Claim Form

Shaded fields are not required to be completed **unless noted otherwise**. Therefore, shaded fields that are not required to be completed in any circumstance are not listed in the instructions that follow.

Billing Instructions for Physician Services

This subsection of the Billing Guidelines covers the specific NYS Medicaid billing requirements for Physicians. Although the instructions that follow are based on the eMedNY-150002 paper claim form, they are also intended as a guideline for electronic billers who should refer to these instructions for finding out what information they need to provide in their claims, what codes they need to use, etc.

It is important that providers adhere to the instructions outlined below. Claims that do not conform to the eMedNY requirements as described throughout this document may be rejected, pended, or denied.

Field by Field Instructions for the eMedNY-150002 Claim Form

Header Section: Fields 1 through 23B

The information entered in the Header Section of the claim form (fields 1 through 23B) must apply to all claim lines entered in the Encounter Section of the form.

The following two fields (unnumbered) should only be used to adjust or void a paid claim. Do not write in these fields when preparing an original claim form.

ADJUSTMENT/VOID CODE (Upper Right Corner of Form)

Leave this field blank when submitting an original claim or resubmission of a denied claim.

- If submitting an **adjustment** (replacement) to a previously paid claim, enter 'X' or the value **7** in the 'A' box.
- If submitting a void to a previously paid claim, enter 'X' or the value 8 in the 'V' box.

ORIGINAL CLAIM REFERENCE NUMBER (Upper Right Corner of the Form)

Leave this field blank when submitting an original claim or resubmission of a denied claim.

If submitting an adjustment or a void, enter the appropriate **Transaction Control Number (TCN)** in this field. A TCN is a 16-digit identifier that is assigned to each claim document or electronic record regardless of the number of individual claim lines (service date/procedure combinations) submitted in the document or record. For example, a document/record containing a single service date/procedure combination will be assigned a unique, single TCN; a document/record containing five service date/procedure combinations will be assigned a unique, single TCN, which will be shared by all the individual claim lines submitted under that document/record.

Adjustment

An adjustment may be submitted to accomplish any of the following purposes:

- To change information contained in one or more claims submitted on a previously paid TCN
- To cancel one or more claim lines submitted on a previously paid TCN (except if the TCN contained one single claim line or if all the claim lines contained in the TCN are to be voided)

Adjustment to Change Information

If an adjustment is submitted to correct information on one or more claim lines sharing the same TCN, follow the instructions below:

- The Provider ID number, the Group ID number, and the Patient's Medicaid ID number must not be adjusted.
- The adjustment must be submitted in a new claim form (copy of the original form is unacceptable).
- The adjustment must contain all claim lines originally submitted in the same document/record (all claim lines with the same TCN) and all applicable fields must be completed with the necessary changes.

The adjustment will cause the correction of the adjusted information in the TCN history records as well as the cancellation of the original TCN payment and the re-pricing of the TCN based on the adjusted information.

Example:

TCN 0904101234567890 is shared by three individual claim lines. This TCN was paid on February 10, 2009. After receiving payment, the provider determines that the service date of one of the claim line records is incorrect. An adjustment must be submitted to correct the records. Refer to Figures 1A and 1B for an illustration of this example.

Figure 1A: Original Claim Form														
MEDICAL ASSI	NLY TO BE	A CODE	V		ORIGINAL	CLAIM RE	FERENCE NUM	BER						
CLAIM FORM		TITLE XIX P		1 A	DJU ST/VOID	A V								
PATIENT AND INSURE		SCRIBER) INFORM	ATION	45.00	AID CLAIM OF BRTH	2A TOTAL FAMILY	ANNUAL	1 INSURE	D/S NANE/First name, middl	intial last nam	4)			
	IANE	SMITH				PAMET	MUUNE							
D 0	100000000000000000000000000000000000000	OIVIIII ACCRESS(Street, City, Street, 20) Ct	ode)	5 INSUR		SA. PATIENT'S		8. MEDICA	RENUNSER	- 1	6A. WEDICA/DINUNE	ER		
				Ϊ́	E PENALE	X	X				A B 1	2 3 4	5 C	
NOTSTAPLE				SB. PAT	IENT'S TELEPHONE NU	WEER	7. 14	SS. PRIVA	TE NEURANCE NUMBER		GROUP NO.	RECIPROC	TYNO	
E SE	S.C. PATIEN	TS BURLOYER, OCCURATION OR S	CHOOL	7. PATII) ENTS RELATIONSHIPT	OINBURED		8 INSURE	DIS EMPLOYER OR OCCUP	ATION				
N BA					BELF SPOURE	CHLD OT	HER							
BARCO DE AREA		EALTH NISURANCE COVERAGE - E nd Accress, and Policy or Private Insur		1000	CONDITION RELATED			11. INSUR	ED'S ACORESS (Street, City,	State, Zip Code	0			
E AR				EVP	ATIENT'S LOYMENT X	X CRIM	IM IM							
EA					AUTD X	X OTH								
	12					DATE	100	13.						
6	PATIENT	S OR AUTHORIZED SIGNATURE				MM DO	210/		E SIGNATURE					
14. DATE OF ONSET 15. F OF CONDITION	IRST CONSU	LTED 16, HAS PATIENT	B/BR HAD	16A EVERGE REATED	ICY I	17. DATE PAT RETURNT	ENT WAY	18 DATES	COMPLETING A OF DISABUTY	FROM	ING)	TO		
MM DD YY MM		YY YES	No	YES X		MM DO		TOTA	L PARTIAL	MM	DD Y	MM	DD YY	
19. NAME OF REPERRINGPHYSICA	NOROTHER	SOURCE		19A. ADDRESS	(OR SIGNATURE SHE'C	OVEY)	1	8. PROF CO	1 1 2 3		6 7 8 9	190. 0X 000		
20. NATIONAL DRUG CODE		20A. UN	T 208. QUANTIT	Y	00 an an		200. 004	ī	1.1.1210		0 1 1 1 0 1 0	timb to		
21. NAME OF FACULTY WHERE SER	VICES REND	RED (If other then home or office)		21A ADDRESS	OF FACULTY		ш	11.	22 WAS LABORA OUTSIDE YOU	DRY WORK R	FRECEWED 1	LAB CHARGES		
									OUTBIDE YOU	IR OFFICE				
4					.83				YES		NO			
22A BERVICE PROVIDER NAME				22B. PROF	00 220 IDENT	TROATIONNUI	VBER	1 1	220. STERILIZA ABORTION	TON CODE		22E STATUSO	DDE	
23. DIAGNOSS OR NATURE OF ILLN	ESS RELAT	DAGNOSS TO PROCEDURE!	NOOLUWN 24H BY F	REFERENCE TO	NUMBERS 1 2 3 ETC. O	DROX CODE	22F	Y		223 Y	N N	22H Y	V V N	
1,						13.5	POSS DISAS	7.770		EPBOT D/THP	YN	FAMILY PLANNING	YX	
3.							23A. F	RIOR APPRO	MAL NUMBER			238. PAYINT 80	URCE CODE	
- 900 c										11		1]	1	
DATE OF BERVICE	PLACE	PROCEDURE CO	MOD MOD 1	24F. 243. WOO WOO	DIAGNOSIS CODE	04 04	AYS R NTS	24.1	CHARGES	24K		24.		
W W D D Y Y						U	MT8							
0 1 2 9 0 9	1:1	9 9 2 0 5			7 8 6 . 2	131	1		3 0.0 0	1 1	111.1	1 1 1	1 1 . 1	
0 1 2 9 0 9	1 1	913101010		1 1	7 8 6 . 2	1 1	i		1115.010	1 1		1 1 1	11.1	
0 2 0 8 0 9	1 1	9 9 2 1 3		1 1	7 8 6 . 2	1.1	i i		3 0.0 0	1		1 1 1	11.1	
		1 1 1 1					-	7.7						
				1 1 1			-	1 1	1 131 • 31		1 1 1 1			
			In In	1 1	11.1	1112	1					1 1 1		
	-1	1111	LL	1 1	11.1	1.1	1	1 1		1-1	111.1	1 1 1	11.1	
1 1 FROU	e É	THROUGH	24N PROCOD	1 1	11.1	1.1	1	1.1	111.1	1.1	111.1	1 1 1	11.1	
HOSPITAL MM DD	1 77	MM DD YY	1 1 1	1	11.1	11	1	1	111.1	1-1	F F 1 - 1	1 1 1	11.1	
25. CERTIFICATION () CERTIFY THAT THE STATEMEN AND ARE MADE A PART HEREOR	NTS ON THE	REVERSE SIDE APPLY TO THIS S	ILL		25. ACCEPT ASSIGN	MENT	NO.		27. TOTAL CHARGE		28. AMOUNT PAID	20.6	ALANCE DUE	
James St		a			30. EMPLOYERIDEN SOCIAL SECURIT	(TROATION N. TYNULBER	12000		31. PHYSICIANS OR BU		, ADDRESS, ZIP CODE			
SIGNATURE OF PHYSICIAN OR SUP 254 PROVIDER DENTRICATION NU	RUER	9							James Stro 312 Main S					
	4 La								Anytown, N		ek 11111			
1 1 2 3 258. MEDICALD GROUP DENTIFICAT	4 5			CATOR		NY FEE HAS B	EBI FAID	_	TELEPHONE NUMBER ()		EXT.		
	1	III	0 0		EXOP CODE YE	:B		NO	DO NOT WRITEIN THE	smile .		(00	5) EMEDNY-150002	
02	10 (9	$\Pi \Pi \Pi \Pi$		A	B C	1 2 3	4 5						
3 33. OTHER REFERRING ORDERING! ID/LICENSE NUMBER	PROVIDER	34 PROF CO	35 CASE WA	NAGER D	1 1 1	1 1			9					

Figure 1B: Adjustment														
MEDICAL ASSIS					ONLY TO BE USED TO	A CODE V		ORIGINAL CLAIM R	EFERENCE NUMBER	2				
CLAIM FORM		E XIX PI	OCTOPOSTIC	M	ADJUST/VOID	7 V	2.10		1010 1010 1010 1010	5				
PATIENT AND INSURE	D (SUB SCRIBER		TION	2.04	PAID CLAIM TE OF BRTH	2A, TOTAL ANNU FAMILY INCOM	0 9 4 3 MBUR	0 4 1 0 1 2 0'8 NANE (First name, missis intial last in	3 4 5 6 7 8 9 0 ang)					
	JANE SMITH			0.	5.2.0.4.0.0.0	- FAMILTINGON	E							
8	A PATIENT'S ACCRESS (SIN	e, City Siese, Jip Cod	e .	5.1N		SA, PATIENT'S SEX MALE FEMA		RENUMBER	6A. MEDICA/D NUMBER					
			ALE FENALE	X X			A B 1 2 3 4 5 C	;						
1S1				SE. F	ATIENT'S TELEPHONE N.			ATE INSURANCE NUMBER	GROUP NO. RECIPROCITY NO.					
NOT STAPLE IN	SIC PATIENTS EMPLOYER, O	OCCUPATION OR SC	HOOL	7. PJ) TIENTS RELATIONSHIP T	TOINBURED	S. INBUR	EDS ENPLOYER OR OCCUPATION						
N BA					SELF SPOUSE	OHLD OTHER								
č	9. OTHER HEALTH INSURAN Fan Name and Address, and R	CE COVERAGE - Ente folioyor Private Insurar	r name of Policyho ca Number	ider, 10. V	AS CONDITION RELATED		11. (NSU)	ED'S ADDRESS (Street, City, State, Zp Cr	ide)					
BARCODE AREA				8	PATIENT'S X	X. ORIME VICTIM								
\$					AUTO X	X OTHER UABILITY								
	12					DATE	13							
	PATIENT'S OR AUTHORIS	ZED SIGNATURE				MM DD		8 SIGNATURE	1.1.4					
	RST CONSULTED 1	SICIAN OR 6. HAS PATIENT B BAME OR BIMLAR	MER HAD	16A EVERO REAT	eicr	17. DATE PATIENT N RETURN TO WO	AY 18 DATE	COMPLETING AND SIG	NING) TO					
MM DD YY MM	4 4	YES T	NO NO	YES	X X NO	MM DD	YY TOTA	L PARTIAL MM	DD YY MM DD	Lyv				
19. NAME OF REFERRINGPHYSICAN	IOR OTHER SOURCE			19A. ADDRE	BB (OR SIGNATURE SHF)	DALY)	198. PROF CO	1 1 2 3 4 5	190. DX 000E	1				
20. NATIONAL DRUG CODE		20A. UNIT	20B. QUANT	TY.		200	0. COST	11 11 2 3 14 3						
21. NAME OF FACULTY WHERE BERY	ICES BENDEREN (Markov Av	ae Anesa aratina)	$\Box \Box$	21A ADDRE	B OF SLOUTY	f f l		122 WAS LABORATORY WORK	PERFORNIED I LAB CHARGES					
An inches with reserving the serving								22 WAS LABORATORY WORK OUTSIDE YOUR OFFICE						
					0.000	Mark Mark Control		YEB	NO					
22A. SERVICE PROVIDER NAVIE				22B. PR	DF 00 220, IDENT	TIRCATION NUMBER	1 1 1	220. STERIUZATION ABORTION CODE	22E. STATUS CODE					
23 DIAGNOSSOR NATURE OF LUNE	SSS RELATE DIAGNOSIS TO	D PROCEDURE IN	COLUMN 24H EY	REFERENCE	D NUMBERS 1, 2 3 ETC.	OROXCODE	22F Y	N 229	Y N 22H Y	N N				
1.						100	POSSIBLE DISABILITY	Y X EPSOT OTHP	Y N " FAMILY Y PLANNING	X				
2.							23A. PRIOR APPRO	NAL NUMBER	238. PAYINT SOURCE COOK					
J							1	1 1 1 1 1	1 1	1				
DATE OF SERVICE	248. 240. PLACE PROCEDURI CO	E	40. 24E 100 1100	24F. 243. NOO NOO	24H DIAGNOSIS CODE	DAYS OR	24.1	CHARGES 24C	34.	143				
M M D D Y Y	~					OR UNITS								
0 1 2 9 0 9	1 1 9 9 1	2 0 5			7 8 6 . 2	11 1	1 1	310.010	TELVIE TELL	1 . 1				
0 1 2 9 0 9	1:1 9:3:	0 0 0		9 9	7 8 6 . 2	1.1		115.00	111-11-11	1 2 1				
0 2 1 0 0 9		2 1 3			7 8 6 . 2			3 0 0 0 0						
1 . 1 .	111 3131	2 1 1 3			7 0 0 , 2			310,010						
		1 1			11.1	1 1	1	111.1111		1.1				
		11		1 1	11.1	1 1 1				1 . 1				
1 1 1	1 11	LL		1 1	11.1	1 1 1	1.1.		111.11111	1 . 1				
1 FROM	I I I	Î Î	I I	1 1	11.1	11 1	11	111.1 111		1 . 1				
24U FROM HPLTIDIT HESPITAL VISITS MM DD		op I vy	1 1 1	1 1	11.1	1.1. 1	1.1	1 1 1 1 1 1 1	111.111.1.1.1	1.1				
25 CERTIFICATION () CERTIFY THAT THE STATEMENT	TS ON THE REVERSE SIDE	APPLY TO THIS BL	L		25. ACCEPT ASSIGN	NUENT	NO	27. TOTAL CHARGE	28. AMOUNT PAID 29. BALANCE DU	E				
James St					137.00	NTIR CATION NUMBER TY NUMBER	1,110.00	31. PHYSICIANS OR SUPPLERS NA	NE, ADDRESS, ZIP CODE					
SIGNATURE OF PHYSICIAN OR SUPP	บส							James Strong 312 Main Street						
2SA, PROVIDER DENTIRICATION NUI	1 1 1	, ,						Anytown, New Y	ork 11111					
1 1 2 3 258. MEDICALD GROUP IDENTIFICATI	4 5 6	7 8		LOCATOR		MY FEE HAS BEEN R	40	TELEPHONE NUIVEER ()	EXT.					
		4 4	0	0 3	EXCP CODE YE	E8	NO NO	DO NOT WRITE IN THIS SPACE	(COD) BUEDWY-	150002				
03	103 109 1	TIENTS ACCOUNT	NUMBER	11		B C 1 2	2 3 4 5	1						
3 33. OTHER REFERRING ORDERING P DIJUGENSE NUMBER	ROVIDER I I	34 PROF CO	35 CABE I	VANASERIO		1 1		_						

Adjustment to Cancel One or More Claims Originally Submitted on the Same Document/Record (TCN)

An adjustment should be submitted to cancel or void one or more individual claim lines that were originally submitted on the same document/record and share the same TCN. The following instructions must be followed:

- The adjustment must be submitted in a new claim form (copy of the original form is unacceptable).
- The adjustment must contain all claim lines submitted in the original document (all claim lines with the same TCN) except for the claim(s) line(s) to be voided; these claim lines must be omitted in the adjustment. All applicable fields must be completed.

The adjustment will cause the cancellation of the omitted individual claim lines from the TCN history records as well as the cancellation of the original TCN payment and the repricing of the new TCN (Adjustment) based on the adjusted information.

Example:

TCN 0902901234567890 contained three individual claim lines, which were paid on January 29, 2009. Later it was determined that one of the claims was incorrectly billed since the service was never rendered. The claim line for that service must be cancelled to reimburse Medicaid for the overpayment. An adjustment should be submitted. Refer to Figures 2A and 2B for an illustration of this example.

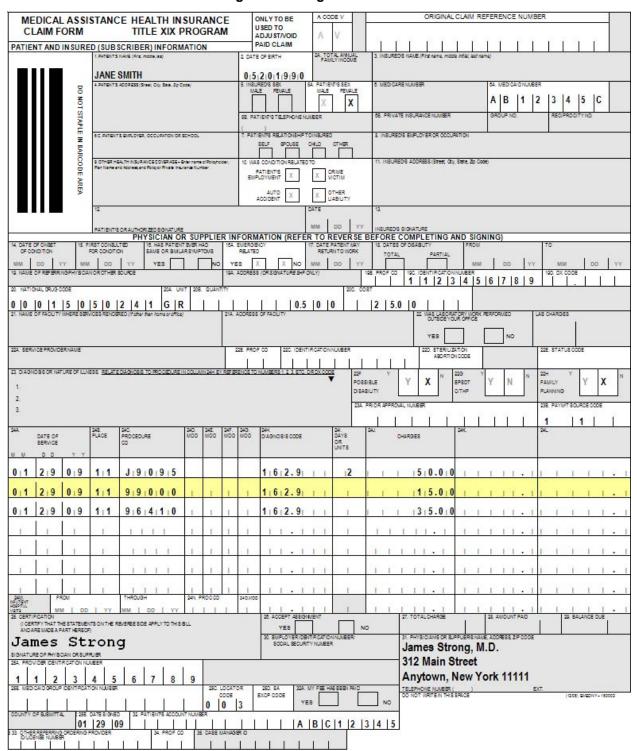


Figure 2A: Original Claim Form

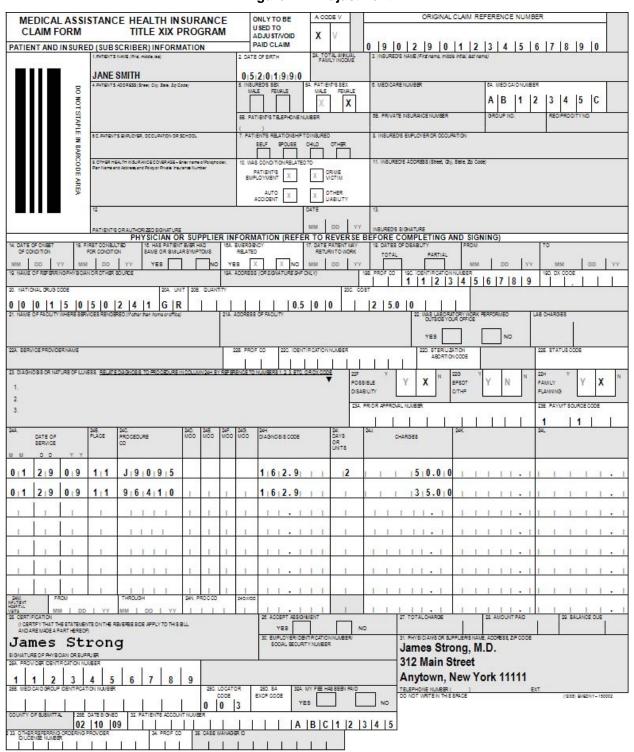


Figure 2B: Adjustment

Physician 150002 Billing Guidelines

Void

A void is submitted to nullify **all** individual claim lines originally submitted on the same document/record and sharing the same TCN.

When submitting a void, please follow the instructions below:

- The void must be submitted on a new claim form (copy of the original form is unacceptable).
- The void must contain all the claim lines to be cancelled and all applicable fields must be completed.

Voids cause the cancellation of the original TCN history records and payment.

Example:

TCN 090410123456789 contained two claim lines, which were paid on January 29, 2009. Later, the provider became aware that the patient had other insurance coverage. The other insurance was billed and the provider was paid in full for all the services. Medicaid must be reimbursed by submitting a void for the two claim lines paid in the specific TCN. Refer to Figures 3A and 3B for an illustration of this example.

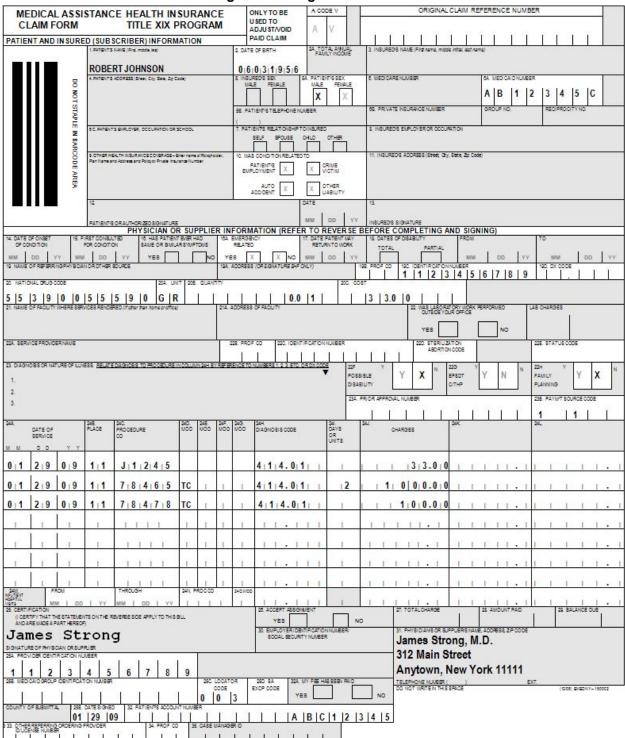


Figure 3A: Original Claim Form

ORIGINAL CLAIM REFERENCE NUMBER ONLY TO BE MEDICAL ASSISTANCE HEALTH INSURANCE U SED TO ADJUST/VOID **CLAIM FORM** TITLE XIX PROGRAM Х PAID CLAIM 0 9 0 4 1 0 1 2 3 4 5 6 7 8 9 0 PATIENT AND INSURED (SUBSCRIBER) INFORMATION DATE OF BRTH ROBERT JOHNSON 01610131191516 PATIENT'S SEX DO NOT STAPLE IN BARCODE AREA WALE A B 1 2 3 4 5 C X 9. OTHER HEALTH INSURANCE COVERAGE - Enter name of PATIENT'S OR AUTHORIZED SIGNATURE PHYSICIAN OR SUPPLIER INFORMATION (REFER TO REVERSE BEFORE COMPLETING AND SIGNING) 187 CONSULTED 18. HARD SERVICE SHEET SHEET HAD 19A. EUEROSHOY 17. CATE SHEET HAY 18. DATES OF DEABLITY FROM YES 1 | 1 | 2 | 3 | 4 | 5 | 6 | 7 | 8 | 9 3 3.0 0 5 | 5 | 3 | 9 | 0 | 0 | 5 | 5 | 5 | 9 | 0 | G | R 0.0 1 LAB CHARGES YES 22A. SERVICE PROVIDER NAME 23. DIAGNOSS OR NATURE OF ILINESS. RELATE DIAGNOSS TO PROCEDURE POSSIBLE DISABILITY X EP801 PLANNING 240. PROCEDURE CO 24H. DIAGNOSIS CODE DATE OF SERVICE J 1 2 4 5 4 | 1 | 4 . 0 | 1 | 1 1 1313.010 12 2 9 7 | 8 | 4 | 7 | 8 25. ACCEPT ASSIGNATEN 29. BALANCE DU () CERTIFY THAT THE STATEMENTS ON THE REVERSE SIDE APPLY TO THIS BULL AND ARE MADE A PART HEREOF) YES James Strong James Strong, M.D. 312 Main Street Anytown, New York 11111 4 TELEPHONE NUMBER () EXCP CODE 0 A B C 1 2 3 4 5 02 | 10 | 09

Figure 3B: Void

Fields 1, 2, 5A, and 6A require information which should be obtained from the Client's (Patient's) Common Benefit Identification Card.

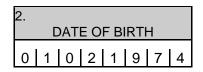
PATIENT'S NAME (Field 1)

Enter the patient's first name, followed by the last name.

DATE OF BIRTH (Field 2)

Enter the patient's birth date. The birth date must be in the format MMDDYYYY.

Example: Mary Brandon was born on January 2nd, 1974.



PATIENT'S SEX (Field 5A)

Place an 'X' in the appropriate box to indicate the patient's sex.

MEDICAID NUMBER (Field 6A)

Enter the patient's ID number (Client ID number). Medicaid Client ID numbers are assigned by NYS Medicaid and are composed of eight characters in the format AANNNNA, where A = alpha character and N = numeric character.

6A.

MEDICAID NUMBER

A | A | 1 | 2 | 3 | 4 | 5 | W

WAS CONDITION RELATED TO (Field 10)

If applicable, place an 'X' in the appropriate box to indicate that the service rendered to the patient was for a condition resulting from an accident or a crime. Select the boxes in accordance to the following:

Patient's Employment

Use this box to indicate Worker's Compensation. Leave this box blank if condition is related to patient's employment, but not to Worker's Compensation.

Crime Victim

Use this box to indicate that the condition treated was the result of an assault or crime.

Auto Accident

Use this box to indicate Automobile No-Fault. Leave this box blank if condition is related to an auto accident other than no-fault or if no-fault benefits are exhausted.

Other Liability

Use this box to indicate that the condition was an accident-related injury of a different nature from those indicated above.

If the condition being treated is not related to any of these situations, leave these boxes blank.

EMERGENCY RELATED (Field 16A)

Enter an 'X' in the Yes box **only** when the condition being treated is related to an emergency (the patient requires immediate intervention as a result of severe, life threatening or potentially disabling condition); otherwise leave this field blank.

NAME OF REFERRING PHYSICIAN OR OTHER SOURCE (Field 19)

This field should be completed only when claiming the following:

- Ordered Procedure
- Referred Service
- Surgical Assistance

Ordered Procedures

If claiming any of the procedures listed below the name of the ordering provider must be entered in this field. If the procedures were performed by the billing physician, the billing physician's name should be entered in this field.

- All Radiology Procedures
- Cardiac Fluoroscopy
- Echocardiography
- Non-invasive Vascular Diagnostic Studies
- Consultations

Note: Consultation codes must not be claimed for a physician's own patient.

Referred Service

If the patient was referred by another provider enter the name of the referring provider in this field.

Surgical Assistance

If the claim is for surgical assistance services, the primary surgeon's name must be entered in this field.

If no order or referral is involved or the claim is not for surgical assistance, leave this field blank.

ADDRESS [or Signature - SHF Only] (Field 19A)

If services were rendered in a **Shared Health Facility** and the patient was referred for treatment or a specialty consultation by another Medicaid provider in the same Shared Health Facility, obtain the referring provider's signature in this field.

PROF CD [Profession Code - Ordering /Referring Provider] (Field 19B)

Leave this field blank.

IDENTIFICATION NUMBER [Ordering/Referring Provider] (Field 19C)

This field must be completed when the claim involves any of the following:

- Ordered Procedure
- Referred Service
- Surgical Assistance

Ordered Procedures

If the service was ordered by another provider (see field 19 for the list of ordered procedures) enter the ordering provider's National Provider ID (NPI) in this field.

Referred Service

If the patient was referred for treatment by another physician, enter the referring provider's NPI in this field.

A facility ID cannot be used for the referring/ordering provider. In those instances where an order or referral was made by a facility, the NPI of the practitioner at the facility must be used.

When providing services to a patient who is restricted to a primary physician or facility, the NPI of the patient's primary physician must be entered in this field. The license number of the primary physician is not acceptable in this case. If a patient is restricted to a facility, the NPI of the practitioner in the facility the patient is restricted to must be entered. The ID of the facility cannot be used.

Surgical Assistance

If the claim is for surgical assistance services, the NPI of the primary operating physician must be entered in this field.

If no order or referral is involved or the claim is not from an assistant surgeon, leave this field blank.

DX CODE (Field 19D)

Leave this field blank.

Drug Claims Section: Fields 20 to 20C

The following instructions apply to drug code claims only:

- The NDC in field 20 and the associated information in fields 20A through 20C must correspond directly to information on the first line of fields 24A through 24L.
 Only the first line of fields 24A through 24L may be used for drug code billing.
- Only one drug code claim may be submitted per 150002 claim form; however, other procedures may be billed on the same claim.

NDC [National Drug Code](Field 20)

National Drug Code is a unique code that identifies a drug labeler/vendor, product and trade package size.

Enter the NDC as an 11-digit sequence of numbers. Do not use spaces, hyphens or other punctuation marks in this field.

Note: Providers must pay particular attention to placement of zeroes because the labeler of a particular drug package may have omitted preceding (leading) zeros in any one of the NDC segments. The provider must enter the required leading zeros within the affected segment.

Examples of the NDC and leading zero placement:

Package NDC Number Configuration

$$XXXX-XXXX-XX$$

$$4 + 4 + 2 = 10$$

$$XXXXX-XXX-XX$$

$$5 + 3 + 2 = 10$$

$$XXXXX-XXXX-X$$

$$5 + 4 + 1 = 10$$

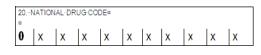
$$XXXXX-0XXX-XX$$

$$5 + 4 + 2 = 11$$


$$XXXXX-XXXX-0X$$

$$5 + 4 + 2 = 11$$

NDC Field Example:







Unit (Field 20A)

Use one of the following when completing this entry:

UN = Unit

F2 = International Unit

GR = Gram

ML = Milliliter

Quantity (Field 20B)

Enter the numeric quantity administered to the client. Report the quantity in relation to the decimal point.

Note: The preprinted decimal point must be rewritten in blue or black ink when entering a value in this field. The claim will not process correctly if the decimal is not entered in blue or black ink.



Cost (Field 20C)

Enter based on price per unit (e.g. if administering 0.150 grams (GM), enter the cost of only one gram or unit):



Note: The preprinted decimal point must be rewritten in blue or black ink when entering a value in this field. The claim will not process correctly if the decimal is not entered in blue or black ink.

Below is a sample of how a drug code claim would be submitted along with another service provided on the same day.

Sample Drug Code Claim

MEDICAL ACCISTANCE HEALTH INCHDANCE						NLYTOBE	A CODE V				ORIGINAL CLAIM REFERENCE NUMBER										
MEDICAL ASSISTANCE HEALTH INSURANCE CLAIM FORM TITLE XIX PROGRAM				USED TO																	
		100000000000000000000000000000000000000	117700000000000000000000000000000000000	ivi.		DJU ST/VOID AID CLAIM	A	V		1 10	100	1 17	St 65	ř ř	10.0	1	6 6	ii.			
PATIENT AND IN SURED (SUB SCRIBER) INFORMATION						OF BRTH	2A TO	TAL ANNUAL	3.1	NSUREOS	NAME /F	har name imb	die intial last n	ama)	40.0		20. 000	_	ш	-	
	- 0-15	or anin	FAM	TAL ANNUAL ILY INCOME																	
	JANE S		0 5	2101191910														16			
8	4. PATIENTS ADDRESS (Sheet, City State, Zig Code)						SA. PATIE WALE	NPS SEX FEMALE	0.1	VIEDI CARE	ENJWEER	1		6A MEDI	CALDINUM	BER					
NOTSTAPLE					1		X	X						A B	1	2	3 4	5	C		
					20 DAT	ENERS TELEPHONE M	11000		ds.	PRIVATE	NSURAN	CE NUNBER		GROUP	NO.		RECIPRO	DOTYNO			
EC AMBITS BIRLDYER, OCCUPATION OR SCHOOL						A CONTRACTOR	uveen .														
						ENTS RELATIONSHIP T			8.1	NSURED	ISURED'S ENPLOYER OR COCUPATION										
					3	SELF SPOUSE	OHLO	OTHER													
BARCODE AREA	9. OTHER HE	ALTH NISURANCE COVERAGE - 6	Prier name of Policyho	ider,	10. WAS	CONDITION RELATED	010		11.	INSURED	VS ADDRE	88 (Street, C	ty, State, Zip Co	ide)						- 8	
E E	Pan Name an	d Accress, and Policy or Phiale Insu	rand Number		P	ATIENT'S X	X S	RINE													
AR.					207	JINENI -	Ξ.	norm.													
>					4	AUTO X		THER JABIUTY													
	12						DATE		13									_			
							ww. I	1													
2	PATIENT'S	PHYSICIAN OF		R INF	ORM	ATION /REEE		DD Y	11.00		OMPL		AND SIG	NING							
	RET CONSUL	TED 16. HAS PATIEN	T EVER HAD	15A, E	VERGE!	CY CY	17. DATE	PATIENT MAY			FORABL		FROM	itino)		T	10			16	
1 1	FOR CONDITIO	i			REATEO			RNTO WORK		TOTAL		PARTIAL		1				1			
MM DD VV MN 10 NAME OF REFERRINGPHYSICA		YY YES	NO	100	100	/ORS/BNATURESHE	MMI (WEV)	DD Y1	1000	10F CD	100 100	NTIRCATIO	MM NN MEER	DO	Y	Y	MM 90. 0X 00		DD	YY	
Peter 8mith	- unulnatio			1.000000	co6	(Gradien rome off)							3 4 5	6 7	8 9		1 1	.		Î	
20. NATIONAL DRUG CODE		25A. UN	T 208 QUANT	nty				200. 0	TSO	20	(C)	Y S	200	40. 40.	10 10	100	25 - 25		200	W 18	
0 0 7 0 3 6	8 0	1 0 1 G R	1 1 1	3 10	1	0.1	5	0 1	4	5.0		FF	7								
21. NAME OF FACILITY WHERE SER	VICES RENDER	RED (Mather than home or office)	1	21A. Al	ORESS	OF FACILITY:					22	MAS LABOR OUTSIDE Y	ATORY WORK	PERFORMED	1	LAB C	CHARGES	100		16	
												_						T			
											YES NO										
22A. SERVICE PROVIDER NAME			-	22	B. PROF	CD 220. IDENT	TIFICATION	NUMBER	6 51		2	2D. STERIL	ZATION ON CODE			22E	STATUS	CODE		_	
					1			III				-									
23. DIAGNOSS OR NATURE OF LUN	ESS RELATE	DAGNOSIS TO PROCEDURE!	N COLUMN 24H BY	Y REFERE	NCE TO	VUMBERS 1, 2 3, ETC.	ORBXCOD	ZE 22F	BBIBLE	Y	Y	X	22G EP80T	Y	, N	224	H Y	V	X	N	
1.								10.70	ABILITY		1100	^	OTHP	1 1	١.	1 56000	INNING		^		
2.								734	28/08	200004	LNUVES			-		238	. PAYMT	50 IBCE (ODE		
3.													1 N 2	8 R R	.83						
244.	1248	1940	1940 194E	T04F T	24/3	244		24	24.1	_		11	1366	\perp	_	24		1	_		
DATE OF SERVICE	PLACE	PROCEDURE CO	240. 24E. 1/100 1/100	MOD I	243 UOO	DIAGNOSIS CODE		24. DAYS OR UNITS		0-	HARGES		1000								
M M D D Y Y								UNITS													
	10053	COSTA DE ANTON		П	-	200 8 3 3 3 5 5						2 101332									
0 9 0 9 0 9	1 1	J 1 9 5 5	\perp	Ш		1 6 2.9	1.1	T	.1	9	1.11	6.7 5	1 1	1 1	1.	Ü	1	1 1	- 1	. [
0 9 0 9 0 9	1 1	9 4 6 1 1 0				1 6 2 . 9						5.0:0									
0 3 0 3 0 3	111	3 4 0 1 0	1	-	-	1 0 2.3	-		1		3	3.0 0				+	-		-	•	
1 1 1	1	1111	1 1	1	1	11.1	1.1	1	1.1		1 1	1.1	1 1	1 1	1.	111	1	1 1	1	. 1	
1 1	i idea s	20 2-20 20				STATE OF STATE			1				X				370 0			200	
1 1 1	- 1	1111	1 1	1	1	11.1		1	1				1 1	1 1	1.	I II	1	1 1		• 1	
	100	1 1 1 1	1 1	1	ï	11.1	17.7	. T	13	1.0			1 1	1.1	ï.	d	7	î î	1	. 1	
							-									1	_	-	-	-	
1 1 1	1.	1111	1 1	1	1	1.1.1	1.1	1.	. 1	1 1	1 1	. 1	1.1	1.1	1.	1.1	1	1 1	1	. 1	
1.1.	5000		100			1200															
24M FROM		THROUGH	24N PROCCO	-	40,000	11.1		2					1 1			113			-	•	
MM DD	1 77	MM DD YY	111	1	1	11.1	1.1	. 1	1	1.1	11		1 1	1.1	lar.	i li	1	1 1	- 1	. 1	
25. CERTIFICATION (I CERTIFY THAT THE STATEME)			BILL			25. ACCEPT ASSIGN	NVENT		100		27. TOTAL	CHARGE	1	28. AMOU	NTPAID	1	22	BALANC	DUE		
AND ARE MADE A PART HEREON	7					YES 30. EMPLOYERIOS	MECHIC	C	NO	- 1	SE DUNN	CLANE OF S	UPPLIERS NA	IE Inner	70.000		(3)			16	
James St	rong	g				SOCIAL SECURI	TY NUMBER	R					ong, N		4-000	-					
SIGNATURE OF PHYSICIAN OR SUP	RUER .												Street								
25A. PROVIDER DENTIFICATION NU	WEER	I I I												9 90 22							
1 1 2 3	4 5	6 7 8	9										New Y	ork 1							
258. MÉDICALO GROUP DENTIFICAT	TON NUMBER	X.		LOCATO DODE		290. 8A 32A EXCP CODE	MYFEEH	AS SEEN PAID	-		TELEPHO	NE NUMBER	() S SPACE			EXT.	/m	cos) guigo	NY - 1500	02	
		7 7 7		0 3			E8			NO											
	DATE SIGNED			10 0		99 89 89 89	(n)	1	10.1	-											
	09 0	9 34 PROF CO	35 CASE II	HENNYS.	10	I A	BC	1 2	3 4	5											
3 33. OTHER REFERRING ORDERING D/LICENSE NUMBER	1 1	1 1 1 1	32 UAGE 1	1 1	1	1 1 1	1 1														

NAME OF FACILITY WHERE SERVICES RENDERED (Field 21)

This field should be completed **only** when the Place of Service Code entered in Field 24B is 99 – Other Unlisted Facility.

ADDRESS OF FACILITY (Field 21A)

This field should be completed **only** when the Place of Service Code entered in Field 24B is 99 – Other Unlisted Facility.

Note: The address listed in this field does not have to be the facility address. It should be the address where the service was rendered.

SERVICE PROVIDER NAME (Field 22A)

If the service was provided by a physician's assistant, certified diabetes educator, certified asthma educator or a social worker enter his/her name in this field. Otherwise, leave this field blank.

PROF CD [Profession Code - Service Provider] (Field 22B)

If a license number is indicated in Field 22C, the Profession Code that identifies the service provider's profession must be entered in this field. Profession Codes are listed at www.emedny.org by clicking on the link to the web page below:

eMedNY Crosswalks

<u>IDENTIFICATION NUMBER [Service Provider] (Field 22C)</u>

If the service was provided by a physician's assistant, certified diabetes educator, certified asthma educator or by a social worker, enter the service provider's NPI in this field. Otherwise, leave this field blank.

STERILIZATION/ABORTION CODE (Field 22D)

If applicable, enter the appropriate code to indicate whether the service being claimed was related to an induced abortion or sterilization. The abortion/sterilization codes can be found in Appendix A – Code Sets.

If the procedure is unrelated to abortion/sterilization, leave this field blank. If a code is entered in this field, it must be applicable to all procedures listed on the claim. Procedures that are not related to abortion or sterilization must be submitted on separate claim form(s).

When billing for procedures performed for the purpose of sterilization (Code F), a completed Sterilization Consent Form, **DSS-3134**, is required and must be attached to the paper claim form (see Appendix B). This type of claim **must be submitted on paper** with the DSS-3134 form attached to it.

Notes:

- The following medical procedures are not induced abortions; therefore when billing for these procedures, leave this field blank.
 - Spontaneous abortion (miscarriage);
 - Termination of ectopic pregnancy;
 - Drugs or devices to prevent implantation of the fertilized ovum;
 - Menstrual extraction.
- Medicaid does not reimburse providers for hysterectomies performed for the purpose of sterilization. Please refer to the Policy Guidelines on the web page for this manual.

STATUS CODE (Field 22E)

Leave this field blank.

POSSIBLE DISABILITY (Field 22F)

Place an 'X' in the Y box for YES or an 'X' in the N box for NO to indicate whether the service was for treatment of a condition which appeared to be of a disabling nature (the inability to engage in any substantial or gainful activity by reason of any medically determinable physical or mental impairment which can be expected to result in death or has lasted or can be expected to last for a continuous period of not less than 12 months).

EPSDT C/THP (Field 22G)

This field must be completed if the physician bills for a periodic health supervision (well care) examination for a patient under 21 years of age, whether billing a Preventive Medicine Procedure Code or a Visit Code with a well care diagnosis. If applicable, place an 'X' in the Y box for YES.

FAMILY PLANNING (Field 22H)

Medical family planning services include diagnosis, treatment, drugs, supplies and related counseling which are furnished or prescribed by, or are under the supervision of a physician or nurse practitioner. The services include, but are not limited to:

- Physician, clinic or hospital visits during which birth control pills, contraceptive devices or other contraceptive methods are either provided during the visit or prescribed.
- Periodic examinations associated with a contraceptive method.
- Visits during which sterilization or other methods of birth control are discussed.
- Sterilization procedures.

This field must always be completed. Place an 'X' in the YES box if **all** services being claimed are family planning services. Place an 'X' in the NO box if **at least one** of the services being claimed is not a family planning service. If some of the services being claimed, but not all, are related to Family Planning, **place the modifier FP** in the two-digit space following the procedure code in Field 24D to designate those specific procedures which are family planning services.

PRIOR APPROVAL NUMBER (Field 23A)

If the provider is billing for a service that requires Prior Approval/Prior Authorization, enter in this field the 11-digit prior approval number assigned for this service by the appropriate agency of the New York State Department of Health. If several service dates and/or procedures need to be claimed and they are covered by different prior approvals, a separate claim form has to be submitted for each prior approval.

Notes:

- For information regarding how to obtain Prior Approval/Prior Authorization for specific services, please refer to Information for All Providers, Inquiry section on the web page for this manual.
- For information on how to complete the prior approval form, please refer to the Prior Approval Guidelines for this manual.
- For information regarding procedures that require prior approval, please consult the Procedure Codes and Fee Schedules which can be found on the web page for this manual.

PAYMENT SOURCE CODE [Box M and Box O] (Field 23B)

This field has two components: Box M and Box O. Both boxes need to be filled as follows:

Box M

The values entered in this box define the nature of the amounts entered in fields 24J and 24K. Box M is used to indicate whether the patient is covered by Medicare and whether Medicare approved or denied payment. Enter the appropriate numeric indicator from the following list.

- No Medicare involvement Source Code Indicator = 1
 This code indicates that the patient does not have Medicare coverage.
- Patient has Medicare Part B; Medicare paid for the service Source Code Indicator = 2

This code indicates that the service is covered by Medicare and that Medicare approved the service and made a payment. Medicaid is responsible for reimbursing the Medicare deductible and/or (full or partial) coinsurance.

 Patient has Medicare Part B; Medicare denied payment – Source Code Indicator = 3

This code indicates that Medicare denied payment or did not cover the service billed.

Box O

Box O is used to indicate whether the patient has insurance coverage other than Medicare or Medicaid or whether the patient is responsible for a pre-determined amount of his/her medical expenses. The values entered in this box define the nature of the amount entered in field 24L. Enter the appropriate indicator from the following list.

- No Other Insurance involvement Source Code Indicator = 1
 This code indicates that the patient does not have other insurance coverage.
- Patient has Other Insurance coverage Source Code Indicator = 2

 This code indicates that the patient has other insurance regardless of the fact that the insurance carrier(s) paid or denied payment or that the service was covered or not by the other insurance. When the value 2 is entered in Box O, the two-character code that identifies the other insurance carrier must be entered in the space following Box O. If more than one insurance carrier is involved, enter the code of the insurance carrier who paid the largest amount. For the appropriate Other Insurance Codes, refer to Information for All Providers, Third Party Information on the web page for this manual.

Patient Participation – Source Code Indicator = 3
 This code indicates that the patient has incurred a pre-determined amount of medical expenses, which qualify him/her to become eligible for Medicaid.

The following chart provides a full illustration of how to complete field 23B and the relationship between this field and fields 24J, 24K, and 24L.

23B. PAYM'T SOURCE CO

M / O / /

BOX M BOX O Code 1 – No Medicare involvement. Code 1 - No Other Insurance 23B. PAYM'T SOURCE CO Field 24J should contain the amount involvement. Field 24L must be left charged and field 24K must be left blank. blank. 23B. PAYM'T SOURCE CO Code 1 – No Medicare involvement. Code 2 – Other Insurance involved. Field 24J should contain the amount Field 24L should contain the amount paid charged and field 24K must be left blank. by the other insurance or \$0.00 if the other insurance did not cover the service or denied payment. ** You must indicate the two-digit insurance code. Code 1 - No Medicare involvement. 23B. PAYM'T SOURCE CO Code 3 -Field 24J should contain the amount Indicates patient's participation. Field charged and field 24K must be left blank. 24L should contain the patient's participation amount. If Other Insurance is also involved, enter the total payments in 24L and ** enter the two-digit insurance code. Code 1 - No Other Insurance 23B. PAYM'T SOURCE CO Code 2 - Medicare Approved Service. Field 24J should contain the Medicare involvement. Field 24L must be left Approved amount and field 24K should contain the Medicare payment amount. Code 2 - Medicare Approved Service. Code 2 - Other Insurance involved. 23B, PAYM'T SOURCE CO Field 24J should contain the Medicare Field 24L should contain the amount paid Approved amount and field 24K should by the other insurance or \$0.00 if the other contain the Medicare payment amount. insurance did not cover the service or denied payment. ** You must indicate the two-digit insurance code. 23B. PAYM'T SOURCE CO Code 2 - Medicare Approved Service. Code 3 - Indicates patient's Field 24J should contain the Medicare participation. Field 24L should contain Approved amount and field 24K should the patient's participation amount. If Other contain the Medicare payment amount. Insurance is also involved, enter the total payments in 24L and ** enter the two-digit insurance code. B. PAYM'T SOURCE CO Code 3 - Medicare denied payment or Code 1 did not cover the service. Field 24J No Other Insurance involvement. Field should contain the amount charged and 24L must be left blank. field 24K should contain \$0.00. Code 3 - Medicare denied payment or Code 2 -23B. PAYM'T SOURCE CO did not cover the service. Field 24J Other Insurance involved. Field 24L should contain the amount charged and should contain the amount paid by the field 24K should contain \$0.00. other insurance or \$0.00 if the other insurance did not cover the service or denied payment. ** You must indicate the two-digit insurance code. Code 3 - Medicare denied payment or Code 3 - Indicates patient's 23B. PAYM'T SOURCE CO did not cover the service. Field 24J participation. Field 24L should contain should contain the amount charged and the patient's participation amount. If Other field 24K should contain \$0.00. Insurance is also involved, enter the total payments in 24L and ** enter the two-digit insurance code.

Encounter Section: Fields 24A through 24O

The claim form can accommodate up to seven encounters with a single patient, plus a block of encounters in a hospital setting, if all the information in the Header Section of the claim (Fields 1–23B) applies to all the encounters.

The following instructions apply to drug code claims only:

- The NDC in field 20 and the associated information in fields 20A through 20C must correspond directly to information on the first line of fields 24A through 24L.
 Only the first line of fields 24A through 24L may be used for drug code billing.
- Only one drug code claim may be submitted per 150002 claim form; however, other procedures may be billed on the same claim.

DATE OF SERVICE (Field 24A)

Enter the date on which the service was rendered in the format MM/DD/YY.

Example: July 1, 2007 = 07/01/07

Note: A service date must be entered for each procedure code listed.

PLACE [of Service] (Field 24B)

This two-digit code indicates the type of location where the service was rendered. Please note that place of service code is different from locator code. Select the appropriate codes from Appendix A-Code Sets.

Note: If code 99 (Other Unlisted Facility) is entered in this field for any claim line, the exact address where the procedure was performed must be entered in fields 21 and 21A.

PROCEDURE CODE (Field 24C)

This code identifies the type of service that was rendered to the patient. Enter the appropriate five-character procedure code in this field.

Note: Procedure codes, definitions, prior approval requirements (if applicable), fees, etc. are available at www.emedny.org by clicking on the link below under Procedure Codes and Fee Schedule:

Physician Manual

MOD [Modifier] (Fields 24D, 24E, 24F, and 24G)

Under certain circumstances, the procedure code must be expanded by a twodigit modifier to further explain or define the nature of the procedure. If the Procedure Code requires the addition of modifiers, enter one or more (up to four) modifiers in these fields.

Special Instructions for Claiming Medicare Deductible

When billing for the Medicare **deductible**, modifier "**U2**" must be used in conjunction with the Procedure Code for which the deductible is applicable. **Do not enter** the "**U2**" modifier if billing for Medicare coinsurance.

Note: Modifier values and their definitions can be found on the web page for this manual under Procedure Codes and Fee Schedule.

DIAGNOSIS CODE (Field 24H)

Using the International Classification of Diseases, Ninth Edition, Clinical Modification (ICD-9-CM) coding system, enter the appropriate code which describes the main condition or symptom of the patient. The ICD-9-CM code must be entered exactly as it is listed in the manual in the correct spaces of this field and in relation to the decimal point.

Note: A three-digit Diagnosis Code (no entry following the decimal point) will only be accepted when the Diagnosis Code has no subcategories. Diagnosis Codes with subcategories MUST be entered with the subcategories indicated after the decimal point.

Example:

267. Ascorbic Acid Deficiency

 Acceptable to Medicaid (No subcategories)

268. Vitamin D Deficiency

 Not Acceptable to Medicaid (Subcategories exist)

Acceptable Diagnosis Codes:

267. 268.0 268.1

The following example illustrates the correct entry of an ICD-9-CM Diagnosis Code.

Example: 24H. DIAGNOSIS CODE 2 6 8 . 0

DAYS OR UNITS (Field 24I)

If a procedure was performed more than one time on the same date of service, enter the number of times in this field. If the procedure was performed only one time, this field may be left blank.

The following instruction applies only to Anesthesia claims

For anesthesia, each interval of 15 minutes of anesthesia time equals one unit. The total number of anesthesia units are computed as follows:

- Determine the number of 15-minute intervals in the total time that anesthesia was being administered.
- Add to that result the anesthesia basic value for the procedure.

The entries in Fields 24J, 24K, and 24L are determined by the entries in Field 23B, Payment Source Code.

CHARGES (Field 24J)

This field must contain **either** the Amount Charged **or** the Medicare Approved Amount.

Amount Charged

When Box M in field 23B has an entry value of **1** or **3**, enter the amount charged in this field. The Amount Charged may not exceed the provider's customary charge for the procedure.

Medicare Approved Amount

When Box M in field 23B has an entry value of **2**, enter the Medicare Approved Amount in field 24J. The Medicare Approved amount is determined as follows:

- If billing for the Medicare deductible, the Medicare Approved amount should equal
 the Deductible amount claimed, which must not exceed the established amount for
 the year in which the service was rendered.
- If billing for the Medicare coinsurance, the Medicare Approved amount should equal the sum of: the amount paid by Medicare plus the Medicare co-insurance amount plus the Medicare deductible amount, if any.

Notes:

- Field 24J must never be left blank or contain zeroes.
- It is the responsibility of the provider to determine whether Medicare covers
 the service being billed for. If the service is covered or if the provider does
 not know if the service is covered, the provider must first submit a claim to
 Medicare, as Medicaid is always the payer of last resort.

UNLABELED (Field 24K)

This field is used to indicate the Medicare Paid Amount and must be completed if Box M in field 23B has an entry value of **2** or **3**.

The value in Box M is 2

- When billing for the Medicare deductible, enter 0.00 in this field.
- When billing for the Medicare **coinsurance**, enter the Medicare Paid amount as the sum of the actual Medicare paid amount and the Medicare deductible, if any.

The value in Box M is 3

When Box M in field 23B contains the value **3**, enter 0.00 in this field to indicate that Medicare denied payment or did not cover the service.

If none of the above situations are applicable, leave this field blank.

UNLABELED (Field 24L)

This field must be completed when Box O in field 23B has an entry value of 2 or 3.

- When Box O has an entry value of 2, enter the Other Insurance payment in this
 field. If more than one insurance carrier contributes to payment of the claim, add
 the payment amounts and enter the total amount paid by all other insurance
 payers in this field.
- When Box O has an entry value of 3, enter the Patient Participation amount. If the
 patient is covered by other insurance and the insurance carrier(s) paid for the
 service, add the Other Insurance payment to the Patient Participation amount and
 enter the sum in this field.

If none of the above situations are applicable, leave this field blank.

Note: It is the responsibility of the provider to determine whether the patient's Other Insurance carrier covers the service being billed for, as Medicaid is always the payer of last resort.

If the other insurance carrier denied payment enter 0.00 in field 24L. Proof of denial of payment must be maintained in the patient's billing record. Zeroes must also be entered in this field if any of the following situations apply:

- Prior to billing the insurance company, the provider knows that the service will not be covered because:
 - ► The provider has had a previous denial for payment for the service from the particular insurance policy. However, the provider should be aware that the service should be billed if the insurance policy changes. Proof of denials must be maintained in the patient's billing record. Prior claims denied due to deductibles not being met are not to be counted as denials for subsequent billings.
 - ▶ In very limited situations the Local Department of Social Services (LDSS) has advised the provider to zero-fill other insurance payment for same type of service. This communication should be documented in the patient's billing record.
- The provider bills the insurance company and receives a rejection because:
 - ► The service is not covered; or
 - ► The deductible has not been met.
- The provider cannot directly bill the insurance carrier and the policyholder is either unavailable to, or uncooperative in submitting claims to the insurance company. In these cases the LDSS must be notified prior to zero-filling. LDSS has subrogation rights enabling them to complete claim forms on behalf of uncooperative policyholders who do not pay the provider for the services. The LDSS office can direct the insurance company to pay the provider directly for the service whether or not the provider participates with the insurance plan. The provider should contact the third party worker in the local social services office whenever he/she encounters policyholders who are uncooperative in paying for covered services received by their dependents who are on Medicaid. In other cases the provider will be instructed to zero-fill the Other Insurance Payment in the Medicaid claim and the LDSS will retroactively pursue the third party resource.

- The patient or an absent parent collects the insurance benefits and fails to submit payment to the provider. The LDSS must be notified so that sanctions and/or legal action can be brought against the patient or absent parent.
- The provider is instructed to zero-fill by the LDSS for circumstances not listed above.

Fields 24M through 24O (INPATIENT HOSPITAL VISITS) may be used for block-billing CONSECUTIVE visits within the SAME MONTH/YEAR made to a patient in a hospital inpatient status.

INPATIENT HOSPITAL VISITS [From/Through Dates] (Field 24M)

In the FROM box, enter the date of the first hospital visit in the format MM/DD/YY. In the THROUGH box, enter the date of the last hospital visit in the format MM/DD/YY.

PROC CD [Procedure Code] (Field 24N)

If dates were entered in 24M, enter the appropriate five-character procedure code for the visit. Block billing may be used with the following procedure codes:

- 90238
- 90240 through 90282
- 94997
- 99231 through 99233
- 99296 through 99297
- 99433

MOD [Modifier] (Field 240)

If the procedure code entered in 24N requires the addition of a modifier to further define the procedure, enter the modifier in this field.

Note: The last row of Fields 24H, 24J, 24K, and 24L must be used to enter the appropriate information to complete the block billing of Inpatient Hospital Visits. For Fields 24J, 24K, and 24L enter the total Charges/Medicare Approved Amount, Medicare Paid Amount or Other Insurance Paid Amount that results from multiplying the amount for each individual visit times the number of days entered in field 24M.

Trailer Section: Fields 25 through 34

The information entered in the Trailer Section of the claim form (fields 25 through 34) must apply to all claim lines entered in the Encounter Section of the form.

CERTIFICATION [Signature Of Physician or Supplier] (Field 25)

The billing physician must sign the claim form. Rubber stamp signatures are not acceptable. Please note that the certification statement is on the back of the form.

PROVIDER IDENTIFICATION NUMBER (Field 25A)

Enter the provider's 10-digit National Provider Identifier (NPI).

MEDICAID GROUP IDENTIFICATION NUMBER (Field 25B)

For a **Group Practice**, enter the NPI assigned to the group in this field. A claim should be submitted under the Group ID **only** if payment for the service(s) being claimed is to be made to the group. In such case, the NPI of the group member that rendered the service must be entered in field 25A.

For a **Shared Health Facility**, enter the NPI assigned to the facility.

If the provider or the service(s) rendered is not associated with a Group Practice or a Shared Health Facility, leave this field blank.

LOCATOR CODE (Field 25C)

For electronic claims, leave this field blank. For paper claims, enter the locator code assigned by NYS Medicaid.

Locator codes are assigned to the provider for each service address registered at the time of enrollment in the Medicaid program or at anytime, afterwards, that a new location is added.

Locator codes 001 and 002 are for administrative use only and are not to be entered in this field. If the provider renders services at one location only, enter locator code 003. If the provider renders service to Medicaid patients at more than one location, the entry may be 003 or a higher locator code. Enter the locator code that corresponds to the address where the service was performed.

Note: The provider is reminded of the obligation to notify Medicaid of all service locations as well as changes to any of them. For information on where to direct locator code updates, please refer to Information for All Providers, Inquiry section on the web page for this manual.

SA EXCP CODE [Service Authorization Exception Code] (Field 25D)

If it was necessary to provide a service covered under the Utilization Threshold (UT) program and service authorization (SA) could not be obtained, enter the SA exception code that best describes the reason for the exception. For valid SA exception codes, please refer to Appendix A - Code Sets.

Note: If the services being claimed require a specialty that is exempted from the Utilization Threshold program (see list of exempted specialties in Appendix A-Codes), the value '7' must be entered in this field.

For more information on the UT Program, please refer to Information for All Providers, General Policy, subsection "Utilization Threshold Program" which can be found on the web page for this manual.

If not applicable leave this field blank.

COUNTY OF SUBMITTAL (Unnumbered Field)

Enter the name of the county wherein the claim form is signed. The County may be left blank **only** when the provider's address is within the county wherein the claim form is signed.

DATE SIGNED (Field 25E)

Enter the date on which the physician signed the claim form. The date should be in the format MM/DD/YY.

Note: In accordance with New York State regulations, claims must be submitted within 90 days of the Date of Service unless acceptable circumstances for the delay can be documented. For more information about billing claims over 90 days or two years from the Date of Service, refer to Information for All Providers, General Billing section, which can be found on the web page for this manual.

PHYSICIAN'S OR SUPPLIER'S NAME, ADDRESS, ZIP CODE (Field 31)

Enter the provider's name and address, using the following rules for submitting the ZIP code.

- Paper claim submissions: Enter the five-digit ZIP code or the ZIP plus four.
- **Electronic claim submissions:** Enter the nine-digit ZIP code.

Note: It is the responsibility of the provider to notify Medicaid of any change of address or other pertinent information within 15 days of the change. For information on where to direct address change requests, please refer to Information for All Providers, Inquiry section, which can be found on the web page for this manual.

PATIENT'S ACCOUNT NUMBER (Field 32)

For record-keeping purposes, the provider may choose to identify a patient by using an office account number. This field can accommodate up to 20 alphanumeric characters. If an office account number is indicated on the claim form, it will be returned on the Remittance Advice. Using an Office Account Number can be helpful for locating accounts when there is a question on patient identification.

OTHER REFERRING/ORDERING PROVIDER ID/LICENSE NUMBER (Field 33)

Leave this field blank.

PROF CD [Profession Code - Other Referring/Ordering Provider] (Field 34)

Leave this field blank.

Section III - Remittance Advice

The purpose of this section is to familiarize the provider with the design and contents of the Remittance Advice.

eMedNY produces remittance advices on a weekly (processing cycle) basis. Weekly remittance advices contain the following information:

- A listing of all claims (identified by several pieces of information as submitted on the claim) that have entered the computerized processing system during the corresponding cycle.
- The status of each claim (deny/paid/pend) after processing
- The eMedNY edits (errors) failed by pending or denied claims
- Subtotals (by category, status, and member ID) and grand totals of claims and dollar amounts
- Other **financial information** such as recoupments, negative balances, etc.

The remittance advice, in addition to showing a record of claim transactions, can assist providers in identifying and correcting billing errors and plays an important role in the communication between the provider and the eMedNY Contractor for resolving billing or processing issues.

Remittance advices are available in electronic and paper formats.

Electronic Remittance Advice

The electronic HIPAA 835 transaction (Remittance Advice) is available via the eMedNY eXchange or FTP. To request the electronic remittance advice (835) providers **must** complete the Electronic Remittance Request Form, which is available at www.emedny.org by clicking on the link to the web page below:

Provider Enrollment Forms

For additional information, providers may also call the eMedNY Call Center at 800-343-9000.

The NYS Medicaid Companion Guides for the 835 transaction are available at www.emedny.org or by clicking on the link to the web page below:

eMedNY Companion Guides and Sample Files

Providers who submit claims under multiple ETINs receive a separate 835 for each ETIN and a separate check for each 835. Also, any 835 transaction can contain a maximum of ten thousand (10,000) claim lines; any overflow will generate a separate 835 and a separate check.

Providers with multiple ETINs who choose to receive the 835 electronic remittance advice may elect to receive the status of paper claim submissions and state-submitted adjustments/voids in the 835 format. The request must be submitted using the Electronic Remittance Request Form located at www.emedny.org. If this option is chosen, no paper remittance will be produced and the status of claims will appear on the electronic 835 remittance advice for the ETIN indicated on the request form. Retroadjustment information is also sent in the 835 transaction format.

Pending claims do not appear in the 835 transaction; they are listed in the Supplemental file, which will be sent along with the 835 transaction for any processing cycle that produce pends.

Note: Providers with only one ETIN who elect to receive an electronic remittance, will have the status of any claims submitted via paper forms and state-submitted adjustments/voids reported on that electronic remittance.

Paper Remittance Advice

Remittance advices are also available on paper. Providers who bill electronically but do not specifically request to receive the 835 transaction are sent paper remittance advices.

Remittance Sorts

The default sort for the paper remittance advice is: Claim Status (denied, paid, pending) – Patient ID – TCN

Providers can request other sort patterns that may better suit their accounting systems. The additional sorts available are as follows:

- TCN Claim Status Patient ID Date of Service
- Patient ID Claim Status TCN
- Date of Service Claim Status Patient ID

To request a sort pattern other than the default, providers **must** complete the Paper Remittance Sort Request Form, available at www.emedny.org by clicking on the link to the web page below:

Provider Enrollment Forms

For additional information, providers may also call the eMedNY Call Center at 800-343-9000.

Remittance Advice Format

The remittance advice is composed of five sections as described below.

- Section One may be one of the following:
 - Medicaid Check
 - Notice of Electronic Funds Transfer (EFT)
 - Summout (no claims paid)
- Section Two: Provider Notification (special messages)
- Section Three: Claim Detail
- Section Four:
 - ► Financial Transactions (recoupments)
 - ► Accounts Receivable (cumulative financial information)
- Section Five: Edit (Error) Description

Explanation of Remittance Advice Sections

The next pages present a sample of each section of the remittance advice for Physicians followed by an explanation of the elements contained in the section.

The information displayed in the remittance advice samples is for illustration purposes only. The following information applies to a remittance advice with the default sort pattern.

Section One - Medicaid Check

For providers who have selected to be paid by check, a Medicaid check is issued when the provider has claims approved for the cycle and the approved amount is greater than the recoupments, if any, scheduled for the cycle. This section contains the check stub and the actual Medicaid check (payment).



TO: JAMES STRONG, M.D. DATE: 2007-08-06

> REMITTANCE NO: 07080600006 PROV ID: 00112233/1123456789

00112233/1123456789 2007-08-06 JAMES STRONG, M.D. 100 BROADWAY ANYTOWN NY 11111

YOUR CHECK IS BELOW - TO DETACH, TEAR ALONG PERFORATED DASHED LINE

DATE	REMITTANCE NUMBER	PROVIDER ID NO.					
2007-08-06	07080600006	00112233/1123456789					
VOID AFTER 90 DAYS	0.00000000	00112200/1120100100					

ORDER

JAMES STRONG, M.D. **100 BROADWAY** ANYTOWN

NY

11111

John Smith AUTHORIZED SIGNATURE

MEDICAL ASSISTANCE (TITLE XIX) PROGRAM CHECKS DRAWN ON

KEY BANK N.A. 60 STATE STREET, ALBANY, NEW YORK 12207

Check Stub Information

UPPER LEFT CORNER

Provider's name (as recorded in the Medicaid files)

UPPER RIGHT CORNER

Date on which the remittance advice was issued Remittance number PROV ID: This field will contain the Medicaid Provider ID and the NPI

CENTER

Medicaid Provider ID/NPI/Date Provider's name/Address

Medicaid Check

LEFT SIDE

Table

Date on which the check was issued

Remittance number

Provider ID No.: This field will contain the NPI and the Medicaid Provider ID

Provider's name/Address

RIGHT SIDE

Dollar amount. This amount must equal the Net Total Paid Amount under the Grand Total subsection plus the total sum of the Financial Transaction section.

Section One – EFT Notification

For providers who have selected electronic funds transfer (or direct deposit), an EFT transaction is processed when the provider has claims approved during the cycle and the approved amount is greater that the recoupments, if any, scheduled for the cycle. This section indicates the amount of the EFT.

TO: JAMES STRONG, M.D.



DATE: 2007-08-06

REMITTANCE NO: 07080600006 PROV ID: 00112233/1123456879

00112233/1123456879 2007-08-06 JAMES STRONG, M.D. 100 BROADWAY ANYTOWN NY 11111

JAMES STRONG, M.D.

\$143.80

PAYMENT IN THE ABOVE AMOUNT WILL BE DEPOSITED VIA AN ELECTRONIC FUNDS TRANSFER.

Information on the EFT Notification Page

UPPER LEFT CORNER

Provider's name (as recorded in the Medicaid files)

UPPER RIGHT CORNER

Date on which the remittance advice was issued Remittance number

PROV ID: This field will contain the Medicaid Provider ID and the NPI

CENTER

Medicaid Provider ID/NPI/Date: This field will contain the Medicaid Provider ID and the NPI

Provider's name/Address

Provider's Name – Amount transferred to the provider's account. This amount must equal the Net Total Paid Amount under the Grand Total subsection plus the total sum of the Financial Transaction section.

Section One – Summout (No Payment)

A summout is produced when the provider has no positive total payment for the cycle and, therefore, there is no disbursement of moneys.

TO: JAMES STRONG, M.D.



DATE: 08/06/2007

REMITTANCE NO: 07080600006 PROV ID: 00112233/1123456789

NO PAYMENT WILL BE RECEIVED THIS CYCLE. SEE REMITTANCE FOR DETAILS.

JAMES STRONG, M.D. 100 BROADWAY ANYTOWN

NY 11111

Information on the Summout Page

UPPER LEFT CORNER

Provider Name (as recorded in Medicaid files)

UPPER RIGHT CORNER

Date on which the remittance advice was issued Remittance number PROV ID: This field will contain the Medicaid Provider ID and the NPI

CENTER

Notification that no payment was made for the cycle (no claims were approved)
Provider name and address

Section Two - Provider Notification

This section is used to communicate important messages to providers.



REMITTANCE STATEMENT

DATE 08/06/07 CYCLE 1563

01

PAGE

TO: JAMES STRONG, M.D. 100 BROADWAY ANYTOWN, NEW YORK 11111

ETIN: PROVIDER NOTIFICATION PROV ID: 00112233/1123456879 REMITTANCE NO: 07080600006

REMITTANCE ADVICE MESSAGE TEXT

*** ELECTRONIC FUNDS TRANSFER (EFT) FOR PROVIDER PAYMENTS IS NOW AVAILABLE ***

PROVIDERS WHO ENROLL IN EFT WILL HAVE THEIR MEDICAID PAYMENTS DIRECTLY DEPOSITED INTO THEIR CHECKING OR SAVINGS ACCOUNT.

THE EFT TRANSACTIONS WILL BE INITIATED ON WEDNESDAYS AND DUE TO NORMAL BANKING PROCEDURES, THE TRANSFERRED FUNDS MAY NOT BECOME AVAILABLE IN THE PROVIDER'S CHOSEN ACCOUNT FOR UP TO 48 HOURS AFTER TRANSFER. PLEASE CONTACT YOUR BANKING INSTITUTION REGARDING THE AVAILABILITY OF FUNDS.

PLEASE NOTE THAT EFT DOES NOT WAIVE THE TWO-WEEK LAG FOR MEDICAID DISBURSEMENTS.

TO ENROLL IN EFT, PROVIDERS MUST COMPLETE AN EFT ENROLLMENT FORM THAT CAN BE FOUND AT WWW.EMEDNY.ORG. CLICK ON PROVIDER ENROLLMENT FORMS WHICH CAN BE FOUND IN THE FEATURED LINKS SECTION. DETAILED INSTRUCTIONS WILL ALSO BE FOUND THERE.

AFTER SENDING THE EFT ENROLLMENT FORM TO CSC, PLEASE ALLOW A MINIMUM TIME OF SIX TO EIGHT WEEKS FOR PROCESSING. DURING THIS PERIOD OF TIME YOU SHOULD REVIEW YOUR BANK STATEMENTS AND LOOK FOR AN EFT TRANSACTION IN THE AMOUNT OF \$0.01 WHICH CSC WILL SUBMIT AS A TEST. YOUR FIRST REAL EFT TRANSACTION WILL TAKE PLACE APPROXIMATELY FOUR TO FIVE WEEKS LATER.

IF YOU HAVE ANY QUESTIONS ABOUT THE EFT PROCESS, PLEASE CALL THE EMEDNY CALL CENTER AT 1-800-343-9000.

NOTICE: THIS COMMUNICATION AND ANY ATTACHMENTS MAY CONTAIN INFORMATION THAT IS PRIVILEGED AND CONFIDENTIAL UNDER STATE AND FEDERAL LAW AND IS INTENDED ONLY FOR THE USE OF THE SPECIFIC INDIVIDUAL(S) TO WHOM IT IS ADDRESSED. THIS INFORMATION MAY ONLY BE USED OR DISCLOSED IN ACCORDANCE WITH LAW, AND YOU MAY BE SUBJECT TO PENALTIES UNDER LAW FOR IMPROPER USE OR FURTHER DISCLOSURE OF INFORMATION IN THIS COMMUNICATION AND ANY ATTACHMENTS. IF YOU HAVE RECEIVED THIS COMMUNICATION IN ERROR, PLEASE IMMEDIATELY NOTIFY NYHIPPADESK@CSC.COM OR CALL 1-800-541-2831. PROVIDERS WHO DO NOT HAVE ACCESS TO E-MAIL SHOULD CONTACT 1-800-343-9000.

Information on the Provider Notification Page

UPPER LEFT CORNER

Provider's name and address

UPPER RIGHT CORNER

Remittance page number
Date on which the remittance advice was issued
Cycle number

ETIN (not applicable)

Name of section: **PROVIDER NOTIFICATION**

PROV ID: This field will contain the Medicaid Provider ID and the NPI

Remittance number

CENTER

Message text

Section Three – Claim Detail

TO: JAMES STRONG, M.D. 100 BROADWAY ANYTOWN, NEW YORK 11111

This section provides a listing of all new claims that were processed during the specific cycle plus claims that were previously pended and denied during the specific cycle. This section may also contain pending claims from previous cycles that remain in a pend status.



MEDICAL ASSISTANCE (TITLE XIX) PROGRAM REMITTANCE STATEMENT

08/06/2007 1563

ETIN:

PRACTITIONER
PROV ID: 00112233/1123456789
REMITTANCE NO: 07080600006

LN. NO	OFFICE ACCOUNT NUMBER	CLIENT NAME	CLIENT ID NUMBER	TCN	DATE OF SERVICE	PROC. CODE	UNITS	CHARGED	PAID	STATUS	ERRORS
01	CP343444	DAVIS		07206-000000227-0-0	07/11/07	90829	1.000	52.80	0.00	DENY	00162 00244
•	CP443544	BROWN				90804	1.000	17.60	0.00	DENY	00102 00244
01				07206-000011334-0-0							
01	CP766578	MALONE		07206-000013556-0-0	07/19/07	91105	1.000	14.30	0.00	DENY	00162
01	CP999890	SMITH	ZZ2222T	07206-000032456-0-0	07/20/07	90945	1.000	77.50	0.00	DENY	00131

* = PREVIOUSLY PENDED CLAIM ** = NEW PEND

TOTAL AMOUNT ORIGINAL CLAIMS	DENIED	162.20	NUMBER OF CLAIMS	4
NET AMOUNT ADJUSTMENTS	DENIED	0.00	NUMBER OF CLAIMS	0
NET AMOUNT VOIDS	DENIED	0.00	NUMBER OF CLAIMS	0
NET AMOUNT VOIDS - ADJUSTS		0.00	NUMBER OF CLAIMS	0



MEDICAL ASSISTANCE (TITLE XIX) PROGRAM REMITTANCE STATEMENT

TO: JAMES STRONG, M.D. 100 BROADWAY ANYTOWN, NEW YORK 11111

PAGE DATE CYCLE 03 08/06/2007 1563

ETIN: PRACTITIONER PROV ID: 00112233/1123456789 REMITTANCE NO: 07080600006

LN. NO	OFFICE ACCOUNT NUMBER	CLIENT NAME	CLIENT ID NUMBER	TCN	DATE OF SERVICE	PROC. CODE	UNITS	CHARGED	PAID	STATUS	ERRORS
01	CP112346	DAVIS	UU44444R	07206-000033667-0-0	07/11/07	91105	1.000	14.30	14.30	PAID	
02	CP112345	DAVIS	UU44444R	07206-000033667-0-0	07/12/07	90846	1.000	14.30	14.30	PAID	
01	CP113433	CRUZ	LL11111B	07206-000045667-0-0	07/14/07	99221	1.000	52.80	52.80	PAID	
01	CP445677	JONES	YY33333S	07206-000056767-0-0	07/15/07	99111	1.000	66.00	66.00	PAID	
01	CP113487	WAGER	77007050	07206-000067767-0-0	06/05/07	99285	1.000	17.60	17.60-	ADJT	ORIGINAL CLAIM PAID 06/24/07
01	CP744495	PARKER	VZ45678P	07206-000088767-0-0	06/05/07	99281	1.000	14.30	14.00	ADJT	

* = PREVIOUSLY PENDED CLAIM ** = NEW PEND

TOTAL AMOUNT ORIGINAL CLAIMS	PAID	147.40	NUMBER OF CLAIMS	4
NET AMOUNT ADJUSTMENTS	PAID	3.60-	NUMBER OF CLAIMS	1
NET AMOUNT VOIDS	PAID	0.00	NUMBER OF CLAIMS	0
NET AMOUNT VOIDS – ADJUSTS		3.60-	NUMBER OF CLAIMS	1



MEDICAL ASSISTANCE (TITLE XIX) PROGRAM REMITTANCE STATEMENT

PAGE 04 DATE 08/06/2007 CYCLE 1563

ETIN: PRACTITIONER PROV ID: 00112233/1123456879 REMITTANCE NO: 07080600006

LN. NO	OFFICE ACCOUNT NUMBER	CLIENT NAME	CLIENT ID NUMBER	TCN	DATE OF SERVICE	PROC. CODE	UNITS	CHARGED	PAID	STATUS	ERRORS
01	CP8765432	CRUZ	LL11111B	07206-000033467-0-0	07/13/07	90828	1.000	69.30	0.00	**PEND	00162
02	CP4555557	CRUZ	LL11111B	07206-000033468-0-0	07/14/07	90814	1.000	71.04	0.00	**PEND	00162
01	CP8876543	TAYLOR	GG43210D	07206-000035665-0-0	07/14/07	91105	1.000	14.30	0.00	**PEND	00142
01	CP0009765	ESPOSITO	FF98765C	07206-000033660-0-0	07/12/07	91105	1.000	14.30	0.00	**PEND	00131

* = PREVIOUSLY PENDED CLAIM ** = NEW PEND

TOTAL AMOUNT ORIGINAL CLAIMS	PEND	168.94	NUMBER OF CLAIMS	4
NET AMOUNT ADJUSTMENTS	PEND	0.00	NUMBER OF CLAIMS	0
NET AMOUNT VOIDS	PEND	0.00	NUMBER OF CLAIMS	0
NET AMOUNT VOIDS – ADJUSTS		0.00	NUMBER OF CLAIMS	0
REMITTANCE TOTALS – PRACTITIONER				
VOIDS – ADJUSTS		3.60-	NUMBER OF CLAIMS	1
TOTAL PENDS		168.94	NUMBER OF CLAIMS	4
TOTAL PAID		147.40	NUMBER OF CLAIMS	4
TOTAL DENIED		162.20	NUMBER OF CLAIMS	4
NET TOTAL PAID		143.80	NUMBER OF CLAIMS	5
MEMBER ID: 00112233				
VOIDS – ADJUSTS		3.60-	NUMBER OF CLAIMS	1
TOTAL PENDS		168.94	NUMBER OF CLAIMS	4
TOTAL PAID		147.40	NUMBER OF CLAIMS	4
TOTAL DENIED		162.20	NUMBER OF CLAIMS	4
NET TOTAL PAID		143.80	NUMBER OF CLAIMS	5

TO: JAMES STRONG, M.D. 100 BROADWAY ANYTOWN, NEW YORK 11111

Physician 150002 Billing Guidelines



MEDICAL ASSISTANCE (TITLE XIX) PROGRAM TO: JAMES STRONG, M.D. 100 BROADWAY ANYTOWN, NEW YORK 11111 REMITTANCE STATEMENT

PAGE: DATE: CYCLE: 05 08/06/07

ETIN:
PRACTITIONER
GRAND TOTALS
PROV ID: 00112233/1123456789
REMITTANCE NO: 07080600006

REMITTANCE TOTALS - GRAND TOTALS

VOIDS – ADJUSTS	3.60-	NUMBER OF CLAIMS	1
TOTAL PENDS	168.94	NUMBER OF CLAIMS	4
TOTAL PAID	147.40	NUMBER OF CLAIMS	4
TOTAL DENY	162.20	NUMBER OF CLAIMS	4
NET TOTAL PAID	143.80	NUMBER OF CLAIMS	5

General Information on the Claim Detail Pages

UPPER LEFT CORNER

Provider's name and address

UPPER RIGHT CORNER

Remittance page number

Date on which the remittance advice was issued

Cycle number. The cycle number should be used when calling the eMedNY Call Center with questions about specific processed claims or payments.

ETIN (not applicable)

Provider Service Classification: **PRACTITIONER**

PROV ID: This field will contain the Medicaid Provider ID and the NPI

Remittance number

Explanation of the Claim Detail Columns

LN. NO. (LINE NUMBER)

This column indicates the line number of each claim as it appears on the claim form.

OFFICE ACCOUNT NUMBER

If a Patient/Office Account Number was entered in the claim form, that number (up to 20 characters) will appear under this column.

CLIENT NAME

This column indicates the last name of the patient. If an invalid Medicaid Client ID was entered in the claim form, the ID will be listed as it was submitted but no name will appear under this column.

CLIENT ID NUMBER

The client's Medicaid ID number appears under this column.

TCN

The TCN is a unique identifier assigned to each document (claim form) that is processed. If multiple claim lines are submitted on the same claim form, all the lines are assigned the same TCN.

DATE OF SERVICE

This column lists the service date as entered in the claim form.

PROCEDURE CODE

The five-digit procedure code that was entered in the claim form appears under this column.

<u>UNITS</u>

The total number of units of service for the specific claim appears under this column. The units are indicated with three (3) decimal positions. Since Physicians must only report whole units of service, the decimal positions will always be 000. For example: 3 units will be indicated as 3.000

CHARGED

This column lists either the amount the provider charged for the claim or the Medicare Approved amount if applicable.

PAID

If the claim is approved, the amount paid appears under this column. If the claim has a pend or deny status, the amount paid will be zero (0.00).

STATUS

This column indicates the status (DENY, PAID/ADJT/VOID, PEND) of the claim line.

Denied Claims

Claims for which payment is denied will be identified by the **DENY** status. A claim may be denied for the following general reasons:

- The service rendered is not covered by the New York State Medicaid Program.
- The claim is a duplicate of a prior paid claim.
- The required Prior Approval has not been obtained.
- Information entered in the claim form is invalid or logically inconsistent.

Approved Claims

Approved claims will be identified by the statuses **PAID**, **ADJT** (adjustment), or **VOID**.

Paid Claims

The status PAID refers to **original** claims that have been approved.

Adjustments

The status ADJT refers to a claim submitted in replacement of a paid claim with the purpose of changing one or more fields. An adjustment has two components: the credit transaction (previously paid claim) and the debit transaction (adjusted claim)

Voids

The status VOID refers to a claim submitted with the purpose of canceling a previously paid claim. A void lists the credit transaction (previously paid claim) only.

Pending Claims

Claims that require further review or recycling will be identified by the **PEND** status. The following are examples of circumstances that commonly cause claims to be pended:

- New York State Medical Review required.
- Procedure requires manual pricing.
- No match found in the Medicaid files for certain information submitted on the claim, for example: Patient ID, Prior Approval, Service Authorization. These claims are recycled for a period of time during which the Medicaid files may be updated to match the information on the claim.

After manual review is completed, a match is found in the Medicaid files or the recycling time expires, pended claims may be approved for payment or denied.

A new pend is signified by two asterisks (**). A previously pended claim is signified by one asterisk (*).

ERRORS

For claims with a DENY or PEND status, this column indicates the NYS Medicaid edit (error) numeric code(s) that caused the claim to deny or pend. Some edit codes may also be indicated for a PAID claim. These are "approved" edits, which identify certain "errors" found in the claim, which do not prevent the claim from being approved. Up to twenty-five (25) edit codes, including approved edits, may be listed for each claim. Edit code definitions will be listed on the last page(s) of the remittance advice.

Subtotals/Totals

Subtotals of dollar amounts and number of claims are provided as follows:

Subtotals by **claim status** appear at the end of the claim listing for each status. The subtotals are broken down by:

- Original claims
- Adjustments
- Voids
- Adjustments/voids combined

Physician 150002 Billing Guidelines

Subtotals by **provider type** are provided at the end of the claim detail listing. These subtotals are broken down by:

ibibitais are brokeri	down by.		

- Pends
- Paid
- Denied
- Net total paid (sum of approved adjustments/voids and paid original claims)

Totals by **member ID** are provided next to the subtotals for provider type. For individual practitioners these totals are exactly the same as the subtotals by provider type. For practitioner groups, this subtotal category refers to the specific member of the group who provided the services. These subtotals are broken down by:

Adjustments/voids (combined)

Adjustments/voids (combined)

- Pends
- Paid
- Deny
- Net total paid (sum of approved adjustments/voids and paid original claims)

Grand Totals for the entire provider remittance advice appear on a separate page following the page containing the **totals** by **provider type and member ID**. The grand total is broken down by:

- Adjustments/voids (combined)
- Pends
- Paid
- Deny
- Net total paid (entire remittance)

Section Four

This section has two subsections:

- Financial Transactions
- Accounts Receivable

Financial Transactions

The Financial Transactions subsection lists all the recoupments that were applied to the provider during the specific cycle. If there is no recoupment activity, this subsection is not produced.



TO: JAMES STRONG, M.D.
100 BROADWAY
ANYTOWN, NEW YORK 111111
MEDICAL ASSISTANCE (TITLE XIX) PROGRAM
REMITTANCE STATEMENT

PAGE 07 DATE 08/06/07 CYCLE 1563

ETIN: FINANCIAL TRANSACTIONS PROV ID: 00112233/1123456789 REMITTANCE NO: 07080600006

 FCN
 FINANCIAL REASON CODE
 FISCAL TRANS TYPE
 DATE
 AMOUNT

 200705060236547
 XXX
 RECOUPMENT REASON DESCRIPTION
 05
 09
 07
 \$\$.\$\$\$

NET FINANCIAL TRANSACTION AMOUNT

\$\$\$.\$\$

NUMBER OF FINANCIAL TRANSACTIONS XXX

Explanation of the Financial Transactions Columns

FCN (Financial Control Number)

This is a unique identifier assigned to each financial transaction.

FINANCIAL REASON CODE

This code is for DOH/CSC use only; it has no relevance to providers. It identifies the reason for the recoupment.

FISCAL TRANSACTION TYPE

This is the description of the Financial Reason Code. For example: Third Party Recovery.

DATE

The date on which the recoupment was applied. Since all the recoupments listed on this page pertain to the current cycle, all the recoupments will have the same date.

AMOUNT

The dollar amount corresponding to the particular fiscal transaction. This amount is deducted from the provider's total payment for the cycle.

Totals

The total dollar amount of the financial transactions (**Net Financial Transaction Amount**) and the total number of transactions (**Number of Financial Transactions**) appear below the last line of the transaction detail list.

The Net Financial Transaction Amount added to the Claim Detail-Grand Total must equal the Medicaid Check or EFT amounts.

Accounts Receivable

This subsection displays the original amount of each of the outstanding Financial Transactions and their current balance after the cycle recoupments were applied. If there are no outstanding negative balances, this section is not produced.

TO: JAMES STRONG, M.D.



PAGE DATE CYCLE 08 08/06/07 1563

ACCOUNTS RECEIVABLE PROV ID: 00112233/1123456789 REMITTANCE NO: 07080600006

REASON CODE DESCRIPTION

ORIG BAL \$XXX.XX-\$XXX.XX-

CURR BAL RECOUP %/AMT \$XXX.XX-999 \$XXX.XX-999

TOTAL AMOUNT DUE THE STATE \$XXX.XX

Explanation of the Accounts Receivable Columns

If a provider has negative balances of different types or negative balances created at different times, each negative balance will be listed in a different line.

REASON CODE DESCRIPTION

This is the description of the Financial Reason Code. For example: Third Party Recovery.

ORIGINAL BALANCE

The original amount (or starting balance) for any particular financial reason.

CURRENT BALANCE

The current amount owed to Medicaid (after the cycle recoupments, if any, were applied). This balance may be equal to or less than the original balance.

RECOUPMENT % AMOUNT

The deduction (recoupment) scheduled for each cycle.

Total Amount Due the State

This amount is the sum of all the **Current Balances** listed above.

Section Five - Edit Descriptions

The last section of the Remittance Advice features the description of each of the edit codes (including approved codes) failed by the claims listed in Section Three.



REMITTANCE STATEMENT

TO: JAMES STRONG, M.D. 100 BROADWAY ANYTOWN, NEW YORK 11111

PAGE DATE CYCLE MEDICAL ASSISTANCE (TITLE XIX) PROGRAM

ETIN:
PRACTITIONER
EDIT DESCRIPTIONS
PROV ID: 00112233/1123456789
REMITTANCE NO: 07080600006

08/06/07

THE FOLLOWING IS A DESCRIPTION OF THE EDIT REASON CODES THAT APPEAR ON THE CLAIMS FOR THIS REMITTANCE:

00131 PROVIDER NOT APPROVED FOR SERVICE

SERVICE CODE NOT EQUAL TO PA 00142

00162 RECIPIENT INELIGIBLE ON DATE OF SERVICE 00244 PA NOT ON OR REMOVED FROM FILE

Appendix A – Code Sets

Place of Service

Code	Description
03	School
04	Homeless shelter
05	Indian health service free-standing facility
06	Indian health service provider-based facility
07	Tribal 638 free-standing facility
08	Tribal 638 provider-based facility
11	Doctor's office
12	Home
13	Assisted living facility
14	Group home
15	Mobile unit
20	Urgent care facility
21	Inpatient hospital
22	Outpatient hospital
23	Emergency room-hospital
24	Ambulatory surgical center
24	Birthing center
25	Military treatment facility
31	Skilled nursing facility
32	Nursing facility
33	Custodial care facility
34	Hospice
41	Ambulance-land
42	Ambulance-air or water
49	Independent clinic
50	Federally qualified health center
51	Inpatient psychiatric facility
52	Psychiatric facility partial hospitalization
53	Community mental health center
54	Intermediate care facility/mentally retarded
55	Residential substance abuse treatment facility
56	Psychiatric residential treatment center
57	Non-residential substance abuse treatment facility
58	Mass immunization center
59	Comprehensive inpatient rehabilitation facility
60	Comprehensive outpatient rehabilitation facility
65	End stage renal disease treatment facility
71 72	State or local public health clinic
72	Rural health clinic
81	Independent laboratory
99	Other unlisted facility

SA (Service Authorization) Exception Code

Code	Description
1	Immediate/urgent care
2	Services rendered in retroactive period
3	Emergency care
4	Client has temporary Medicaid
5	Request from county for second opinion to determine if
	recipient can work
6	Request for override pending
7	Special handling

Note: Code 7 must be used when billing for a physician service with a specialty exempted from the Utilization Threshold Program. Exempt specialties are listed below:

Specialty Codes Exempted from Utilization Thresholds

Code	Description
020	Anesthesiology
150	Pediatrics
151	Pediatrics: Cardiology
152	Pediatrics: Hematology-Oncology
153	Pediatrics: Surgery
154	Pediatrics: Nephrology
155	Pediatrics: Neonatal-Perinatal Medicine
156	Pediatrics: Endocrinology
157	Pediatrics: Pulmonology
158	PPAC: Preferred Physicians and Children Program
159	Moms: Medicaid Obstetrical & Maternal Service Program
161	Pediatrics: Pediatric Critical Care
169	Moms: Health Supportive Services
186	T.B. Directly Observed Therapy/Physician
191	Child Psychology
192	Psychiatry
193	Child Neurology
195	Psychiatry and Neurology
196	Clozapine Case Manager
205	Therapeutic Radiology
247	Managed Care – Physician Enhanced Fee
249	HIV Primary Care Services
270	CHAP: Child Health Assurance Program

Sterilization/Abortion Codes

Code A	Description Induced Abortion – Danger to the woman's life
В	Induced Abortion – Physical health damage to the woman
С	Induced Abortion – Victim of rape or incest
D	Induced Abortion – Medically necessary
E	lem:lem:lem:lem:lem:lem:lem:lem:lem:lem:
F	Procedure performed for the purpose of sterilization

United States Standard Postal Abbreviations

State	Abbrev.	State	Abbrev.
Alabama	AL	Missouri	MO
Alaska	AK	Montana	MT
Arizona	AZ	Nebraska	NE
Arkansas	AR	Nevada	NV
California	CA	New Hampshire	NH
Colorado	CO	New Jersey	NJ
Connecticut	CT	New Mexico	NM
Delaware	DE	North Carolina	NC
District of Columbia	DC	North Dakota	ND
Florida	FL	Ohio	OH
Georgia	GA	Oklahoma	OK
Hawaii	HI	Oregon	OR
Idaho	ID	Pennsylvania	PA
Illinois	IL	Rhode Island	RI
Iowa	IA	South Carolina	SC
Indiana	IN	South Dakota	SD
Kansas	KS	Tennessee	TN
Kentucky	KY	Texas	TX
Louisiana	LA	Utah	UT
Maine	ME	Vermont	VT
Maryland	MD	Virginia	VA
Massachusetts	MA	Washington	WA
Michigan	MI	West Virginia	WV
Minnesota	MN	Wisconsin	WI

American Territories	Abbrev.
American Samoa	AS
Canal Zone	CZ
Guam	GU
Puerto Rico	PR
Trust Territories	TT
Virgin Islands	VI

Note: Required only when reporting out-of-state license numbers.

Appendix B – Sterilization Consent Form – DSS-3134

A Sterilization Consent Form, DSS-3134, must be completed for each sterilization procedure. **No other form can be used in place of the DSS-3134.** A supply of these forms, available in English and in Spanish [DSS-3134(S)], can be obtained from the New York State Department of Health's website by clicking on the link to the web page below:

Local Districts Social Service Forms

Claims for sterilization procedures must be submitted on paper forms, and a copy of the completed and signed **Sterilization Consent Form**, DSS-3134 [or DSS-3134(S)] must be attached to the claim.

When completing the DSS-3134, please follow the guidelines below:

- Be certain that the form is completed so it can be read easily. An illegible or altered form is unacceptable (will cause a paper claim to deny). Also, the persons completing the form should check to see that all five copies are legible.
- Each required field or blank must be completed in order to ensure payment.
- If a woman is not currently Medicaid eligible at the time she signs the DSS-3134
 [or 3134(S)] form but becomes eligible prior to the procedure and if she is 21
 years of age when the form was signed, the 30 day waiting period starts from the
 date the DSS form was signed regardless of the date the woman becomes
 Medicaid eligible.

A sample Sterilization Consent Form and step-by-step instructions follow on the next pages.

Physician 150002 Billing Guidelines: Appendix B

DSS-3134 (Rev.5/82)	PATIENT NAME			CHART NO.	RECIPIENT I	D NO.		
STERILIZATION CONSENT FORM	HOSPITAL/CLINIC	1.						
NOTICE: YOUR DECISION AT WITHHOLDING OF	T ANY TIME NOT TO BE STERI ANY BENEFITS PROVIDED BY							
■ CONSENT TO	STERILIZATION ■		•	STATEMENT OF P	ERSON OBTAINII	NG CONS	SENT	
	ceived information about sterilis	zation	Bef	ore	13.		sigr	ned the
from 2. (doctor or clinic)	When I first asked for		consent f	<i>n</i> a form, I explained to	ame of individual to him/her the n	ature of	the st	terilizatio
	hat the decision to be steriliz			14.				
	told that I could decide not e sterilized, my decision will n			and irreversible pro ssociated with it.	cedure and the	aiscomt	orts, r	isks ar
	treatment. I will not lose any he			counseled the indi-				
	ng Federal funds, such as A.F.D or for which I may become eligible			of birth control are at sterilization is diffe				/. I e
	HE STERILIZATION MUST BE			formed the individual				
	IOT REVERSIBLE . I HAVE DEC COME PREGNANT, BEAR CHILI			n at any time and tha fits provided by Feder		se any n	eaith se	ervices
OR FATHER CHILDREN.	manager matheda of high contra	d that		the best of my knowle st 21 years old an				
	mporary methods of birth contro ovided to me which will allow r			and voluntarily				
bear or father a child in the natives and chosen to be sterilize	future. I have rejected these	alter-	appears cedure.	to understand the	nature and co	nsequenc	e of	the pro
	e sterilized by an operation know	wn as		15				
	The discomforts, risks and be have been explained to me. A		Signature	of person obtaining of 16.			Date	
questions have been answered to	o my satisfaction.	-	-		Facility			
	eration will not be done until at . I understand that I can chance			<u>16.</u>	Address			
mind at any time and that n	ny decision at any time not	to be		■ DUVQI	CIAN'S STATEME	NIT ■		
sterilized will not result in the medical services provided by fed-	ne withholding of any benefits erally funded programs.	or	Sho	ortly before I per			onerati	on und
I am at least 21 years of	age and was born on 4.	<u>.</u>	17.		on	18.	•	
	Month Day			individual to be sterili				rilization neration
I,5. of my own free will to be sterilized	, hereby co	nsent		n operation	19.			
or my own free will to be sterilized	(doctor)		it is inte	specify ended to be a fir			edure	and th
			discomfor	ts, risks and benefits	associated with it.			
by a method called 180 days from the date of my sign		xpires		counseled the indi- of birth control are				
	ease of this form and other m	edical	plained th	at sterilization is diffe	erent because it is	permanen	nt.	
records about the operation to:				formed the individual at any time and tha				
Welfare or	epartment of Health, Education		benefits p	rovided by Federal fu	unds.			
Employees of programs of but only for determining if Federa	or projects funded by the Depar	tment		the best of my knowle st 21 years old an				
I have received a copy of the	is form.		knowingly	and voluntarily red	quested to be st	erilized a	nd app	
8.	Date:9. Month Day Year			nd the nature and con	•	-		
Signature	Month Day Year			structions for use of a below except in the				
10. You are requested to supp	ly the following information, but	t it is	abdomina	I surgery where the	sterilization is per	formed le	ss than	n 30 day
not required: Race and ethnicity designation (p.	lagge shook)			ne date of t form. In those ca	the individual's			on th
nace and enfinicity designation (p.	lease crieck)		be used.	Cross out the paragr	aph which is not u	sed.)	-	
□ ₁ American Indian or	□₃ Blank (not of Hispanic origin)		At least thirty days signature on th				
Alaska Native □₂ Asian or Pacific Islander	□ ₄ Hispanic □ ₅ White (not of Hispanic origin	1)	sterilizatio	on was performed.				
_	R'S STATEMENT ■	•		This sterilization was after the date				
	assist the individual to be sterilize	ad.		form because of		cumstand	es (ch	heck a
I have translated the inform	ation and advice presented ora			ox and fill in informati mature delivery 20.	on requestea):			
the individual to be sterilized by the large also read him/her the	he person obtaining this consent. e consent form in 11. land	quage		dual's expected date	of delivery:	21		
and explained its contents to him	/her. To the best of my knowledg			ergency abdominal s circumstances):		23. 23.(Co	on't)	
belief he/she understood this exp	lanation.		(describe	circumstances)	24.	23.(0)	<i>)</i> ()	
12. Interpreter	Date			Phys.	ician Date	25.		
·	OMPLETED FOR STERILIZATION	ONG DEDE			-atc	20.		
WITNESS CERTIFICATION	OWIFLE TED FOR STERILIZATION	ONS FERF	OKWED IN NEW 1	OKK CITT				
· · · · · · · · · · · · · · · · · · ·			ent while the couns					
explained the consent form to_	and saw th (patient's name)	e patient si	gn the consent form	n in his/her own hand	awriting.			
SIGNATURE OF WITNESS	(patient e name)	TIT	ΓLE		DA	TE		
X 29.			30.			31.		
•	d by the patient on admission for	Sterilization						
I certify that I have carefully cor	nsidered all the information, advic	e and expla	anations given to m			nsent form	٦.	
SIGNATURE OF PATIENT	o be sterilized by the procedure r	DATE		rm, and I nereby affir JRE OF WITNESS	m mai uecision.	DATE		\dashv
X 32.		33.	X	34.			35.	
•	ecord File 2 - Hospital Claim 3 -				tient			

Field-by-Field Instructions for Completing the Sterilization Consent Form – DSS-3134 and 3134(S)

Patient Identification

Field 1

Enter the patient's name, Medicaid ID number, and chart number; name of hospital or clinic is optional.

Consent To Sterilization

Field 2

Enter the name of the individual or clinic obtaining consent. If the sterilization is to be performed in New York City, the physician who performs the sterilization (24) cannot obtain the consent.

Field 3

Enter the name of sterilization procedure to be performed.

Field 4

Enter the patient's date of birth. Check to see that the patient is at least 21 years old. If the patient is not 21 on the date consent is given (9), Medicaid will not pay for the sterilization.

Field 5

Enter the patient's name.

Field 6

Enter the name of doctor who will probably perform the sterilization. It is understood that this might not be the doctor who eventually performs the sterilization (24).

Field 7

Enter the name of sterilization procedure.

Field 8

The patient must sign the form.

Field 9

Enter the date of patient's signature. This is the date on which the consent was obtained. The sterilization procedure must be performed no less than 30 days nor more than 180 days from this date, except in instances of premature delivery (20, 21), or emergency abdominal surgery (22, 23) when at least 72 hours (three days) must have elapsed.

Completion of the race and ethnicity designation is optional.

Interpreter's Statement

Field 11

If the person to be sterilized does not understand the language of the consent form, the services of an interpreter will be required. Enter the language employed.

Field 12

The interpreter must sign and date the form.

Statement of Person Obtaining Consent

Field 13

Enter the patient's name.

Field 14

Enter the name of the sterilization operation.

Field 15

The person who obtained consent from the patient must sign and date the form. If the sterilization is to be performed in New York City, this person cannot be the operating physician (24).

Field 16

Enter the name and address of the facility with which the person who obtained the consent is associated. This may be a clinic, hospital, Midwife's, or physician's office.

Physician's Statement

The physician should complete and date this form after the sterilization procedure is performed.

Field 17

Enter the patient's name.

Field 18

Enter the date the sterilization procedure was performed.

Enter the name of the sterilization procedure.

Instructions for Use of Alternative Final Paragraphs

If the sterilization was performed at least 30 days from the date of consent (9), then cross out the second paragraph and sign (24) and date (25) the consent form.

If less than 30 days but more than 72 hours has elapsed from the date of consent as a consequence of either premature delivery or emergency abdominal surgery, proceed as follows:

Field 20

If the sterilization was scheduled to be performed in conjunction with delivery but the delivery was premature, occurring within the 30-day waiting period, check box one and (21) enter the expected date of delivery.

Field 21

If the patient was scheduled to be sterilized but within the 30-day waiting period required emergency abdominal surgery and the sterilization was performed at that time, then check box two and (23) describe the circumstances.

Field 24

The physician who performed the sterilization must sign and date the form.

Field 25

The date of the physician's signature should indicate that the physician's statement was signed after the procedure was performed, that is, on the day of or a day subsequent to the sterilization.

For Sterilizations Performed In New York City

New York City local law requires the presence of a witness chosen by the patient when the patient consents to sterilization. In addition, upon admission for sterilization, in New York City, the patient is required to review his/her decision to be sterilized and to reaffirm that decision in writing.

Witness Certification

Field 26

Enter the name of the witness to the consent to sterilization.

Field 27

Enter the date the witness observed the consent to sterilization. This date will be the same date of consent to sterilization (9).

Enter the patient's name.

Field 29

The witness must sign the form.

Field 30

Enter the title, if any, of the witness.

Field 31

Enter the date of witness's signature.

Reaffirmation

Field 32

The patient must sign the form.

Field 33

Enter the date of the patient's signature. This date should be shortly prior to or same as date of sterilization in field 18.

Field 34

The witness must sign the form for reaffirmation. This witness need not be the same person whose signature appears in field 29.

Field 35

Enter the date of witness's signature.

Appendix C – Acknowledgment of Receipt of Hysterectomy Information Form – DSS-3113

An Acknowledgment of Receipt of Hysterectomy Information Form, DSS-3113, must be completed for each hysterectomy procedure. **No other form can be used in place of the DSS-3113.** A supply of these forms, available in English and in Spanish, can be obtained from the New York State Department of Health's website by clicking on the link to the web page below:

Local Districts Social Service Forms

Claims for hysterectomy procedures must be submitted on paper forms, and a copy of the completed and signed DSS-3113 must be attached to the claim.

When completing the DSS-3113, please follow the guidelines below:

- Be certain that the form is completed so it can be read easily. An illegible or altered form is unacceptable (will cause a paper claim to deny).
- Each required field or blank must be completed in order to ensure payment.

A sample Hysterectomy Consent Form and step-by-step instructions follow on the next pages.

DSS-3113 (Rev. 4/84) ACKNOWLEDGEMENT OF RECEIPT OF HYSTERECTOMY INFORMATION (NYS MEDICAID PROGRAM) 1. RECIPIENT ID NO. 2. SURGEON'S NAME EITHER PART I OR PART II MUST BE COMPLETED Part I: RECIPIENT'S ACKNOWLEDGEMENT STATEMENT AND SURGEON'S CERTIFICATION RECIPIENT'S ACKNOWLEDGEMENT STATEMENT It has been explained to me, 3. , that the hysterectomy to be performed on me will (RECIPIENT NAME) make it impossible for me to become pregnant or bear children. I understand that a hysterectomy is a permanent operation. The reason for performing the hysterectomy and the discomforts, risks and benefits associated with the hysterectomy have been explained to me, and all my questions have been answered to my satisfaction prior to the surgery. 4. RECIPIENT OR REPRESENTATIVE 5. DATE 6. INTERPRETER'S SIGNATURE (If required) 7. DATE SIGNATURE X SURGEON'S CERTIFICATION The hysterectomy to be performed for the above mentioned recipient is solely for medical indications. The hysterectomy is not primarily or secondarily for family planning reasons, that is, for rendering the recipient permanently incapable of reproducing. 8. SURGEON'S SIGNATURE 9. DATE X Part II: WAIVER OF ACKNOWLEDGEMENT AND SURGEON'S CERTIFICATION The hysterectomy performed on _10. was solely for medical reasons. The (RECIPIENT NAME) hysterectomy was not primarily or secondarily for family planning reasons, that is, for rendering the recipient permanently incapable of reproducing. I did not obtain Acknowledgement of Receipt of Hysterectomy information from her and have her complete Part I of this form because (please check the appropriate statement and describe the circumstances where indicated): She was sterile prior to the hysterectomy. 11 (briefly describe the cause of sterility) The hysterectomy was performed in a life threatening emergency in which prior acknowledgement was 12 not possible. (briefly describe the nature of the emergency) She was not a Medicaid recipient at the time the hysterectomy was performed but I did inform her prior 13 to surgery that the procedure would make her permanently incapable of reproducing. 14. SURGEON'S SIGNATURE 15. DATE

DISTRIBUTION: File patient's medical record; hospital submit with claim for payment; surgeon and anesthesiologist submit with claims for payment; patient

X

Field-by-Field Instructions for Completing Acknowledgement Receipt of Hysterectomy Information Form – DSS-3113

Either Part I or Part II must be completed, depending on the circumstances of the operation. In all cases, Fields 1 and 2 must be completed.

Field 1

Enter the recipient's Medicaid ID number.

Field 2

Enter the surgeon's name.

Part I: Recipient's Acknowledgement Statement and Surgeon's Certification

This part must be signed and dated by the recipient or her representative unless one of the following situations exists:

- The recipient was sterile prior to performance of the hysterectomy;
- The hysterectomy was performed in a life-threatening emergency in which prior acknowledgment was not possible; or
- The patient was not a Medicaid recipient on the day the hysterectomy was performed.

Field 3

Enter the recipient's name.

Field 4

The recipient or her representative must sign the form.

Field 5

Enter the date of signature.

Field 6

If applicable, the interpreter must sign the form.

Field 7

If applicable, enter the date of interpreter's signature.

Field 8

The surgeon who performed or will perform the hysterectomy must sign the form to certify that the procedure was for medical necessity and not primarily for family planning purposes.

Enter the date of the surgeon's signature.

Part II: Waiver of Acknowledgment

The surgeon who performs the hysterectomy must complete this Part of the claim form if Part I, the recipient's Acknowledgment Statement, has not been completed for one of the reasons noted above. This part need not be completed before the hysterectomy is performed.

Field 10

Enter the recipient's name.

Field 11

If the recipient's acknowledgment was **not** obtained because she was sterile prior to performance of the hysterectomy, check this box and briefly describe the cause of sterility, e.g., postmenopausal. This waiver may apply to cases in which the woman was not a Medicaid recipient at the time the hysterectomy was performed.

Field 12

If the recipient's Acknowledgment was **not** obtained because the hysterectomy was performed in a life-threatening emergency in which prior acknowledgment was not possible, check this box and briefly describe the nature of the emergency. This waiver may apply to cases in which the woman was not a Medicaid recipient at the time the hysterectomy was performed.

Field 13

If the patient's Acknowledgment was **not** obtained because she was not a Medicaid recipient at the time a hysterectomy was performed, but the performing surgeon did inform her before the procedure that the hysterectomy would make her permanently incapable of reproducing, check this box.

Field 14

The surgeon who performed the hysterectomy must sign the form to certify that the procedure was for medical necessity and not primarily or secondarily for family planning purposes and that one of the conditions indicated in Fields 11, 12, and 13 existed.

Field 15

Enter the date of the surgeon's signature.